Master of Public Health Field Experience Report

COMMUNITY NEEDS ASSESSMENTS IN COLLABORATION WITH PUBLIC HEALTH

by

EMILY BONILLA MPH Candidate

Submitted in partial fulfillment of the requirements for the degree

MASTER OF PUBLIC HEALTH

Graduate Committee:

Dr. Sandra Procter
Dr. Richard Rosenkranz
Dr. Paula Peters

Field Experience Site:

K-State Research and Extension – Riley County May 2015 – November 2016

Field Experience Preceptor:

Virginia Barnard, MPH

KANSAS STATE UNIVERSITY Manhattan, Kansas

2016

Summary

This report will detail a field experience completed at the Riley County - K-State Research and Extension office under the supervision of Family and Consumer Sciences Agent Virginia Barnard, MPH. The scope of work includes time spent as the City of Manhattan Wellness Intern and as the Riley County K-State Research and Extension Nutrition Assistant. As a Wellness Intern, the focus was on worksite wellness, environment and policy, and access to healthy foods through vending. As a Nutrition Assistant, the focus was on community nutrition education targeting low socioeconomic status populations and under-served audiences.

Subject Keywords: Riley County Extension, City of Manhattan, Public Health Nutrition, EFNEP, Community Needs Assessment, Worksite Wellness

Table of Contents

Chapter 1 - Field Experience Scope of Work	
Chapter 2 - Learning Objectives	
Activities Performed	
Chapter 3 - Culminating Experience	
Details of Culminating Experience	
Accountability for Core and Emphasis Area Competencies	
Appendix	16
Figure 1: City of Manhattan vending machine taste testing flyer	16
Figure 2: City of Manhattan vending machine taste testing survey	17
Figure 3: Vending Machine taste testing results chart	18
Figure 4: City of Manhattan Health/Wellness Survey Questions	20
Figure 5: Email sent to City of Manhattan employees summarizing the	
Health/Wellness Survey results and notifying them of future action plans	28
Figure 6: City of Manhattan Wellness Committee Presentation Outline	29
Figure 7: Flint Hills Food and Farm Council initial meeting flyer	32
Figure 8: Flint Hills Food and Farm Council meeting table tent	33
Figure 9: Social Security Seminar poster for City of Manhattan employees	34
Figure 10: City of Manhattan CoreSource Satisfaction Survey	35
Figure 11: Hydration flyer for Parks and Recreation summer camps	36
Figure 12: Fun Facts flyer for Parks and Recreation summer camps	37
Figure 13: July 2015 issue of the City of Manhattan Live Well – Work Well	38
Figure 14: August 2015 issue of the City of Manhattan Live Well - Work Well	40
Figure 15: September 2015 issue of the City of Manhattan Live Well - Work Well	/42
Figure 16: November 2015 issue of the City of Manhattan Live Well - Work Well	44
Figure 17: Riley County Senior Services Center Yogurt and Kefir PowerPoint	46
Figure 18: Riley County Senior Services Center Apples and Squash PowerPoint	48
Figure 19: Riley County Senior Services Center Health and Wellness PowerPoin	t51
Figure 20: Thrifty Chef Flyer	55

References 56

Chapter 1 - Field Experience Scope of Work

My field experience was hosted by the Riley County office of K-State Research and Extension in Manhattan, Kansas from May of 2015 to November of 2016. K-State Research and Extension, short for Kansas State University Agricultural Experiment Station and Cooperative Extension Service, is made up of a statewide network of educators that share unbiased, research-based information and expertise on issues local to Kansas. For over a century, K-State Research and Extension employees have been improving the quality of life and standard of living for Kansans by connecting the university to every county in the state. This is done by spreading knowledge and providing experiences to those of all ages on the topics of agriculture, horticulture, community, family, food, health, and 4-H (K-State Research and Extension, 2016). Riley County Family and Consumer Sciences Agent Ginny Barnard was my mentor throughout my field experience. She received her Master of Public Health degree from K-State, and specializes in the areas of food and nutrition, food safety, health and safety, and indoor environments.

The scope of work for my field experience was based off of the community needs assessment done for Riley County in 2014. Riley County includes the cities of Manhattan, Ogden, Riley, Leonardville, and Randolph, which made up a total population of 75,394 people at the time the assessment was completed (Gregory et. al, 2015). A community needs assessment is done to better understand the needs of individuals, groups, and the community as a whole. The ultimate goal of a community needs assessment, as well as public health, is to improve the quality of life in a community. Each community is unique and an assessment helps to examine the current assets and shortcomings. It allows information to be collected directly from community members to distinguish what needs can take priority over others (Work Group for Community Health and Development, 2016). Listening to the needs of community members gives them a

voice and helps community leaders understand both large and small needs. This helps build community cohesiveness.

Eleven main areas of interest were covered in the Riley County needs assessment. These topics included quality of life, physical health, mental health, social issues, children and youth, education, aging, housing, transportation, infrastructure, and economics and personal finance. A total of 1,126 surveys were completed by Internet, mail, phone, and administration at public meetings (Gregory et. al, 2016).

After analyzing the results of the surveys, seven overarching themes were recognized. The first theme was "high quality of life". People in Riley County believe that they have a high quality of life. The second theme was "lack of accessible and affordable child care". Funding for childcare has decreased and 40% of those who completed the survey commented that they believe childcare is not affordable. The third theme was "invisible population with significant needs". This invisible population is made up of non-English speaking individuals, those with a physical disability or mental illness, those with low incomes, or anyone else who has a sense of being forgotten or pushed aside. This population has significant issues with many of the 11 main topic areas that were in question. The fourth theme was "spirit on community and collaboration". It was mentioned that the Riley County Council of Social Service Agencies, Kansas State University, and other organizations and businesses are trying to foster a sense of community and collaboration. The fifth theme was "growth". Riley County is experiencing growth in the community due to K-State expanding and the National Bio and Agro-Defense Facility being built. With this increase in growth, people are worried about an increasing separation between those at the bottom and the top of the socioeconomic hierarchy. The sixth theme was "lack of affordable housing". This is particularly an issue for students, those with low incomes, and some middle class. It can be an issue for people who rent and people who purchase a home. The seventh and final theme found from the Riley County community needs assessment was "lack of accessible and affordable mental health services". This was the top concern related to mental health, and it was especially prevalent for the "invisible" population (Gregory et. al, 2016).

One of the most important things I learned from the MPH program, as well as my field experience, is that it is necessary to use a research-based curriculum while conducting public health work. This helps provide the most accurate and appropriate information to the target audience (Yarber et. al, 2015). It is also important to employ multiple approaches toward change because a multi-pronged intervention has been shown to be more effective than implementing any one approach (Amato et. al, 2016).

To improve the health of the public, we work towards systems changes. Systems changes include "efforts that strive to shift the underlying infrastructure within a community or targeted context to support a desired outcome, including shifting existing policies and practices, resource allocations, relational structures, community norms and values, and skills and attitudes" (Peirson et. al, 2011). Three of the most common models I applied during my field experience to promote systems change were the Community Change Model, Social Ecological Model, and the Policy, Systems, Environment (PSE) approach.

The community change framework is important when improving the necessary themes identified in the community needs assessment. As shown in Figure 1.1, this model involves community mobilization, community education, educating government policymakers, and advocacy with organizational decision makers (Kansas Health Foundation). The Social Ecological Model helps us understand the factors that influence the health and wellness of individuals, groups, and whole populations at varying levels. As shown in Figure 1.2, this model looks at the broadening layers of influence over behavior from the micro level (the individual) to the macro level (structures and systems) (CDC, 2013). The PSE approach looks into the systems that create the structures of the environment. An effective approach toward behavior change should reach the target population and uncover strategies for impact that are sustainable through policies (The Food Trust, 2012).

The first part of my field experience was completed as the Wellness Intern at the City of Manhattan. As a part of the Human Resources department I worked closely with Ginny Barnard and Cathy Harmes, Director of Human Resources, to improve worksite wellness for City of Manhattan employees. My scope of work in this position included

worksite wellness, environment and policy, and access to healthy foods through vending.

The second part of my field experience was completed as a Nutrition Assistant at the Riley County Research and Extension office. In this position I worked under the direction of Ginny Barnard to provide community nutrition education that targeted low socioeconomic status populations and under-served audiences.

Community Change Model

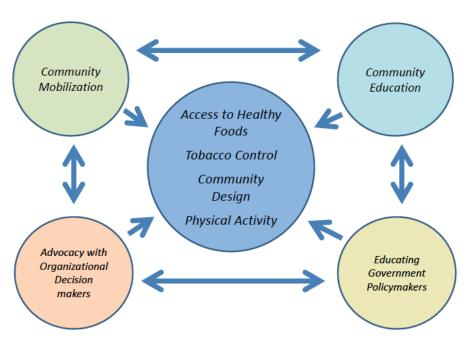
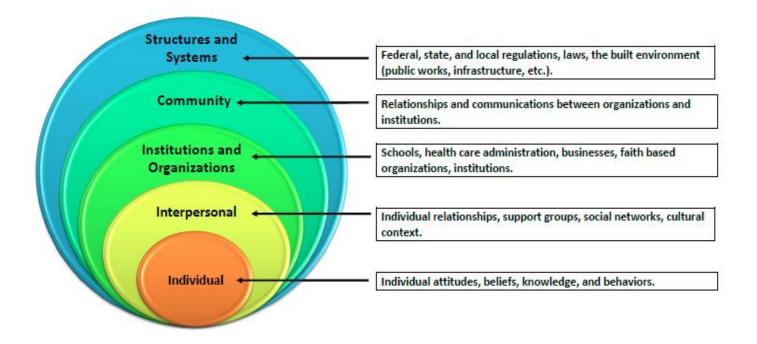


Figure 1.1 Community Change Model



Chapter 2 - Learning Objectives

As the Wellness Intern with the City of Manhattan, my learning objectives included working with organizational decision makers and building a common purpose of worksite wellness. As a Nutrition Assistant with the Riley County Extension office, my learning objectives included 1) understanding how to organize and implement nutrition programs to under-served audiences, 2) identifying recruitment methods and ways to reach target populations, 3) recognizing and implementing methods to keep participants motivated and engaged in programs, 4) evaluating program success and future implementation using pre- and post-assessments, and 5) gaining an understanding of community-based health programs.

Activities Performed

With the City of Manhattan, my main activities comprised of conducting vending machine snack taste testings and attending wellness committee meetings. This work, as well as other work I did, required me to spend a majority of my time communicating with

organizational decision makers. These decision makers included the owner of Five Star Vending, the City of Manhattan Human Resources Director, the Deputy City Manager, the Assistant City Manager, the Manhattan City Mayor, and the President of Ridge Consulting Group who managed the City of Manhattan's employee health insurance. There were also some smaller tasks that I worked on during my time at the City of Manhattan. At the beginning of my internship I created and distributed a survey asking city employees about some different aspects of their health and their thoughts on wellness in order to get a feel for the population I was working with (Appendix Figure 4). I also wrote and distributed several monthly newsletters called "Live Well – Work Well" to all city employees (Appendix Figures 13 – 16). They included relevant health news affecting the city, any wellness activities going on in Manhattan and the surrounding area, and an informational piece about how to maintain good health, as well as one recipe and one physical activity-related workout in each newsletter.

In addition to these tasks, I assisted the Parks and Recreation Community Relations Director and two other interns with Park and Recreation Month activities in July of 2015, and I created flyers for their events (Appendix Figures 11 – 12). Additionally, I attended Flint Hills Wellness Coalition meetings led by the Riley County Health Department Community Outreach and Accreditation Coordinator and my field experience mentor Ginny Barnard. These meetings focused on the different aspects of the Riley County Community Needs Assessment done in 2014 and how to improve life for those living in the Flint Hills region. I attended these meetings as a representative from the City of Manhattan and as a facilitator for the Flint Hills area Food and Farm Council.

At the Riley County Extension office, all but one of my learning objectives matched up with my performed activities. I learned how to organize and implement nutrition programs to under-served audiences, identify recruitment methods and ways to reach target populations, recognize and implement methods to keep participants motivated and engaged in programs, and gain an understanding of community-based health programs. The only learning objective I did not get to experience was evaluating program success and future implementation using pre- and post-assessments.

During my time as a Nutrition Assistant I taught nutrition lessons to 4th graders at Lee Elementary School as a part of the Junior Master Gardner curriculum (K-State Research and Extension, 2015). I also taught pre-written Book-In-A-Bag lessons (Walsten & Procter, 2016) to Kindergarteners and 1st graders at three different elementary schools in Manhattan. Additionally, I led nutrition lesson series' for a 4th grade class and for the Riley County Senior Services Center, where I developed my own lesson outlines by finding resources to promote nutrition knowledge for these age groups. Another program I helped Ginny Barnard with was a new series called Dining With Diabetes (Price, Dias & Ames, 2016). I was also able to attend a variety of health and wellness conferences at different locations around the state.

One of my biggest projects during my time at the Riley County Extension office is something that I will not be there to see completed, but it promises to be a great program once it gets scheduled. I worked to promote "Thrifty Chef" parties among WIC clients that will use the updated "EFNEP Families Eat Smart, Move More" curriculum from North Carolina State University Extension (Eat Smart, Move More NC Leadership Team, 2016).

Chapter 3 - Culminating Experience

During my field experience, I was able to incorporate many of the MPH and Public Health Nutrition competencies into my work. Each class throughout my course of study played a role in developing my public health and nutrition knowledge, and they allowed me to partake in many experiences during the two-year program. I am very confident in my ability to go out into the field of Public Health Nutrition and put my knowledge into practice. In this chapter I will discuss my field experience work in more detail and outline my accountability of the core and emphasis area competencies. For my culminating experience, I chose to do six credit hours of field experience work with a written report, oral presentation, and oral defense.

Details of Culminating Experience

When I first started my internship at the City of Manhattan, there was a wellness committee made of up about 15 to 20 city employees, but they were not meeting on a regular basis. I devoted a lot of time to reading and learning about wellness committees. how to run wellness committees, and the positive impact wellness committees can have on a company. After convening for several meetings and emailing with different organizational leaders about the existing wellness committee and when it would be meeting again, a wellness meeting was finally held several months later. At this meeting, it was brought up that it would be beneficial to start holding monthly committee meetings in order to set goals and better help the employees with their health. After a couple of monthly meetings, the group decided that there should be a sub-committee made up of about five core people who would be the driving factor behind the larger committee. As my time at the City came to an end, the sub-committee had just formed and met for one meeting, so I am unsure what kind of goals they ended up working towards. However, I believe I made a difference in helping them shape their wellness committee by encouraging them to actually meet and form a strong sub-committee of those passionate about improving the health of the employees.

In order to conduct the taste testings with the City of Manhattan employees, I looked at files that were created by a previous Wellness Intern who conducted some initial taste testings a couple years prior. Through his work, he researched different healthy vending machine snacks and got the samples to do taste testings. He also created a survey for those completing the taste testings so it could be determined what healthy snacks would be most popular and most likely to be purchased before putting them into the vending machines. By the end of his internship, the City Hall building vending machines held a little over 50% healthier snacks and a little under 50% of the traditional vending food snacks, such as candy. The goal of my taste testings was to update the healthy snacks in the machine with some new, pre-approved foods, and get all of the City owned vending machines around town to be filled with at least 50% healthy snacks. In order to do this, I worked closely with Terry Francis, owner of Five Star Vending, who was contracted to fill the vending machines for the City of

Manhattan. He provided me with several different types of samples to use for the taste testings, and then they were narrowed down based on the results we found (Appendix Figure 3). I used the survey made by the previous intern (Appendix Figure 2) to determine what snacks would be most popular and profitable in the machines. Mr. Francis and Cathy Harmes, Human Resources Director for the City, were the ones to make the final call as to what would end up in the vending machines.

While taste testings and the Wellness Committee were my main focus, there were some additional tasks that I worked on during my time at the City of Manhattan. At the beginning of my internship I created and distributed a survey asking City employees about some different aspects of their health and their thoughts on wellness in order to get a feel for the population I was working with (Appendix Figure 4). With this information I was able to come up with a variety of activities to promote wellness within the organization, but due to some conflicting beliefs between organizational decision makers I was not permitted to follow through with the activities. Instead, I distributed several monthly newsletters called "Live Well – Work Well" to all City employees (Appendix Figures 13 - 16). They included relevant health news at the City, any wellness activities going on around Manhattan, and an informational piece about how to maintain good health, as well as one recipe and one physical activity workout in each newsletter. I also assisted the Parks and Recreation Community Relations Director and two other interns with Park and Recreation Month activities, and I created some flyers for their events (Appendix Figures 11 – 12). Additionally, I attended Flint Hills Wellness Coalition meetings led by the Riley County Health Department Community Outreach and Accreditation Coordinator and my field experience mentor Ginny Barnard. These meetings focused on the different aspects of the Riley County Community Needs Assessment done in 2014 and how to improve life for those living in the Flint Hills region. I attended these meetings as a representative from the City of Manhattan and as a facilitator for the Flint Hills area Food and Farm Council. The work done in these meetings, as well as the wide range of topics discussed, set the tone for me to understand what powerful impacts public health can have on a community.

During my time at the Extension office I taught nutrition lessons to 4th graders at Lee Elementary School as a part of the Junior Master Gardner curriculum (K-State Research and Extension, 2015). This required me to deliver a series of pre-written nutrition lessons and demonstrate a healthy snack recipe to the classes during several weeks of the program. Since Junior Master Gardner teaches about how to plant and care for a garden, as well as the importance of nutrition, I was able to learn a lot about community and personal gardens. This information is something I can use to enhance my career in the future since it is not something that was taught much about during my MPH classes. I also taught pre-written Book-In-A-Bag lessons (Walsten & Procter, 2016) to Kindergarteners and 1st graders at a three different elementary schools in Manhattan. It was exciting to see these young children trying a new food or recipe for the first time and actually end up liking it when they were unsure of trying it at first. Additionally, I led a series of nutrition lessons for a 4th grade class where I developed my own lesson outlines by finding resources to promote nutrition knowledge for this age group. This series allowed me to try some new activities in order to test whether they are successful, whether they would be better for a different age group, or whether they did not work at all. Many of the activities I used were successful for this specific class. I incorporated group-work in order to accommodate with a talkative and rambunctious class.

Another program I helped with was Dining With Diabetes (Price, Dias & Ames, 2016). For this series of four classes, I helped my mentor Ginny Barnard prepare and cook a meal for the participants, as well as help lead the pre-written lessons. I also found additional handouts to give to class members to help reinforce the lesson or give them additional knowledge about the topic. It was interesting to learn about all of the different stages each class member was in when it came to addressing and handling their diabetes. It really brought to light the confusion that goes along with trying to plan healthy meals for yourself when you have to monitor your food intake so closely and how much of an impact diabetes can really have on a person's life.

Another series of nutrition classes I led were at the Riley County Senior Services Center. The series included three classes, one per month, which discussed the topics of yogurt and kefir, apples and squash, herbs and spices, and general nutrition and physical activity information for seniors (Appendix Figures 17 – 19). This series was done independently, so I was responsible for coming up with my own topics, lessons, handouts, and recipes suitable for this population. I was able to evaluate how attendees responded at each lesson and work to improve things in the coming month. I really enjoyed getting to work with a different age of population at the Senior Center since I had not previously had the chance to interact with the older population from a nutrition perspective. Finally, my other activities with the Riley County Extension office involved going to a variety of health and wellness conferences around the state of Kansas. They were great learning experiences for me and I was fortunate to hear about a wide range of different topics at all of the conferences I attended. These conferences allowed me to do networking that I would not have been able to do otherwise, and I also enjoyed getting to know Ginny Barnard better while traveling to these conferences together.

One of my biggest projects during my time at the Riley County Extension office is something that I will not be there to see completed, but I anticipate that it will be a great program once it gets scheduled. My mentor, Ginny Barnard, informed me of a new program she had recently heard about called "Thrifty Chef". Thrifty Chef is a novel delivery method for traditional EFNEP lessons that was created by Martha Murphy, EFNEP Agent, and developed with Kansas EFNEP. It involves getting a "hostess" to sign herself and three to five friends up for a series of free EFNEP lessons where they would be able to learn about family nutrition, help prepare and eat meals, and win fun cooking prizes. The goal is to do these lessons with Women, Infants, and Children (WIC) clients in the city of Ogden, Kansas. We would use the updated "Eat Smart, Move More" curriculum (Eat Smart, Move More NC Leadership Team, 2016) developed by food, nutrition, and physical activity faculty and practitioners involved with the Expanded Food and Nutrition Education Program (EFNEP), and we would do the standard EFNEP pre- and post-assessment of knowledge with the participants. I reached out to churches and WIC clients directly in Ogden by sending out a flyer in the mail telling them about the program (Appendix Figure 20). I also attended Ogfest, a street festival in Ogden, to hand out flyers. By the end of my field experience we were not able to get any groups to

sign up, but recruitment is something other Nutrition Assistants at the Extension office will continue to work on after I am gone.

Accountability for Core and Emphasis Area Competencies

Biostatistics:

I further developed my knowledge of statistics after taking Fundamental Methods of Biostatistics. During my time as an undergraduate student I took many math classes, including statistics, so I was previously familiar with many of the topics that were taught, but this class showed me how to apply statistics to the world of health and nutrition. I enrolled in this class during my first semester in the MPH program, and I am glad I took it then because I went on to use this knowledge in many of my other classes in the program. Biostatistics was particularly useful for other classes that involved epidemiology, such as Introduction to Epidemiology, Public Health Nutrition, and Nutritional Epidemiology. I used my knowledge of biostatistics to understand and analyze scientific health, nutrition, and physical activity journal articles and experiments, as well as to do my own calculations for class homework. During my field experience I used biostatistics to understand research-based educational material and decipher if it would work on the targeted population of my class. I will take this information into my future professions when analyzing public health data and implementing my own programs.

Environmental Health Sciences:

As a person who is very passionate about preserving the environment and minimizing hazards to humans and animals, I enjoyed Environmental Health very much. The world we live in, especially the "Western" culture that we experience here in the United States, is one that is not sustainable over the long-term. Environmental exposures to contaminants can affect people of all ages through water, soil, air, food, animals, their jobs, and many other ways that we may not even realize yet. In Environmental Health each student gave a short presentation on an environmental health hazard and I found these presentations especially interesting and informational. They definitely reinforced how broad environmental health impacts can reach and I will use my acquired information in future jobs and in my personal life with my family. In my field experience, I used information about environmental health to inform people about how to grow gardens, the health of different types of foods, and how to make better dietary decisions based on the environment you are in.

Epidemiology:

Although I learned how to differentiate different types of epidemiological studies from Human Nutrition class my first semester in the MPH program, I did not truly understand what the study of epidemiology was until taking Introduction to Epidemiology and Nutritional Epidemiology. These classes, along with Biostatistics, taught me how to examine, understand, and calculate measures of disease, injury, and death in human populations. I now have the understanding in regards to which types of studies produce stronger evidence than others. It also gave me the foundation to be able to draw appropriate inferences from studies examined in nearly every class I took during my MPH. It also brought to my attention how important it is to be honest when reporting data and that sometime data are not always correctly reported or interpreted. Epidemiology was also helpful to me during my field experience. At the City of Manhattan, I spent some time looking at the overall health statistics of employees to see what could be improved. At the Riley County Extension office I used epidemiology to examine the health of different populations in need to better understand the type of nutrition and wellness lessons to deliver.

Health Services Administration:

The healthcare system is very complex and Administration of Health Care Organizations did a great job of looking at each of the different aspects and explaining them in detail. Health care accessibility impacts each of the various stakeholders in the healthcare system. When people don't have the resources to get the medical care they need, their quality of life dramatically suffers. This greatly impacts any future jobs I will have in the public health industry. Medicare, Medicaid, and the Affordable Care Act have done amazing things to get people the medical care they need, but there is still a lot to be done to improve the healthcare system. A great addition to this class was the guest speakers that talked with us about their specific jobs in the healthcare industry. Many people in the populations I worked with at the Riley County Extension office would fall into the category of being on Medicare, Medicaid, or a health insurance plan provided by the Affordable Care Act. This class taught me about some issues that they may be experiencing and how to help them improve their health without having to see a doctor. Being able to understand the basic trends of the healthcare system, as well as how different populations are impacted by health care access will be of great value to me in my future career of public health nutrition.

Social and Behavioral Sciences:

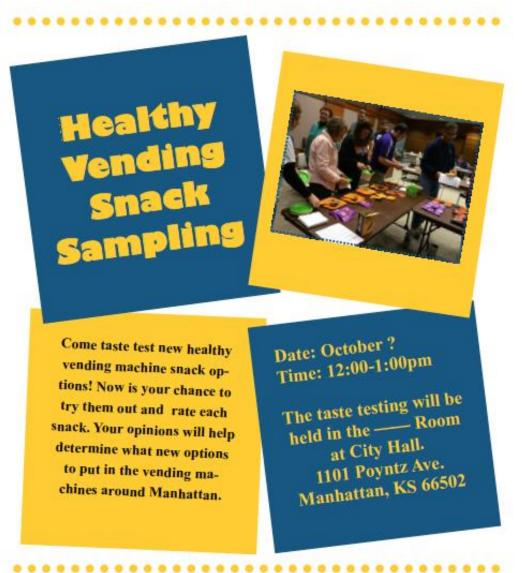
Social and Behavioral Bases of Public Health is the class most relevant to my field experience work and future public health nutrition career goals. This class taught me about theories, concepts, and models of different social and behavioral disciplines that are integral to public health nutrition work. It also helped me be able to identify the social and behavioral factors that affect the health of individuals and under-served populations, such as children, women with young children, and senior citizens. I used the training from this class to conduct public health lessons and promote certain policies at the City of Manhattan and the Riley County Extension office. Social and Behavioral Bases of Public Health was also a great prerequisite to have before taking Physical Activity and Human Behavior. These classes look at many similar issues that are addressed in the field of public health and look at how to overcome them through interventions and policies.

Public Health Nutrition Emphasis:

The required and elective courses I completed during my time in the MPH program helped me to become competent in each of the public health nutrition areas of emphasis. After getting my undergraduate degree in Chemistry and starting the MPH program with very minimal knowledge of public health or nutrition, I can say that I successfully learned a great deal of information about these two topics during the past two years.

There were many ways in which I was able to learn how to communicate more effectively. Giving class presentations and participating in group discussion in Environmental Health, Social and Behavioral Bases of Public Health, Public Health Nutrition, Nutritional Epidemiology, Human Nutrition Graduate Seminar, Advanced Energy Balance, Physical Activity and Human Behavior, and during my field experience at the City of Manhattan and Riley County Extension helped me to become much more confident in my public speaking skills. In many of my other classes I became a stronger writer by learning how to convey my message more directly in my reports. Mastery of information literacy and population-based health administration of public health nutrition was essential for me to have in order to give presentations, formulate literature reviews and reports, and participate in discussions. Being literate in public health nutrition helped me to translate research into practice for class projects and my field experience. Because of this knowledge and my ability to integrate human nutrition principles, I was able to participate in nutrition surveillance, program planning and evaluation, and information dissemination during my field experience. Interpreting epidemiological

studies enabled me to provide research-based curriculums to improve community health and target under-served populations.



App endi x

Contact Emily Kinder Bonilla with questions: 587-2445 kinder@cityofmhk.com



<u>Appendix Figure 1</u>: City of Manhattan vending machine taste testing flyer

Taste Testing Food Ranking

Healthier Vending Machine Options	Awful and Disgusting	Not Good	Okay	Tasty	Amazin g	No Opinion
Cinnamon Toast Crunch Cereal Bar	1	2	3	4	5	N/A
Cocoa Puffs Cereal Bar	1	2	3	4	5	N/A
Nature Valley Protein Bar	1	2	3	4	5	N/A

Belvita Banana Bread Soft Bake	1	2	3	4	5	N/A
Blueberry Fig Bar	1	2	3	4	5	N/A
Veggie Crisp Ranch Chip	1	2	3	4	5	N/A
Cool Ranch Doritos – Reduced Fat	1	2	3	4	5	N/A
Spicy Sweet Chili Doritos - Reduced Fat	1	2	3	4	5	N/A
Special K Cracker Chips – Honey BBQ	1	2	3	4	5	N/A
Special K Cracker Chips – Sour Crème and Onion	1	2	3	4	5	N/A
Rice Krispies Treat – Whole Grain	1	2	3	4	5	N/A

<u>Appendix Figure 2</u>: City of Manhattan Vending Machine Taste Testing Survey

	Taste Testing Food Ranking - K-State									
	Snack Option	Awful & Disgusting	Not Good	Okay	Tasty	Amazing	No Opinion		TOTAL	
*	Cinnamon Toast Crunch Cereal Bar	1	3	11	13	0	7		35	
	Cocoa Puffs Cereal Bar	1	2	13	8	3	8		35	
*	Nature Valley Protein Bar	0	1	7	15	7	5		35	
	Belvita Banana Bread Soft Bake	0	5	7	9	8	6		35	
*	Blueberry Fig Bar	3	0	6	11	8	7		35	
*	Veggie Crisp Ranch Chip	1	1	8	16	3	6		35	
	Cool Ranch Doritos - Reduced Fat	0	2	3	10	2	18		35	(Only put this sample out during the second testing, not the first)
*	Spicy Sweet Chili Doritos - Reduced Fat	0	3	5	12	7	8		35	
	Special K Cracker Chips - Honey BBQ	0	0	2	2	0	31		35	(Don't think put this sample out at all)
*	Special K Cracker Chips - Sour Crème & Onion	0	3	7	13	6	6		35	
*	Rice Krispies Treat - Whole Grain	0	3	4	18	6	4		35	
	TOTAL	6	23	73	127	50	106			


T	aste Testing Food Ra								
s	nack Option	Awful & Disgusting	Not Good	Okay	Tasty	Amazing	No Opinion	Total	Amazing + Tasty
Cinnamon Toast Crur	-	0	1	. 2	5	1	4	13	_
Cocoa Puffs Cereal B		1	. 1	. 3	3	0	5	13	
* Nature Valley Protein	n Bar	0'	0	1	. 9	0	3	13	9
Belvita Banana Bread	d Soft Bake	0	2	. 3	2	. 0	6	13	2
* Blueberry Fig Bar		0	1	. 1	4	2	5	13	6
 Veggie Crisp Ranch C 	Chip	0	2	. 3	3	3	2	13	6
Cool Ranch Doritos -	- Reduced Fat	0	1	3	2	3	4	13	5
* Spicy Sweet Chili Dor	ritos - Reduced Fat	0	0	3	4	2	4	13	6
* Special K Cracker Chi		0'	1	1	. 6	2	3	13	
_	nips - Sour Crème & Onion	0	0	1	7	2	3	13	_
 Rice Krispies Treat - V 	Whole Grain	0	0	4	3	2	4	13	5
		 '	 '	 '	←			← ——'	+
TOTAL		1/	9	25	48	17	43		+
Held November 10th	h								
Red=fewest number	of Amazing + Tasty								

L	Taste Testing Food Ran	iking - City	Employ	rees -	Street	Dept.				
		Awful &	Not				No			Amazing +
	Snack Option	Disgusting	Good	Okay	Tasty	Amazing	Opinion		Total	Tasty
*	Cinnamon Toast Crunch Cereal Bar	1	0	6	7	1	1		16	8
	Cocoa Puffs Cereal Bar	1	2	5	7	0	1		16	7
*	Nature Valley Protein Bar	1	0'	6	6	2	1		16	8
*	Belvita Banana Bread Soft Bake	1	2	2	8	1	2		16	9
*	Blueberry Fig Bar	0	1	5	6	2	2		16	8
	Veggie Crisp Ranch Chip	0	3	5	5	2	1		16	7
	Cool Ranch Doritos - Reduced Fat	0	1	7	6	1	1		16	7
*	Spicy Sweet Chili Doritos - Reduced Fat	0	2	4	9	0	1		16	9
*	Special K Cracker Chips - Honey BBQ	0	0	8	6	2	0		16	8
*	Special K Cracker Chips - Sour Crème & Onion	0	1	5	8	2	0		16	10
*	Rice Krispies Treat - Whole Grain	0	2	5	5	3	1		16	8
	TOTAL	4	14	58	73	16	11			
	Held November 20th									
	Red=fewest number of Amazing + Tasty									
	Currently they only have pop in the drink vending mach	hine and they said	they would	also like	water, juic	e, and V8 like v	we have at Cit	y Hall.		
	They are excited about different/healthier options beca	ause during the wi	nter month	s they har	ve to work	overnight and	need good sr	iacks/d	Irinks.	


	Snack Option	Awful & Disgusting	Not Good	Okay	Tasty	Amazing	No Opinion	Total	Amazing Tasty
	Cinnamon Toast Crunch Cereal Bar	0	1	5	6	0	2	14	
*	Cocoa Puffs Cereal Bar	0	1	4	7	0	2	14	
*	Nature Valley Protein Bar	0	1	4	4	3	2	14	
*	Belvita Banana Bread Soft Bake	0	0	5	4	3	2	14	
*	Blueberry Fig Bar	0	0	2	4	6	2	14	
	Veggie Crisp Ranch Chip	2	1	6	0	3	2	14	
	Cool Ranch Doritos - Reduced Fat	0	1	5	5	1	2	14	
*	Spicy Sweet Chili Doritos - Reduced Fat	0	1	3	8	1	1	14	
	Special K Cracker Chips - Honey BBQ	1	4	2	4	1	2	14	
*	Special K Cracker Chips - Sour Crème & Onion	1	1	4	3	3	2	14	
*	Rice Krispies Treat - Whole Grain	0	2	2	6	2	2	14	
	TOTAL	4	13	42	51	23	21		
	Held December 9th								
	Red=fewest number of Amazing + Tasty								

	Taste Testing Food R								
		Awful &	Not				No		Amazing +
	Snack Option	Disgusting	Good	Okay	Tasty	Amazing	Opinion	Total	Tasty
* Cinr	namon Toast Crunch Cereal Bar	1	2	11	10	3	3	30	13
Coc	oa Puffs Cereal Bar	0	4	12	10	0	4	30	10
* Nati	ure Valley Protein Bar	0	2	5	14	6	3	30	20
Belv	vita Banana Bread Soft Bake	2	10	7	8	1	2	30	9
* Blue	eberry Fig Bar	0	1	4	15	8	2	30	23
* Veg	gie Crisp Ranch Chip	0	1	9	15	5	0	30	20
* Coo	l Ranch Doritos - Reduced Fat	0	2	15	9	3	1	30	12
Spic	cy Sweet Chili Doritos - Reduced Fat	1	5	10	8	4	2	30	12
* Spec	cial K Cracker Chips - Honey BBQ	3	3	10	10	3	1	30	13
* Spec	cial K Cracker Chips - Sour Crème & Onion	1	8	7	8	5	1	30	13
* Rice	Krispies Treat - Whole Grain	0	2	11	10	4	3	30	14
TO	TAL	8	40	101	117	42	22		
Held	d November 13th								
Red	=fewest number of Amazing + Tasty								


Taste Testing F	ood Ranking	d Ranking - All City Employees						
Snack Option	Awful & Disgusting	Not Good	Okay	Tasty	Amazing	No Opinion	Total	Amazing Tasty
Cinnamon Toast Crunch Cereal Bar	2	4	24	28	5	10	73	
Cocoa Puffs Cereal Bar	2	8	24	27	0	12	73	
Nature Valley Protein Bar	1	3	16	33	11	9	73	
Belvita Banana Bread Soft Bake	3	14	17	22	5	12	73	
Blueberry Fig Bar	0	3	12	29	18	11	73	
Veggie Crisp Ranch Chip	2	7	23	23	13	5	73	
Cool Ranch Doritos - Reduced Fat	0	5	30	22	8	8	73	
Spicy Sweet Chili Doritos - Reduced Fat	1	8	20	29	7	8	73	
Special K Cracker Chips - Honey BBQ	4	8	21	26	8	6	73	
Special K Cracker Chips - Sour Crème & Onion	2	10	17	26	12	6	73	
Rice Krispies Treat - Whole Grain	0	6	22	24	11	10	73	
TOTAL	17	76	226	289	98	97		
Red=fewest number of Amazing + Tasty								




Appendix Figure 4: City of Manhattan Health/Wellness Survey Questions




Appendix Figure 4 continued: City of Manhattan Health/Wellness Survey Questions







<u>Appendix Figure 4 continued</u>: City of Manhattan Health/Wellness Survey Questions



Appendix Figure 4 continued: City of Manhattan Health/Wellness Survey Questions









<u>Appendix Figure 5</u>: Email sent to City of Manhattan employees summarizing the Health/Wellness Survey results and notifying them of future action plans.

Appendix Figure 6: City of Manhattan Wellness Committee Presentation Outline I prepared this outline and created a PowerPoint to present it, but due to the nature of the Wellness Committee and organization leadership, I did not get the chance to present it.



<u>Appendix Figure 6 continued</u>: City of Manhattan Wellness Committee Presentation Outline



Outline

Regional Food and Farm Council Meeting

March 8, 2016 11:30am-1:00pm Pottorf Hall in CiCo Park 1710 Avery Ave. Manhattan, KS 66503

Cost: FREE Lunch will be provided.

To register, call the Riley
County Extension Office at
785-537-6350
or go to
www.riley.ksu.edu

MLFI CAUNTY)

R. STATE

- The purpose of this meeting is to explore the idea of forming a regional Food and Farm Council.
- A Food and Farm Council assesses the local food system, and finds resources and solutions to improve the system. This assessment includes everything from planting and harvesting to getting food on the table.



Source: Donglas County Food Policy Council

 Support of local food infrastructure will promote wellness, equity, distribution, the economy, and the environment in the community.

K-State Research & Extension is an equal opportunity provider and employer.

Appendix Figure 7: Flint Hills Food and Farm Council initial meeting flyer I made.



PRINCIPLES OF A HEALTHY, SUSTAINABLE FOOD SYSTEM

- ≯Health-Promoting
- Sustainable
- ➤ Resilient
- ➤ Diverse in size, scale, geography, culture, and choice
- Fair
- ➤ Economically balanced
- ▶ Transparent

These principles have been developed and endorsed by the Academy of Nutrition and Dietetics, American Nurses
Association, American Planning Association, and American Public Health Association in order to make visible the
interdependent and inseparable relationships between individual sectors and characteristics of the food system.
https://www.planning.org/nationalcenters/health/foodprinciples.htm

J

Appendix Figure 8: Flint Hills Food and Farm Council meeting table tent. We used this to promote discussion among people at each table. We also used this to discover what type of population we had at the meeting and to see if we were missing any people from a part of the food system.





Social Security Seminar

When and how you claim Social Security retirement benefits can make a huge difference in how much you and your spouse receive. Meanwhile, some public sector workers may face a reduction in benefits. Michael Brandeberry, CFP, from ICMA-RC will be here to review key steps to help you plan ahead and make smart decisions about building financial security for retirement.

Tuesday, October 20th
1:30-2:00pm
City Commission Room
at City Hall
1101 Poyntz Ave.
Manhattan, KS 66502

<u>Appendix Figure 10</u>: City of Manhattan CoreSource Satisfaction Survey. CoreSource is the City's third party administrator that handles their group health insurance plan.

mhkprd.com #powerofparks

Manhat

Parks and Recreation mhkprd.com/events

10 Must-Know Tips for Staying Hydrated During Your Workout

by Nicole McDermott posted on www.wellnesstoday.com/fitness

1. Drink! Good old H2O is critical for rehydrating when the body experiences fluid loss, such as when we sweat. Shoot to sip seven to 10 ounces of fluid every 10 to 20 minutes during exercise to stay properly hydrated.

2. Sip on sports drinks. When we sweat, we lose electrolytes, which are minerals found in the blood that help regulate the amount of water in the body. Sports drinks, such as Powerade and Gatorade, can help prolong exercise and rehydrate our bodies because they contain electrolytes, which plain old water does not. While an ordinary workout may not require electrolyte-replenishing, those participating in longer and more intense periods of exertion will benefit from a good dose of electrolytes mid-workout.

3. Turn to fruit. Many fruits are a great source of both electrolytes and fluids. To stay hydrated while keeping up electrolytes, it's important to drink water while munching on fruit.

4. Weigh yourself. Hop on the scale before and after exercise. For each pound lost during activity, drink an additional 16 ounces of fluid. If your body weight change is three percent or more, you may be experiencing significant to serious dehydration.

5. Check the toilet. Check on the color of your urine to make sure you're staying hydrated by watching the urine stream, since the color of urine will dilute when it hits the toilet water. When properly hydrated, urine should be pale yellow in color. Dark yellow urine may indicate dehydration.

6. Pay attention to your muscles. Lean muscle contains more than 75 percent water, so when the body is short on H2O, muscles are more easily fatigued. When your muscles feel too tired to finish a workout, try drinking some water and resting a bit before getting back at it.

7. Tame thirst. Whatever you're drinking, be it water, juice, or sports drinks, make sure to take a sip or two whenever you feel thirsty. Even if you're not feeling totally parched, mild thirst is still a sign of impending dehydration.

8. Pinch yourself. Skin turgor, which is the skin's elasticity, is an easy way to check your hydration. Using your pointer finger and thumb, simply pinch the skin on the back of your hand and hold for a few seconds. When you let go, if the skin takes a while to return to its normal position, you may be dehvdrated.

9. Keep dry mouth at bay. One of the first signs of dehydration is dry mouth. If your mouth starts feeling like the Sahara, head to the water fountain (or take a sip from your reusable water bottle). A short water break mid-workout can help stave off exercise-induced dehydration.

10. Stop if you get dizzy. Feeling lightheaded during a workout is a sign of dehydration and a signal to tone it down a notch. Though willpower sometimes makes us want to push ourselves through a few more reps or another mile, feeling dizzy is an indicator that it's time to hydrate.

Prepared by: Kaylee Smith & Emily Kinder



Appendix Figure 11: Hydration flyer distributed to kids enrolled in the City of Manhattan					

Parks and Recreation summer camps.



Healthy Fun Facts: Did You Know?

- Kids need 60 minutes of moderate to vigorous active play every day. It
 may sound like a lot, but it doesn't all need to happen at one time. Physical
 activity throughout the day all adds up. When you get moving, you are more
 likely to feel less stressed, feel better about yourself, feel more ready to learn
 in school, keep a healthy weight, build and keep healthy bones, muscles, and
 joints, and sleep better at night.
- Water makes up 67% of the human body. It is the largest part of all living materials. Water is needed for the breakdown and movement of food in the whole organism and in each tiny cell. It's Important to drink between 5-10 glasses of water a day, depending on your age.
- Teeth are alive. Even though the outside of your teeth seems very hard, it can be attacked by bacteria that cause decay. The slime you feel on your teeth in the morning is made mostly of bacteria. Use a brush with soft bristles to brush your teeth gently after meals, and don't forget to floss!
- The heart is the strongest muscle in the body. It pumps about 36,000 gallons of blood a day. Stay heart healthy by eating berries, oatmeal and even dark chocolate!
- The air released from a sneeze can exceed 100 mph be sure to cover your mouth/nose when sneezing and coughing!
- Like a fingerprint, every person has a unique tongue print.
- Skim or nonfat milk has the same nutritional value as whole milk with no fat. The National Dairy Council recommends 3 servings of dairy each day, so drink up!
- In general, people who eat breakfast have more energy, do better in school, and eat healthier throughout the day. Without breakfast, people can get irritable, restless and tired. So make time for breakfast!

Parks and Recreation mhkprd.com/events

Prepared by: Kaylee Smith & Emily Kinder

Healthy Fun Facts for Kids!

lanhattan PARKS & Ranhattan RecreeATION

Parks and Recreation summer camps.

Volume 1, Issue 1



Live Well-Work Well

Health & Wellness Newsletter

WorkWell KS Kansas State of Wellness Symposium

WorkWell KS is a state-wide initiative, funded by the Kansas Health Foundation and coordinated by the Wichita Business Coalition on Health Care, that provides leadership and resources for businesses and organizations to support worksite health. This initiative is an opportunity to engage and connect businesses, leaders, and organizations throughout Kansas around worksite wellness. WorkWell KS launched in 2011, and the City of Manhattan joined as a participant during the second year. On June 30, 2015 the first annual State of Wellness Symposium was held in Newton, KS, and the City of Manhattan was awarded as Worksite Health Champion! Attendees from the City were Kiel Mangus and Emily Kinder. During the day they learned about the Blue Zones Project, as well as Topeka's new bicycling

programs. Breakout sessions during the afternoon included topics about building capacity for food councils, breaking barriers to improve worksite wellness, and how to lead by example to impact food and beverage policy and environment.



Kiel Mangus and Ginny Barnard (Family and Consumer Sciences Agent for Riley County) accepting the Worksite Health Champion award for the City of Manhattan.



July is Park & Recreation Month!

July is national Park & Recreation Month, and the City of Manhattan's Parks & Recreation department is celebrating in a big way! There are events scheduled for almost every day this month to promote the appreciation of nature,

exercise, socialization, and having fun! There are activities for the whole family to enjoy. To learn more about the Power of Parks and the benefits of having parks in the community, watch the short video at www.nrpa.org/ july-power-of-parks/. For a list of activities going on in Manhattan this month, visit www.cityofinhk.com/ DocumentCenter/ View/33217 <u>Appendix Figure 13</u>: July 2015 issue of the City of Manhattan *Live Well – Work Well* health and wellness newsletter that was sent out to all employees.

Garlic Brown Sugar Chicken

Ingredients:

4 tsp brown sugar

Minutes to Prepare: 5

12-16 ounces boneless, skinless chicken breasts

Minutes to cook: 15-20

1 clove diced garlic Number of Servings: 4 2 Tosp. butter

Dash black pepper

Directions:

- 1. Melt the butter in a large pan on the stove.
- Brown the garlic in the butter.
- Add chicken breasts to garlic and butter, and cook thoroughly (15-20 minutes) or until no longer pink in the middle, adding pepper as you like it.
- 4. When chicken is fully cooked, add brown sugar on top of each breast
- 5. Allow the brown sugar to melt into the chicken (about 5 minutes).

Serve with your favorite grain and veggies or salad.

Recipe from Spark Recipes

http://recipes.sparkpeople.com/ recipe-detail.asp?recipe=376900

Nutritional Info

Servings Per Recipe: 4 Amount Per Serving

Total Fat: 8:.0 g Cholesterol: 68.2 mg

Sodium: 87.7 mg

Total Carbs: 4.3 g

Digtary Fiber: 0.0 g Protein: 19,4 g

Stay Cool in the Pool with these Workouts

Cool off while you workout, but skip the crawl and backstroke. You can burn a bunch of calories in the pool - no swimming required. Here are two pool workouts that will get your heart rate up and work your whole body while keeping you refreshed. Watch these videos to learn the moves, then dive right into the workout!

Warning: Do water aerobics with at least one other person in case you get into difficulty in the pool.

http://www.popsugar.com/fitness/Pool-Exercises-Burn-Calories-31074990

Sprint in place - do for 30 seconds Pushups on the wall - do 10-15 reps Jump with knee tack - do 15-20 reps Hurdle jump - do 15-20 reps Water treader - do for 30 seconds

://www.popsugar.com/fitness/Pool-Workout-Abs-Core-31029282

Core rotation - do 10-15 reps Sit up on wall - do 10-15 reps Superman kick - do for 30 seconds Straight leg raise - do 10-15 reps Knee tuck with twist - do 10-15 reps on each side

Keeping your Brain and Body Active at Work

According to the 2014 Bureau of Labor Statistics American Time Use Survey, the average employed American spends 8.1 hours at work each day, Monday through Friday. For some employees, this can mean long days stuck sitting at a desk with little movement, or it can mean a day full of physical labor doing strenuous repetitive movement. Whichever situation you are in, there is stress put on your mind and body from doing the same thing all day. In a New York Times article by Phyllis Korkki, she reports that there is increasing evidence showing that taking regular breaks can improve productivity and creativity, while skipping breaks can lead to stress and exhaustion. John P. Trougakos, who is an assistant management professor at the University of Toronto Scarborough and the Rotman School of Management relates the brain to other muscles in the body. Between sets of physical activity, we have to take a break to let the body recover before continuing with the workout. Your brain, eyes, and body should get a rest from constantly staring at a computer or repeating the same movement for hours. Trougakos also says to take a break before reaching the bottom of your mental barrel so that you can recharge faster and

get back to work, but don't overdo it and let it turn into procrastination. During your 15 minute break, take a walk around the block or office, make a to-do list for after work. or eat a healthy snack to help you get through the rest of the day.

References:

- http://www.bls.gov/news.release/atus.nr0.htm
- http://www.nytimes.com/2012/06/17/jobs/take-breaksregularly-to-stay-on-schedule-workstation.html? r=0



Go for a walk during break time with your co-workers

Appendix Figure 13 continued: July 2015 issue of the City of Manhattan Live Well –

Work Well health and wellness newsletter that was sent out to all employees.

Volume 1, Issue 2 August 17, 2015



Live Well-Work Well

Health & Wellness Newsletter

EMPAC—Employee Assistance Consultants



EMPAC is an employee assistance pro-gram (EAP) used by the City of Manhattan that is dedicated to providing excellent services to employees and the members of their households, as well as the companies served. Their employer-sponsored services are designed for personal or family issues, including mental health, substance abuse, marital problems, parenting challenges, emotional issues as well as financial and legal concerns. They are here to help equip and empower you to work through and overcome challenges that may affect your wellness, happiness and productivity, enhancing your life both in and out of the workplace. They provide numerous benefits and services for you to take advantage of, including one-onone counseling; practical, meaningful group training sessions; and a wide network of partners they can connect you to depending on your needs or struggles. The guiding values of EM-PAC are partnerships, quality, service, innovation, value and accessibility.

Employees of the City, as well as their immediate household members, are eligible to use EMPAC's services up to 6 times per year, per person, for no charge. The City of Manhattan provides this service to support the health and well-being of it's employees and their

families. Everyone is encouraged to use this service whether they are experiencing any difficult issues in their life, or if they just need someone to talk to. With prior approval, it is even possible to meet with a counselor during work hours.

EMPAC's Work/Life Services website also offers a plethora of information on mental health, relationships, finances, health, legal issues, and personal growth. It is easy to navigate and includes articles, tips, and short surveys that evaluate different areas of your life. It is a great tool to use when you may not feel ready to talk with a counselor, if you want to prepare before talking with a counselor, or if you just want to learn how to make life a little easier.

To view the EMPAC website visit empac-eap.com and select MEMBER. LOGIN. From that page, you can register if you are a first time user or log in if you are a returning user. If you are registering for the first time, it will ask for our Company Code, which is EMPAC-MHKS.

To schedule an appointment to meet or talk with a counselor call 316-265-9922 or 1-800-234-0630.

Healthy Foods Summit



On August 4th, Live Well Saline County hosted the Healthy Foods Summit at the Salina Bicentennial Center. The Summit included information about bringing an economic development approach to local and regional foods, food advisory boards, farmer's markets, food system assessments, and food hubs. Attendees from the Flint Hills Wellness Coalition (FHWC) included Emily Kinder, Ginny Barnard (Family and Consumer Sciences Agent for Riley County), and Jessica Fiscus (Riley County Health Department Community Health Educator). The FHWC goal is to address nutrition related issues in the Fint Hills and promote healthier communities. <u>Appendix Figure 14</u>: August 2015 issue of the City of Manhattan *Live Well – Work Well* health and wellness newsletter that was sent out to all employees.

Lemon Garlic Tilapia

Minutes to Prepare: 5

Ingredients:

4 tilapia fillets

1 Tosp. olive oil

1 Tosp. butter

Juice of 1 lemon

l tsp. garlic salt

1 tsp. dried parsley flakes

Dash of salt

Cayenne pepper to taste

Minutes to cook: 15-16 Number of Servings: 4



Nutritional Info

Servings Per Recipe: 4

Amount Per Serving

Calories: 175.2

Total Fat: 7.3 g

Sodium: 116.7 mg

Total Carbs: 1,8 g

Protein: 26.1 e

Dietary Fiber: 0.3 e

Directions:

- 1. Preheat oven to 400 degrees F.
- Spray a baking dish with non-stick cooking spray.
- 3. Melt butter in microwave.
- Mix butter, olive oil, lemon juice, garlic powder, salt and parsley in a small bowl.
- Pour mixture over tilapia fillets in baking pan.
- Sprinkle some cayenne pepper on top of fish.
- Bake in preheated oven for about 13 minutes, and broil for an additional 2-3 minutes.

Serve with your favorite whole grain and veggies or salad.

Recipe from Spark Recipes

http://recipes.sparkpeople.com/recipe-detail.asp?recipe=106570

6 Workouts that Help You Burn

100 Calories in Just 10 Minutes

By Paige Washner-Exercise Expert

http://exercise.about.com/od/intervaltrainingworkouts/tp/6-Workouts-that-Help-You-Burn-100-Calories-in-Just-10-Minutes.htm

To get the most out of 10 minute workouts, you'll need to work harder. Make sure you're warmed up before high impact exercise and do each exercise as hard and fast as you can, keeping good form. Try these exercises for a 10 minute cardio blast.

Precaution

Get a doctor's clearance if you have any injuries or illnesses. Substitute high impact exercises with lower-impact moves such as walking or stepping side-to-side as needed.

1 minute - Brisk walk or march in place

1 minute - Light jog in place or outside, moving the arms up and down

1 minute - Jumping jacks

30 seconds - Long jumps - jump forward, landing with

both feet, turn around and jump back

30 seconds - Jog in place 30 seconds - Long jumps

30 seconds - March in place

30 seconds - Burpees

30 seconds - Mountain climbers

30 seconds - March in place

30 seconds - Burpees

30 seconds - March in place

30 seconds - Jog in place

1 minute burn: Squat jumps 1 minute - Slow march in place to cool down

Put Your Family on a Tech Diet This Year

Provided by Rebecca M. Gruber at PopSugar

http://www.popsugar.com/moms/How-Reduce-Kids-Tech-Use-36275343@shoto-36275343

Make Dinnertime a Device-Free Zone

Whether you're eating dinner at home or in a restaurant, make everyone leave their phones in a different room during mealtimes. Not only
is it rude to have your device at the table, but it's too tempting to check
it when it is lying on the table. Use the time to talk about your days,
learn what's going on, and just connect. The messages will be there
when the meal is over. Like all good diets, you don't have to go cold
turkey, but gradually make some changes to how and when you use
your iPad and Smartphone. Not only will it help your eyes, but it will
bring the family closer together.

Turn Off Push Notifications and Sounds

If your phone isn't constantly buzzing, you won't be as inclined to pick it up. Turn off all push notifications, silence your ringer for everything except phone calls, and watch your tendency to pick it up quickly decline.

Don't Google It - Look It Up!

Remember that thing called a dictionary or, better yet, an encyclopedia? If you have a physical one in your home, turn to it instead of your phone, tablet, or computer to find the answer. Because once you're on your device, you and your kids are more likely to start checking email, social media accounts, or even the score of the big game.

Make Bedtime a Device-Free Zone

Don't even bring your device into your kids' rooms at bedtime, and

you won't feel the urge to check it. Bedtime should be a sacred time where you read a goodnight story and help your little one to bed. Bedtime is the time kids tend to open up about their days - and you really don't want to miss that!

Switch Your Phone to Airplane Mode When You're at Your Kids' Events

I'm not saying that the school play is boring or that you child's baseball game isn't captivating, but even if your Smartphone is in your hand to photograph the event, there's a good chance you might sneak a peek or two at your email or that incoming text message. While you don't think your kids will notice, they likely do. By switching the device to Airplane Mode, you can still record the event for posterity without the temporation to check anything else.

Ban Handheld Devices in the Bedroom

This one applies to parents and kids. You don't need to be checking your smail or social media accounts before you get out of bed every morning, and you don't need to check them right before closing your eyes for the night. Plus, if the same rules apply to everyone, you can keep better tabs on what your kids are doing online.

Create a Central Charging Space

With all the family's phones and tablets in one space, parents can keep a better eye on them - and ensure that the kids aren't on them when they're supposed to be doing homework or falling asleep. It also makes everyone aware when one of the devices is "missing." <u>Appendix Figure 14 continued</u>: August 2015 issue of the City of Manhattan *Live Well – Work Well* health and wellness newsletter that was sent out to all employees.

Volume 1, Issue 3

September 23, 2015



Live Well-Work Well

Health & Wellness Newsletter

Manhattan's New Bike Share Program

Bike sharing programs are becoming popular all over the country. Here in Manhattan, Green Apple Bikes is es-

tablishing a program of our own. One that is healthy and safe, environmentally friendly, accessible for all users (it's free!), and financially sustainable to operate.

Bike share is an important part of Manhattan's integrated public transportation network, connecting businesses and people to more destinations across the city. Bike sharing is ideal for short distances, allowing users the ability to pick up a bicycle at any "self-serve" station and return at their convenience. Bicycle maintenance is provided by volunteers.

The bicycles available for public use are 1-speed beach cruisers, complete with front brakes, unisex form and a basket for carrying personal items. The bike racks are painted bright lime green and the bikes are painted white with the Green Apple Bikes label. Linda Mays, project director, says the program is great for students in Manhattan, especially for the nearly 350 international students that come each semester who may not have transportation.

This bike sharing program isn't just for those who want to see the town or just for students, it's also for those in the community who need any means of transportation. The Manhattan Emergency Shelter is just down the street from one of the bike racks and shelter officials say this program is a great way for their clients to overcome their transportation barriers.

The 30 bikes currently in use can be found on 4th street by Civic Plus and at the McCullough Development building. Offi-

cials are also working to get bikes located in City Park and at Kansas State University.

Sources

- 1. http://downtownmanhattanks.com/activities/green-apple-bikes/
- http://ksnt.com/2015/08/28/manhattan-bike-share-programdifferent-from-the-rest/



Everyone knows that fruits are a healthy choice to include in the diet every day, but what you may not know is exactly what benefits these fruits provide our bodies. Here are some interesting facts about fruits that show they can be delicious and mutritions.

Apples:

- 100 g of fresh apple provides just 50 calories. They contain no saturated fats or cholesterol.
- Apples are rich in dietary fiber, which helps prevent absorption of bad cholesterol in the gut. The fiber also saves the colon mucous membrane from exposure to toxic substances by binding to cancercausing chemicals inside the colon.

Fun Facts about Fruits

Bananas:

- 1 medium banana contains 400 mg potassium.
- Potassium ensures proper nerve signals and heart beats, contributes to proper muscle contraction, helps protect against high blood pressure, and reduces stroke risk.

Cherries:

 Contain anti-inflammatory properties that are effective in reducing heart disease risk factors through their scavenging action against free radicals.

Grapes:

 They are rich in polyphenolic phytochemical compound resveratrol. Resveratrol is one of the powerful antioxidants which has been found to play a protective role against cancers of colon and prostate, coronary heart disease (CHD), degenerative nerve disease, Alzheimer's disease and viral/ fungal infections.

Oranges

- Oranges, like other citrus fruits, are an excellent source of vitamin C (provides 53.2 mg per 100 g, about 90% of DRI).
- Vitamin C is a powerful natural antioxidant. Consumption of foods rich in vitamin C helps the body develop resistance against infectious agents and scavenge harmful, pro-inflammatory free radicals from the blood

For more information on fruits, visit http://www.nutrition-and-you.com/fruitnutrition.html Well health and wellness newsletter that was sent out to all employees.

Turkey Meatloaf

Ingredients:

2 lbs. lean Ground Turkey 1 package Stuffing Mix

l Large Egg

1/2 cup water 1/4 cup ketchup

Minutes to Prepare: 10 Minutes to cook : 45 Number of Servings: 8



Nutritional Info

Servings For Reciper 8

Amount Per Sendre

Calories: 220.6

Protein: 35.5 g

Total Pat: 2.7 s

Chalesteral: 73.11 mg

Netary Fibers 0.4 g

Sodium: 445.2 mg

Directions:

- Preheat oven to 350 degrees F.
- Mix all the ingredients, but omit 1/8 cup ketchup.
- Form into a loaf and place in a glass baking dish (make sure there is enough room around the edges).
- Glaze top with remaining 1/8 cup ketchup.
- Bake 350 degrees for 45-55 minutes. Inside should be 165+ degrees before serving.

Recipe from Spark Recipes

http://recipes.sparkpeople.com/recipe-detail.asp? recipe=772722

9 Quick Exercises You Can

Do During Commercials

By Shannon Bauer at Fitness Magazine

http://www.fitnessmagazine.com/workout/express/ quick-exercises-commercial-break/?page=1

After an exhausting day of meetings, errands, and a to-do list that just won't quit, it feels like the closest you're getting to the gym is changing into sweat pants. The solution: Make the most of your commercial breaks. The average one-hour show has about five of them, at about three minutes each—the length of every quick exercise listed here. Mix and match your favorite five to turn TV time into calorie-torching time.

- 1. Walk Out
- 2. Balancing Curl to Press
- 3. Plank Tuck
- 4. Elevated Split Lunge
- Leg Curl
- 6. Low Row
- 7. Sliding Side Lunge
- 8. Triceps Push-Up
- 9. Two-Way Plank Pose

Go to the link above to visit Fitness Magazine's website where they give a detailed explanation of how to do each exercise, as well as a video to follow along with.

Do These 4 Things Before Bed Tonight to Lose Weight Tomorrow—By Jenny-Sugar at PopSugar http://www.msn.com/cn-us/health/weightloss/do-these-4-things-before-bed-tonight-to-lose-weight-tomorrow/ss-BBiBeAX?coid=HPCDHP#imase=4

Brown Bag It

Not planning ahead is one mistake nutritionists agree causes weight gain. You can avoid the temptation of eating countless calories at the local cafe by packing a lunch from home. Prepare a salad in a mason jar, or make extra for dinner and bring along leftovers. Whatever you choose, it's much easier to add up the calories on lunches you pack from home. And when it's made the night before, there's no morning stress or forgoing it altogether because you don't have time. Go the distance and pack snacks, too, and put everything in the actual lunch bag, so when it's time to head out for the day, you can just throw in an ice bag, grab it, and go.

2. Morning Time-Saver After lunch is in the bag (literally), take a little tir to prepare tomorrow's breakfast. Eating breakfast is one way to jump start your me-tabolism, and if it's full of fiber and protein, you'll feel satisfied all morning long. Instead of grabbing a quick bowl of cereal, a sugar-laden scone at the local coffee shop, or skipping out on breakfast altogether, making breakfast at night will save time and calories. If smoothies are your thing, premake these freezer packs, so you can throw them in the blender and be eating your first meal at the kitchen table or on the go. Once breakfast is made, you're also more likely to wake up energetic and excited

Skip the fitness gear moming roundup by getting everything you need for your workout ready the night before. Grab your shirt. shorts, socks, sneaks, sunglasses, water bottle, iPod armband, earbuds - everything you need - and lay it out or throw it in your gym bag. Calorie-burning workouts are much more likely to happen if you deliberately take the time to prep for them. And if you make this a habit every night before a

workout, you're more likely

to get in the rhythm of a

regular exercise routine.

3. Hit the Hamper

4. Get Cutting

You don't want to undo all the good you did for the day by coming home tomorrow night starving and throwing together a quick and probably not-the-healthiest meal. So now that tomorrow's lunch, breakfast, and workout gear are all set, take a little time to prep for tomorrow night's dinner. Cut up some peppers, zucchini, and sweet potatoes to roast or grill later. Or make an enormous salad and cook up some whole grains like millet or barley.

<u>Appendix Figure 15 continued</u>: September 2015 issue of the City of Manhattan *Live Well – Work Well* health and wellness newsletter that was sent out to all employees.



Live Well-Work Well

Health & Wellness Newsletter

K-State expert shares food safety tips for Thanksgiving cooking

The Manhattan Mercury-November 13, 2015-Page A2

This Thanksgiving many Americans may find one uninvited guest at their meal; food poisoning.

A Kansas State University food safety expert shares some food preparation tips for home cooks that will ensure guests pile their plates with safe food dishes and forgo a side of food poisoning.

Seasoning is in, stuffing is out

Turkey, duck, quall and other game birds are simple to prepare. Those familiar images of a golden brown turkey filled with stuffing, though, are a recipe for disaster, Severns said.

For a great tasting bird, rub the inside of the cavity with a seasoning/spice blend made from some sait and pepper and maybe a diced onion or fruit, 'Severns said. 'Meanwhile, stuffing and dressing should be cooked separately to ensure the bird cooks all the way to 165 degrees Fahrenheit and that your dressing isn't based in raw turkey juices.' Also, Severns says never wash turkey or other raw poultry in the sink to prep it for cooking. There is no safety benefit to rinsing poultry. Instead, washing raw poultry greatly increases the chances of food poisoning as water with the raw juice is likely to splash the cook and the cooking area.

Your goose is gooked — to safe levels

Juices, joints and timers cannot tell when turkey and other game birds are fully cooked. A calibrated meat thermometer can, Severns says. Use the thermometer to take temperatures in the thickest areas of the bird, such as the breast, thigh and leg. The bird is safe to serve once it reaches 165 degrees Fahrenhelt.

Severns also suggests the following to keep holiday cooking efficient and food safe.

- Raw turkey juice as salad dressing? No way, Severns sald. Never use the same cutting board for poultry, raw meats, eggs and vegetables without cleaning and sanitizing between projects.
- · Plan your preparation by grouping similar items together to improve efficiency and food safety.

"If you're doing the bird first, clear the counters and sink areas," Severns said. "Set up your sudsy sink and a sanitation sink with bleach solution. Do all the raw bird prep and then clean and sanitize thoroughly, especially knives and cutting boards. Then move on to the vegdies."

20 Healthy Habits That Lead to Big Results

http://www.popeudgr.com/fitness/How-Hegithier-38550500?stream_view=1#opening-slide

You don't have to exercise every morning before dawn or stick to nothing but salads - these simple tips will ensure you'll be your healthiest, happiest, and most energetic yet. Being consistent with these small habit changes can lead to big results.

- Move for 30 minutes a day.
- Make sleep a priority.
- Drink more water.
- Eat mindfully.
- Track your steps.
- Add greens to (almost) anything.
- Think positive.
- Learn to plank. The plank exercise requires no equipment, can be done almost anywhere, and works your entire body
- Stretch.
- Snack on nuts.

- Grab weights to add to your workout.
- Go intense (for just a few seconds!)
- Stand more.
- Clear out junk food.
- Ditch soda.
- Relax.
- Prep produce.
- Try the 80/20 rule. Eat healthy 80% of the day, and then indulge for the rest of the day if you feel the urge.
- Cook a meal (or two) at home.
- Dine smart.

<u>Appendix Figure 16</u>: November 2015 issue of the City of Manhattan *Live Well – Work Well* health and wellness newsletter that was sent out to all employees.

Diet Cola Sloppy Joes

Minutes to cook: 45

Number of Servings: 4

Ingredients:

16 oz. ground beef

1 cup diet Coke

2/3 cup ketchup

1 Tbsp. Worcestershire sauce

2 Tbsp. white vinegar

2 tsp. dry mustard

2 tsp. garlic powder

Directions:

1. Brown ground beef in skillet. Drain grease.

Add remaining ingredients and stir well.

Cook on low, uncovered, for at least 30 minutes. or until sauce has thickened.

Recipe from Spark Recipes

http://recipes.sparkpeople.com/recipe-detail.asp? recipe=1303171

15 Workouts You Can Easily Do At Home http://www.buzzfeed.com/ailbhemalone/workouts-that-you-can-

easily-do-at-home#.irpREqEQo

Google search any of these or simply visit the link above to find a variety of great at-home exercises to get you moving!

- Blogilates
- Lauren Hefez
- Ekhart Yoga
- XHIT Daily
- The Lean Machines
- Bexlife
- Jillian Michaels 30-Day Shred
- Popsugar Fitness
- Fitness Blender
- 10. Tone It Up
- 11. Frugal Fitness
- Tiffany Rothe
- 13. Do You Yoga
- 14. K's Perfect Fitness
- DavevWavev Fitness

22 Ways to Survive Cold and Flu Season — from Health.com

http://www.msn.com/en-us/health/wellness/22-ways-to-survive-cold-and-flu-season/ss-AAeVxss?ocid=HPCDHP#image=1

Each year, the typical adult can expect to contract two or three colds, so arm yourself with these tips from the experts, and make this cold and flu season your healthiest yet. To see the rest of the article, including the other 10 tips for surviving cold and flu season, visit the link above.

1. Eat yogurt for breakfast

The same live cultures that help ease digestive distress can help stave off a cold. A 2011 study backs this up: Scientists found that people who consumed probiotics via supplements or fermented foods (yogurt) had 12 percent fewer upper respiratory infections.

 Crack open a window
 Spending the day in a stuffy room with anyone who's under the weather raises your risk of catching a bug. Letting a little fresh air circulate keeps airborne viral particles on the move, making them harder to pick up.

3. Have some mushrooms

New research published in the Journal of the American College of Nutrition offered evidence of their immune-boosting powers. People who are a cooked shiitake mushroom daily for a month showed higher numbers of T cells and less infla-

4. Turn away from sneezers

Sure, you hate to be rude, but moving out of firing range is crucial. Germs carried in sneeze particles can travel 20 feet! If a stranger next to you begins sneezing or coughing, excuse yourself and scoot to another seat. All you need to say: "I'm sorry-I always catch colds really easily."

5. Tap your chest

There's an acupressure point in the middle of your breastbone, at the level of your third rib. A series of gentle taps there, for about a minute every couple of hours, will prompt the thymus gland to produce more T cells to attack pathogens.

6. Think it's the flu? Get an Rx. stat

If taken within the first 48 hours of symptoms, the prescription medication Tamiflu stops the virus from replicating and could reduce the length of time you're stuck in bed by a whole day.

7. Load up on liquids

Fluids help thin out the nuncus that your body makes when you're sick. When that germ-filled mucus is thinner, it's easier to clear out of your system. Try to drink at least 2 liters of water or other fluids a day.

 Try elderberry extract
 A syrup made from these little black berries has long been
 used as a folk remedy for viral infections. In concentrated form, the berries' nutrients seem to offer some relief from congestion, aches and pains.

9. Keep getting those probiotics

Research conducted in 2012 compared two groups of college students suffering from colds: The group that took a probiotic supplement with Lactobacillus rhamnosus recovered two days earlier and had symptoms that were 34 percent less severe.

Switch on a humidifier

Dry indoor air makes a sore throat and wicked cough even worse. A humidifier helps these symptoms become more bear-able by filling the air you breathe with moisture.

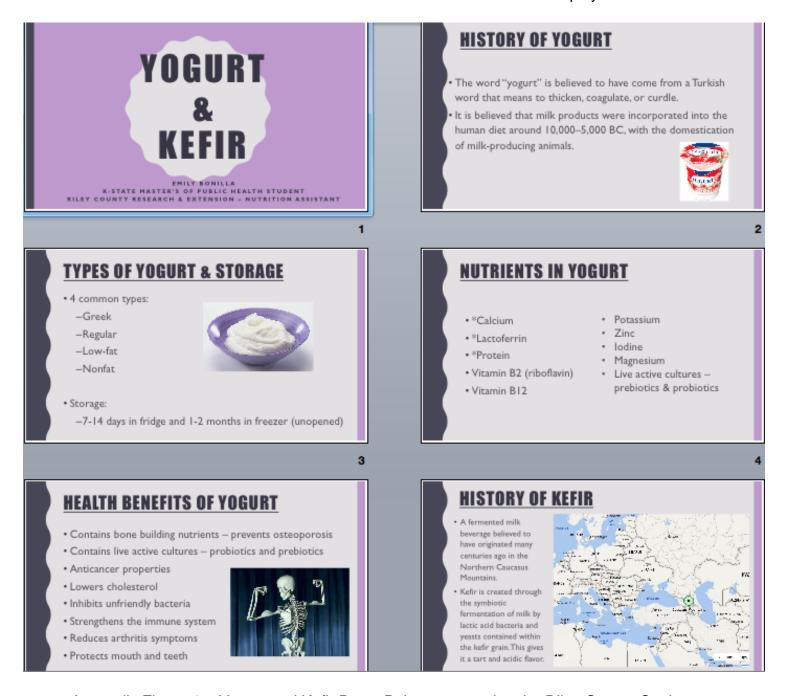
11. Order green curry

It's true-chilies and other fiery spices can help clear your sinuses. They make your nose run and your eyes water, and that may provide some temporary relief from congestion. A 2011 study found that a nasal spray made with a chemical called capsaicin, which is derived from hot peppers, rapidly improved congestion.

12. Inhale essential oils

Several times a day, add a few drops of thyme or eucalyptus oil to boiling water, then breathe in the aromatic steam. The menthol-like smell should make your airways feel as if they're opening up.

<u>Appendix Figure 16 continued</u>: November 2015 issue of the City of Manhattan *Live Well* – *Work Well* health and wellness newsletter that was sent out to all employees.



<u>Appendix Figure 17</u>: Yogurt and Kefir PowerPoint presented at the Riley County Senior Services Center in September 2016.

KEFIR

- Two types:
- -sugary, a fermented sweetened water -milky, a fermented milk beverage
- · Properly fermented kefir inhibits many pathogens.
- · How to make kefir at home
 - -https://www.youtube.com/watch?v=aHJpJ23iaSc

HEALTH BENEFITS OF KEFIR

- · Similar to that of yogurt
 - -Cholesterol metabolism
 - -Antimicrobial activity
 - -Tumor suppression
 - -Increased speed of wound healing
 - -Boosts immune system
 - -Alleviated asthma and allergy symptoms
 - -Benefits gut microbiota contributes to health and long life
 - -Live active cultures probiotics

7

7

LIVE ACTIVE CULTURES

- Probiotics
 - Live microorganisms that when taken in adequate amounts can be of benefit to our health.
 - Yogurt is the most commonly eaten probiotic.
 - Helps relieve symptoms of
 - Diarrhe:
 - · Irritable bowel syndrome
 - Inflammatory bowel disease
 - Ulcerative colitis
 - For most populations, probiotic consumption is considered safe and complications rare

LIVE ACTIVE CULTURES

- · Prebiotic
 - Dietary substances that nurture specific changes in the composition and/or activity of the gastrointestinal microbiota (favoring beneficial bacteria), thus conferring benefit(s) upon host health
 - Serve as food for good bacteria
 - Stimulates growth of beneficial bacteria in the colon
 - Found in legumes, vegetables (onions), cereals (oatmeal, flax, barley) and vogurt
 - Fructooligosaccharides inhibit potentially pathogenic organisms as well as increase the absorption of minerals such as calcium, magnesium, iron and zinc.

9

10

SAMPLES & RECIPE BOOKS





<u>Appendix Figure 17 continued</u>: Yogurt and Kefir PowerPoint presented at the Riley County Senior Services Center in September 2016.



Emily Bonilla

K-State Master's of Public Health Student.

Rilley County Research & Extension - Nutrition Assistant



- Archeologists have found evidence that humans have been enjoying apples since at least 6500 B.C.
- The apple tree originated in an area between the Caspian and the Black Sea.
- Apples were the favorite fruit of ancient Greeks and Romans.
- · Apples are a member of the rose family.
- 2,500 varieties of apples are grown in the United States.
- 7,500 varieties of apples are grown throughout the world.
- · Apples are grown in all 50 states.

3

Apple Nutrition

- Apples contain 80% to 85% water
- The sugar content of a fresh apple varies from 6% to 10%, according to the variety.
- In spite of the large proportion of water, a fresh apple is rich in vitamins.
- Apples are a source of both soluble and insoluble fiber.
 Soluble fiber such as pectin actually helps to prevent cholesterol buildup in the lining of blood vessel walls, thus reducing the incident of atheroscierosis and heart disease.
 The insoluble fiber in apples provides bulk in the intestinal tract, boiling water to cleane and move
 - The insoluble fiber in applies provides bulk in the intestinal tract, holding water to cleanse and move food quickly through the digestive system.
- It is a good idea to eat applies with their skin. Almost half of the vitamin C content is just underneath the skin.
 Eating the skin also increases insoluble fiber content.

APPLES

A Few Types of Apples

Golden Delicious Fuji Gala

Braeburn Granny Smith Jonagold


Winesap Arkansas Black Rome

Health Benefits




- The acids of an apple not only make the fruit itself digestible, but even make it helpful in digesting other foods.
- The sugar of a sweet apple, like most fruit sugars, is practically a predigested food, and is soon ready to pass into the blood to provide energy and warmth for the body.
- A ripe raw apple is one of the easiest vegetable substances for the stomach to deal with. The whole process of its digestion being completed in eighty-five minutes.
- Ripe, juicy apples eaten at bedtime every night will cure some of the worst forms of constipation.


<u>Appendix Figure 18</u>: Apples and Squash PowerPoint presented at the Riley County Senior Services Center in October 2016.

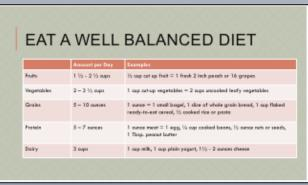


<u>Appendix Figure 18 continued</u>: Apples and Squash PowerPoint presented at the Riley County Senior Services Center in October 2016.



<u>Appendix Figure 18 continued</u>: Apples and Squash PowerPoint presented at the Riley County Senior Services Center in October 2016.



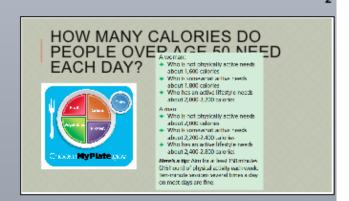




CHOOSING HEALTHY FOODS IS A SMART THING TO DO-NO MATTER HOW OLD YOU ARE! Here are some tips to get you started: •Eat many different colors and types of vegetables and fruits.

- Make sure at least half of your grains are whole grains
- Eat only small amounts of solid fats and foods with added sugars. Limit saturated fat (found mostly in foods that come from animals) and trans fats (found in foods like store-loought baked goods and some margarines).
- Eat "good" (poly- and monounsaturated) fats, like those found in seeds, nuts, avocadas, and fatty fish like salmon. Any fats added in cooking should come from olive, canola, care, or vegetable oil.

 Eat seafood twice a week. Small fish, like sardines or trout, or farm-raised fish (check the label) contain less mercury than large fish, like tuna. Mercury can be harmful.






Appendix Figure 19: Health and Wellness PowerPoint presented at the Riley County Senior Services Center in November 2016.

3





HOW TO READ NUTRITION FACTS LABELS



many servings are in the package, and how big the serving is. Serving sizes are given in familiar measurements, such as "cups" or "pieces."


. This section shows how


· Remember: All of the nutrition information on the

label is based upon one serving of the food.

• A package of food often

contains more than one serving!





· This section tells you how the nutrients in one serving of the food contribute to your total daily diet.


high in the nutrients you should get more of, and low in the nutrients you should get less of. Daily Values are based on a 2,000-calorie diet. However, your nutritional needs will likely depend on how physically

active you are.


• Talk to your healthcare provider to see what calorie level is right for you.

10

<u>Appendix Figure 19 continued</u>: Health and Wellness PowerPoint presented at the Riley County Senior Services Center in November 2016.



<u>Appendix Figure 19 continued</u>: Health and Wellness PowerPoint presented at the Riley County Senior Services Center in November 2016.



<u>Appendix Figure 19 continued</u>: Health and Wellness PowerPoint presented at the Riley County Senior Services Center in November 2016.



Contact us to host a party today!

K-STATE

TIMP helps young families and youth with limited resources learn practical leasons in basic nutrition, food perpendion, tood budget management and food safety; and connect with local support agencies.



No federal, state or local EPNEP or extension funds are used to purchase hostess gifts for the Thrifty Chef program. Door prizes are program reinforcement items that are allowable purchases within EPN

This material is based upon the Expanded food and Nutrition Education Program (EPNEP), supported by the Nettonal Institute of Food and Agriculture, U.S. Department of Agriculture, Any opinions, findings, conclusions, or successment dates expressed in this publication are those of the authority and do not reconsurily reflect the view of the U.S. Department of Agriculture.

Emily Bonilia Riley County Nutrition Assistant 110 Courthouse Plaza, Manhattan, KS 66502 785-537-6350 785-537-6353 fax tennisbbøk-state.edu <u>Appendix Figure 20</u>: Thrifty Chef Flyer developed by Judy Speer, Graphic Design Specialist in the Department of Human Ecology at K-State, which was sent out to recruit party participants and hostesses.

References

- Amato, K., Park, E., & Nigg, C. R. (2016). Prioritizing multiple health behavior change research topics: Expert opinions in behavior change science. *Translational Behavioral Medicine*, *6*(2), 220-227.
- Centers for Disease Control and Prevention. (2013). *Social ecological model.* Retrieved

 November 16, 2016, from http://www.cdc.gov/nccdphp/dnpao/state-local-programs/health-equity/framing-the-issue.html
- Eat Smart, Move More NC Leadership Team. (2016). *EFNEP's families eat smart and moving more*. Retrieved November 22, 2016,

 from http://www.eatsmartmovemorenc.com/EFNEPFamilies/EFNEPFamilies.html
- Gregory, T., Coleman, C., & Jolley, S. (2015). *Community needs assessment for riley county* (Community Needs Assessment. Manhattan, KS: Riley County Seniors' Service Center.
- Kansas Health Foundation. *Community change model*. Retrieved November 16, 2016, from https://www.myctb.org/wst/hci/GrantRequirements/March%202016%20Conv ening/Handouts/Community%20Change%20Model%20With%20Descriptions.pdf
- K-State Research and Extension. (2015). *Riley county extension youth enrichment*2015-2016. Retrieved November 22, 2016, from http://www.riley.k-state.edu/4-h/afterschool/2015-16%20Youth%20Enrichment%20Brochure.pdf

- K-State Research and Extension. (2016). *K-state reserach and extension*. Retrieved November 16, 2016, from http://www.ksre.k-state.edu/
- Peirson, L. J., Boydell, K. M., Ferguson, H. B., & Ferris, L. E. (2011). An ecological process model of systems change. *American Journal of Community Psychology*, *47*(3-4), 307-321.
- Price, G., Dias, D. & Ames, B. (2016). *Dining with diabetes*. Retrieved November 22, 2016, from http://www.k-state.edu/diningwithdiabetes/
- The Food Trust. (2012). What is policy, systems, and environmental (PSE) change? Health Trust.
- Walsten, K., & Procter, S. (2016). *Book in a bag.* Retrieved November 22, 2016, from http://www.he.k-state.edu/fnp/educators/bib/
- Work Group for Community Health and Development. (2016). Developing a plan for assessing local needs and resources. *Community Tool Box, Chapter 3*(Section 1), 9-19-16.
- Yarber, L., Brownson, C. A., Jacob, R. R., Baker, E. A., Jones, E., Baumann, C., et al. (2015). Evaluating a train-the-trainer approach for improving capacity for evidence-based decision making in public health. *BMC Health Services Research*, 15, 547.