

2010 National Winter Canola Variety Trial Table of Contents

Introduction, Objectives, Procedures, 2009-2010 Growing Conditions	1
Test Locations, Results, Variety Selection, Acknowledgments	2
RESULTS FROM THE 2010 NATIONAL WINTER CANOLA VARIETY TRIALS	S
Auburn, AL, Table 1	3
Meridianville, AL, Table 2	
Griffin, GA, Table 3	
Jackson Springs, NC, Table 4	
Williamsdale, NC, Table 5	
Orange, VA, Table 6	
Petersburg, VA, Table 7	
Southeast Winter Canola Summary, 2005-2010, Figure 1	14
Belleville, IL, Table 8	16
Carbondale, IL, Table 9	18
Monmouth, IL, Table 10	20
Urbana, IL, Table 11	22
Columbia City, IN, Table 12	24
Throckmorton, IN, Table 13	26
Vincennes, IN, Table 14	28
East Lansing, MI, Table 15	30
Custar, OH, Table 16	
Fremont, OH, Table 17	
Midwest Winter Canola Summary, 2005-2010, Figure 2	36
Fruita, CO, Table 18	
Rocky Ford, CO, Table 19	
Yellow Jacket, CO, Table 20	
Clearwater, KS, Table 21	
Garden City, KS, Table 22	
Hutchinson, KS, Table 23	
Manhattan, KS, Table 24	
Marquette, KS, Table 25	
Clovis, NM, Table 26	
Farmington, NM, Table 27	
Enid, OK, Table 28	
Fort Cobb, OK, Table 29	
Halfway, TX, Table 31	
Lubbock TX, Table 32	
Great Plains Winter Canola Summary, 2005-2010, Figure 3	
Lamberton, MN, Table 33	64
St. Albans, VT, Table 34	
Torrington, WY, Table 35	
Northern Winter Canola Summary, 2005-2010, Figure 4	
Blackleg Evaluations, Table 36	71
Seed Sources for NWCVT Entries, Table 37	72

2010 National Winter Canola Variety Trial

Introduction

Winter canola production is a good fit for small-grains cropping systems because both use the same equipment. Canola is an excellent crop to rotate with winter wheat. Wheat crops following canola have shown a 10 percent or greater increase in yield compared with continuous wheat. Canola is a broadleaf crop, which allows use of more effective herbicides to control grassy winter annual weeds. Canola and wheat have no major diseases in common. Growing canola in rotation with wheat breaks the hard-to-control weed and disease cycles of wheat monoculture systems. Because canola is an oilseed, its commodity price is not tied to prices of cereal grains, which spreads economic risk over more than one commodity class.

Objectives

Objectives of the National Winter Canola Variety Trial (NWCVT) are to evaluate the performance of released and experimental varieties, determine where these varieties are best adapted, and increase visibility of winter canola across the nation. Breeders, marketers, and producers use information collected from the trials. Over the past decade, the number of environments and entries tested have increased. The NWCVT is planted at locations in the Great Plains, Midwest, northern United States, and Southeast. The wide diversity of environments has improved our knowledge and understanding of winter canola variety performance.

Procedures

Seed for the NWCVT was distributed 54 times to cooperators in 24 states for the 2009-2010 growing season. The locations receiving seed are illustrated on the map on the front cover. There were 45 entries; 21 of these are commercially available in the United States, and 24 are experimental. These entries were provided by 10 global seed suppliers. All entries in the trial were treated with either Helix XTra or Prosper FX seed treatments to control insects and diseases through the late fall

and early winter months.

Management guidelines were provided to cooperators, but previous growing experience in the regions influenced final management decisions. Agronomic information, descriptions, and growing conditions are given along with performance data for each harvested location. All trials were planted in small research plots (approximately 100 ft²) and replicated three times. Results for yield and winter survival at some locations include 2summaries. Entries are alphabetically by seed supplier.

The Robert M. Kerr Food and Agricultural Products Center at Oklahoma State University performed the total protein and oil analyses.

The NWCVT continues in the 2010-2011 growing season and includes 46 entries. Ten seed suppliers contributed to the trial, and it was distributed to 59 locations in 26 states.

2009-2010 Growing Conditions

Temperature and precipitation data are shown at the top of the page for each location. Thick black lines on the temperature graphs represent long-term average high and low temperatures (°F) for the location. The upper thin line represents actual daily high temperatures, and the lower thin line represents actual daily low temperatures. On the precipitation graph, the line labeled "normal" represents long-term average precipitation, and the line labeled "09-10" represents actual precipitation.

In general, the 2009-2010 growing season was ideal for growing winter canola. Plants established well at nearly all locations, with excellent fall stands and adequate growth before winter. The majority of the sites suffering winterkill were located outside the normal geographies where winter canola is commercially grown. Over the years, winter canola has shown a tremendous capacity to recover following unfavorable weather. In addition. winter canola is consistently achieving very high seed yields environments where moisture is not limiting.

Test Locations

The University of Illinois at Urbana-Champaign, the University of Vermont, and the Agricenter International were new participants in 2009-2010. See the back cover for a listing of all participants.

Of the trials distributed, 10 locations were lost to winterkill, five to poor stand establishment, three to severe weather, and one to a misapplication of glyphosate. Thirty-five locations in 16 states were harvested, and the results are included in this report: Auburn and Meridianville, AL; Fruita, Rocky Ford, and Yellow Jacket, CO; Griffin, GA; Belleville, Carbondale, Monmouth, and Urbana, IL; Columbia City, Throckmorton, and Vincennes, IN: Clearwater, Garden City, Hutchinson, Manhattan, and Marquette, KS; East Lansing, MI; Lamberton, MN; Jackson Springs and Williamsdale, NC; Clovis and Farmington, NM; Custar and Fremont, OH; Enid, and Fort Cobb, OK; Chillicothe, Halfway, and Lubbock, TX; Orange and Petersburg, VA; St. Albans, VT; and Torrington, WY.

Results

The "percentage of test average" yield calculation is included in this year's results. This relative yield calculation allows for some comparison of performance across environments. Entries yielding more than 100 percent of the test average across multiple locations merit some consideration. Varieties Baldur, Sumner, and Wichita were used as check comparisons. Regional summary tables were created with data from 2005 to 2010.

Overall yields were greater than those from 2008-2009 and were generally above average

in the southern Great Plains. Twenty harvested locations averaged greater than 2,000 lb/acre. Of the six locations averaging greater than 3,000 lb/acre, five were dryland locations.

Variety Selection

Winter hardiness is an important trait to consider when selecting a winter canola variety. This trait has been improved over the past several years, but variability still exists where differential winterkill occurs. Winter canola varieties should show consistent survival across multiple locations before commercialization. Other traits to consider when selecting a variety include glyphosate resistance, tolerance to carryover from sulfonylurea herbicides, maturity, disease tolerance, and yield potential. The commercially available winter canola varieties and hybrids included in these trials are tolerant to the blackleg fungus (Table 36).

Acknowledgments

This work was funded in part by the National Canola Research Program, United States Department of Agriculture – National Institute of Food and Agriculture, Oklahoma Agricultural Experiment Station, and Kansas Agricultural Experiment Station. Assistant scientist Scott Dooley and student workers Katherine Hill and Tyler Link assisted with planning, seed packaging, planting, harvest, and data preparation. Dr. Nurhan Dunford and her staff performed total protein and oil analyses. Sincere appreciation is expressed to all participating researchers and seed suppliers who have a vested interest in expanding winter canola production across the United States.

Auburn, Alabama

Dennis Delaney Auburn University

Planted: 10/12/2009 at 5 lb/a in 7-in. rows

Harvested: 5/28 to 6/3/2010 Herbicides: 1 pt/a Treflan

Insecticides: None Irrigation: None Previous Crop: Sweet Corn

Soil Test: P=81 ppm, K=185 ppm, and pH=6.6 Fertilizer: 30-0-0 lb N-P-K fertilizer in fall

60-0-0 lb N-P-K fertilizer in spring

Soil Type: Compass loamy sand

Elevation: 220 ft Latitude: 32° 25'N

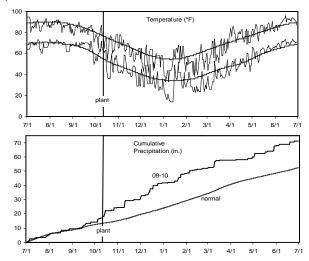


Table 1. Results for the 2010 National Winter Canola Variety Trial at Auburn, AL

				Yield (% of				Plant		Test		
Name		Yield (Ik	o/a)	test avg.)	Win	ter Survi	val (%)	Height	Moisture	Weight	Protein	Oil
	2010	2009	2-Yr.	2010	2010	2009	2-Yr.	(in.)	(%)	(lb/bu)	(%)	(%)
Alabama A&M	Univers	sity										
AAMU-18-07	2333			70	100				10.7	51.5	25.3	43.9
AAMU-33-07	2955			89	100				12.7	51.6	25.3	43.3
Croplan Genet	ics											
HyClass154W	3282			99	97				13.3	50.9	25.6	42.2
DL Seeds Inc.												
Baldur	2811			85	97				13.4	51.9	23.8	44.2
Dimension	3512			106	100				12.2	51.4	23.1	46.2
Dynastie	2995			90	97				13.5	52.0	22.6	44.7
Flash	3267			98	100				13.7	51.7	23.1	45.8
Safran	3952			119	100				15.3	51.3	23.2	44.5
Sitro	3522			106	100				11.4	52.4	23.2	44.8
Visby	2887			87	97				14.3	50.6	22.9	44.8
Kansas State	Jniversi	ity										
Wichita	2350			71	97				11.4	51.7	25.6	43.9
MOMONT												
Chrome	4466			134	100				13.1	51.2	23.2	45.5
Hybristar	2941			89	100				15.6	51.3	24.0	44.8
Hybrisurf	4449			134	100				13.6	50.8	22.8	46.0
Kadore	3479			105	97				14.0	51.1	23.6	42.9
MH06E10	3771			113	100				12.8	52.1	23.3	44.9
MH06E11	3752			113	100				12.1	51.8	23.1	44.9
MH06E4	3702			111	100				12.7	51.5	24.0	44.6
MH905492	3187			96	100				11.7	51.3	24.2	45.3
Virginia State	Univers	ity										
Virginia	2832			85	100				12.8	50.9	25.3	43.4
Mean	3322				99				13.0	51.5	23.8	44.5
CV	15				3				9.5	0.6	1.6	0.9
LSD (0.05)	815				NS				2.0	0.5	0.8	0.9

Meridianville, Alabama

Ernst Cebert

Alabama A&M University

Planted: 9/25/2009 at 6 lb/a in 7-in. rows

Harvested: 6/4 to 6/16/2010
Herbicides: Trifluralin
Insecticides: None
Irrigation: None
Previous Crop: NA
Soil Test: NA

Fertilizer: 6.5-6.5-6.5 lb N-P-K fertilizer in fall

135-0-0 lb N-P-K fertilizer in spring

Soil Type: Decatur silty clay loam

Elevation: 624 ft Latitude: 34° 35'N

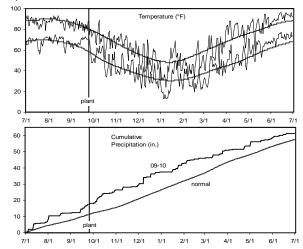


Table 2. Results for the 2010 National Winter Canola Variety Trial at Meridianville, AL

				Yield (% of				Plant		Test		
Name		Yield (lb	o/a)	test avg.)	Win	ter Survi	ival (%)	Height	Moisture	Weight	Protein	Oil
	2010	2009	2-Yr.	2010	2010	2009	2-Yr.	(in.)	(%)	(lb/bu)	(%)	(%)
Alabama A&M	Univers	sity										
AAMU-18-07	2733	1200	1967	152	92	92	92	53	8.2		25.8	43.6
AAMU-33-07	1867	2422	2144	104	93	100	97	52	8.0		27.5	42.3
Croplan Genet	ics											
HyClass110W	1331	1651	1491	74	88	98	93	48	8.6		28.7	41.3
HyClass115W	1812	1604	1708	101	92	96	94	45	8.0		28.6	41.7
HyClass154W	2198	1533	1866	122	88	98	93	54	8.8		28.6	40.9
DEKALB												
DKW41-10	1088	1627	1358	61	85	98	92	52	7.9		32.6	39.7
DKW46-15	1266	1865	1566	71	87	99	93	42	8.3		27.5	43.7
DKW47-15	1146	1411	1278	64	83	95	89	55	8.1		29.8	41.3
DL Seeds Inc.												
Baldur	1766	1311	1539	98	92	94	93	45	8.5		27.3	42.6
Dimension	1687	1440	1563	94	83	93	88	53	8.3		27.3	43.4
Dynastie	2553			142	98			39	8.4		26.4	43.7
Flash	1788	1985	1887	100	90	95	93	37	8.6		25.5	44.1
Safran	1888	2714	2301	105	92	98	95	42	8.4		26.6	43.9
Sitro	2484	2017	2251	138	97	98	97	45	7.8		26.8	42.3
Visby	1489	2004	1747	83	88	83	86	58	7.8		27.4	42.1
High Plains Cr	op Deve	elopmen	t									
HPX-501	2058	2236	2147	115	90	100	95	47	7.7		28.7	41.8
HPX-6271	1150	2260	1705	64	88	99	94	46	8.8		29.3	41.5
HPX-7019	1913			107	92			53	8.7		28.0	42.8
HPX-7127	1775			99	90			49	8.0		28.2	41.7
HPX-7228	1980			110	92			52	8.6		27.8	41.5
HPX-7341	1472			82	90			52	8.4		29.0	41.4
Kansas State I	Jniversi	ity										
Kiowa	1508	1493	1500	84	85	100	93	51	8.2		28.4	41.5
KS3254	1852	1883	1867	103	90	100	95	47	7.8		26.2	42.7
KS4426	1505			84	90			56	9.0		25.9	43.3
KS4475	1869			104	90			45	8.4		28.3	42.0
Riley	2290	1994	2142	128	93	100	97	50	8.1		28.4	42.0
Sumner	1619	1865	1742	90	90	100	95	46	8.3		28.1	42.0
Wichita	1767	1978	1873	98	92	100	96	48	8.7		29.8	40.6
MOMONT												
Chrome	2474			138	93			44	8.3		25.4	43.8
Hybristar	2132	1878	2005	119	88	99	94	47	8.0		28.2	42.6
Hybrisurf	1319	1921	1620	73	87	98	92	46	8.6		28.5	42.1
Kadore	2155	1958	2056	120	88	98	93	51	9.0		25.7	42.6
MH06E10	2360			131	93			53	8.2		26.2	43.4
MH06E11	2090			116	92			33	8.4		28.6	41.7
MH06E4	1981			110	85			49	8.8		28.2	42.2
MH905492	1743			97	88			36	8.5		30.0	41.4

Table 2. Results for the 2010 National Winter Canola Variety Trial at Meridianville, AL

				Yield (% of				Plant		Test		
Name		Yield (Ik	o/a)	test avg.)	Win	ter Surv	ival (%)	Height	Moisture	Weight	Protein	Oil
	2010	2009	2-Yr.	2010	2010	2009	2-Yr.	(in.)	(%)	(lb/bu)	(%)	(%)
Southern Illino	ois Univ	ersity										
KSIU331	1201			67	87			44	8.6		28.5	42.0
University of A	Arkansa	S										
ARC00005-2	1573	1725	1649	88	90	99	95	54	8.3		26.8	43.2
ARC00024-2	1621			90	92			50	8.3		27.7	41.4
ARC2189-2	1142	1989	1566	64	85	97	91	47	8.7		29.0	40.9
ARC99009-1	1730			96	90			52	8.3		26.6	42.7
Virginia State	Univers	ity										
Virginia	2032	1497	1765	113	92	94	93	51	8.5		26.0	43.5
Mean	1795	1856			90	98		48	8.4		27.8	42.3
CV	30	23			5	3		18	6.6		5.3	2.4
LSD (0.05)	862	701			NS	5		NS	NS		3.0	2.0

Griffin, Georgia

Don Day, Mitch Gilmer, John Gassett, and Gary Ware University of Georgia at Griffin

10/20/2009 at 5 lb/a in 7-in. rows Planted:

7/9/2010 Harvested: Herbicides: Poast Insecticides: None Irrigation: None Previous Crop: Wheat

Soil Test: P=Medium, K=High, and pH=5.9 Fertilizer: 50-100-150 lb N-P-K fertilizer in fall 130-0-0 lb N-P-K fertilizer in spring

Soil Type: Cecil sandy loam

Elevation: 924 ft Latitude: 33° 16'N

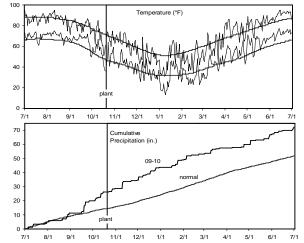


Table 3. Results for the 2010 National Winter Canola Variety Trial at Griffin, GA

Table 3. Result				Yield (% of			•	Plant		Test		
Name		Yield (It)/a)	test avg.)	Wint	er Surv	ival (%)	Height	Moisture	Weight	Protein	Oil
	2010	2009	2-Yr.	2010	2010	2009	2-Yr.	(in.)	(%)	(lb/bu)	(%)	(%)
Alabama A&M	Univers	sity										
AAMU-18-07	2683	2191	2437	82				52	8.5	50.2	24.4	44.6
AAMU-33-07	3223	2456	2840	98				52	8.8	51.0	24.7	43.7
Croplan Genet	ics											
HyClass110W	3200	2024	2612	98				52	8.4	50.2	24.8	43.9
HyClass115W	2834	2224	2529	87				52	8.7	50.6	26.0	43.6
HyClass154W	3038	2674	2856	93				57	9.5	50.7	25.2	43.4
DEKALB												
DKW41-10	2512	1924	2218	77				48	8.6	51.9	28.0	41.5
DKW46-15	2858	2129	2493	87				48	8.8	50.9	23.7	45.9
DKW47-15	3023	2143	2583	92				62	8.7	50.8	26.6	43.0
DL Seeds Inc.												
Baldur	3586	2457	3022	109				54	9.1	51.2	22.9	44.6
Dimension	3026	2490	2758	92				58	9.2	50.3	22.7	46.5
Dynastie	3839			117				50	9.1	50.8	22.2	45.6
Flash	4037	2736	3386	123				56	9.1	50.6	23.4	45.6
Safran	3554	2745	3150	109				53	9.4	50.8	24.2	44.3
Sitro	4077	2487	3282	124				54	8.6	51.2	22.9	45.1
Visby	3264	2086	2675	100				56	8.5	50.6	23.7	43.8
High Plains Cr	op Deve	elopmen	t									
HPX-501	2564	2376	2470	78				54	8.9	49.8	25.3	44.3
HPX-6271	3212	2266	2739	98				55	9.0	51.3	26.0	43.3
HPX-7019	2901			89				55	8.4	51.3	25.4	43.9
HPX-7127	3258			99				52	9.3	50.4	25.4	44.2
HPX-7228	3720			114				54	8.9	52.4	24.9	43.3
HPX-7341	2939			90				50	8.6	51.3	25.6	43.8
Kansas State I	Jniversi	ity										
Kiowa	3000	2273	2636	92				53	9.6	50.7	24.9	43.1
KS4022	2442	2284	2363	75				51	9.5	47.1	27.6	42.1
KS4426	2855			87				57	8.6	50.8	23.5	45.6
KS4475	3523			108				57	9.0	51.5	26.1	43.0
Riley	3427	2017	2722	105				55	8.9	51.3	25.3	44.0
Sumner	2930	2031	2481	89				50	9.3	51.4	25.7	44.3
Wichita	3197	1982	2590	98				53	8.4	51.4	24.8	44.1
MOMONT												
Chrome	3903			119				53	8.9	51.1	22.3	46.3
Hybristar	3618	2363	2991	110				59	8.5	51.1	23.4	45.4
Hybrisurf	4341	1991	3166	133				57	9.0	50.6	23.0	45.7
Kadore	3482	2403	2943	106				47	8.9	49.7	24.2	43.1
MH06E10	3706			113				58	8.7	51.4	23.1	44.8
MH06E11	3874			118				58	8.3	51.4	21.8	46.0
MH06E4	3325			102				59	8.6	50.4	23.0	45.2
MH905492	3343			102				58	8.6	50.3	24.5	45.1

Table 3. Results for the 2010 National Winter Canola Variety Trial at Griffin, GA

				Yield (% of				Plant		Test		
Name		Yield (lb	o/a)	test avg.)	Win	ter Surv	ival (%)	Height	Moisture	Weight	Protein	Oil
	2010	2009	2-Yr.	2010	2010	2009	2-Yr.	(in.)	(%)	(lb/bu)	(%)	(%)
Southern Illino	ois Univ	ersity										
KSIU331	3549			108				59	8.4	50.9	24.9	44.5
University of A	Arkansa	s										
ARC00005-2	3104	2364	2734	95				59	9.6	50.7	25.0	42.9
ARC00024-2	3430	2213	2821	105				62	8.6	51.4	24.7	43.5
ARC2189-2	2985	2275	2630	91				59	9.6	50.3	25.5	43.6
ARC99009-1	2961			90				58	8.8	50.8	25.0	44.2
Virginia State	Univers	ity										
Virginia	3223	2465	2844	98				49	8.6	50.5	24.7	43.8
Mean	3275	2280	2778					55	8.9	50.8	24.5	44.3
CV	14	15	14					7	6.4	2.2	3.2	1.4
LSD (0.05)	720	543	632					6	NS	NS	1.6	1.3

Jackson Springs, North Carolina

Kim Tungate

North Carolina State University

Planted: 10/7/2009 at 5 lb/a in 8-in. rows

Harvested: 6/7/2010 Herbicides: Poast Insecticides: None Irrigation: None Previous Crop: Fallow

Soil Test: P=47 ppm, K=56 ppm, and pH=6.9 Fertilizer: 27-0-0 lb N-P-K fertilizer in fall

80-50-0-26 lb N-P-K-S fertilizer in spring

Elevation: 600 ft Latitude: 35° 11'N

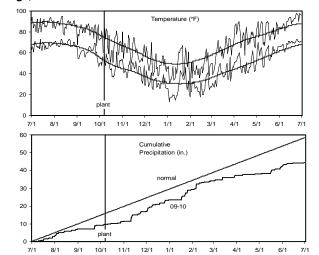


Table 4. Results for the 2010 National Winter Canola Variety Trial at Jackson Springs, NC

				Yield (% of				Plant		Test		
Name		Yield (lb	/a)	test avg.)	Win	ter Survi	ival (%)	Height	Moisture	Weight	Protein	Oil
	2010	2009	2-Yr.	2010	2010	2009	2-Yr.	(in.)	(%)	(lb/bu)	(%)	(%)
Croplan Genet	ics											
Hyclass154W	2140			98				47			25.2	41.8
DL Seeds Inc.												
Baldur	2101			96				45			24.6	42.7
Dimension	2371			109				49			23.4	44.9
Dynastie	2171			100				44			23.4	42.6
Flash	2369			109				48			25.3	42.0
Safran	2282			105				46			25.9	40.5
Sitro	2457			113				51			24.0	43.1
Visby	2566			118				48			25.0	41.6
Kansas State U	Jniversi	ty										
Wichita	2203			101				44			25.9	41.8
MOMONT												
Hybristar	2254			103				47			24.4	43.8
Hybrisurf	2528			116				46			24.0	44.2
Kadore	1447			66				39			25.4	39.9
University of A	rkansa	s										
ARC00005-2	2063			95				42			24.8	42.4
ARC00024-2	2030			93				43			25.3	42.0
ARC2189-2	1789			82				44			26.1	41.2
ARC99009-1	1930			89				44			25.7	41.9
Mean	2180							46			24.9	42.3
CV	18							9			4.4	3.0
LSD (0.05)	NS							NS			NS	NS

Williamsdale, North Carolina

Kim Tungate

North Carolina State University

Planted: 10/20/2009 at 5 lb/a in 8-in. rows

Harvested: 6/9/2010
Herbicides: Poast
Insecticides: None
Irrigation: None
Previous Crop: Fallow

Soil Test: P=349 ppm, K=175 ppm, and pH=6.1 Fertilizer: 27-0-0 lb N-P-K fertilizer in fall

80-0-0-26 lb N-P-K-S fertilizer in spring

Soil Type: Goldsboro loamy sand

Elevation: 148 ft Latitude: 34° 45'N

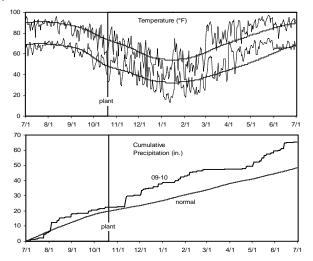


Table 5. Results for the 2010 National Winter Canola Variety Trial at Williamsdale, NC

				Yield (% of				Plant		Test		
Name		Yield (II	o/a)	test avg.)	Win	ter Surv	ival (%)	Height	Moisture	Weight	Protein	Oil
	2010	2009	2-Yr.	2010	2010	2009	2-Yr.	(in.)	(%)	(lb/bu)	(%)	(%)
Croplan Genet	ics											
HyClass154W	1705			94				42			27.8	40.4
DL Seeds Inc.												
Baldur	1663			91				41			26.3	41.9
Dimension	2295			126				49			26.0	43.2
Dynastie	1840			101				41			25.5	42.7
Flash	1330			73				45			26.9	41.8
Safran	1814			100				43			26.2	41.9
Sitro	2163			119				46			26.5	41.4
Visby	2301			126				46			26.9	41.1
Kansas State I	Jniversi	ity										
Wichita	1822			100				43			28.0	41.3
MOMONT												
Hybristar	1701			94				45			26.9	42.2
Hybrisurf	1704			94				44			26.3	42.5
Kadore	1636			90				39			26.3	41.2
University of A	rkansa	s										
ARC00005-2	1780			98				44			27.5	41.0
ARC00024-2	1836			101				51			27.6	40.4
ARC2189-2	1860			102				50			27.4	40.2
ARC99009-1	1784			98				41			26.8	42.0
Mean	1819							44			26.8	41.6
CV	19							12			2.8	1.8
LSD (0.05)	NS							NS			NS	1.6

Orange, Virginia

Dave Starner Virginia Tech University

Planted: 9/16/2009 at 5 lb/a in 7-in. rows

Harvested: 6/10/2010 Herbicides: 1 pt/a Trifluralin

Insecticides: None Irrigation: None Previous Crop: Fallow

Soil Test: P=High, K=Very High, and pH=6.8 Fertilizer: 25-118-0 lb N-P-K fertilizer in fall

60-0-0 lb N-P-K fertilizer in spring

Soil Type: Davidson clay loam

Elevation: 500 ft Latitude: 38° 13'N

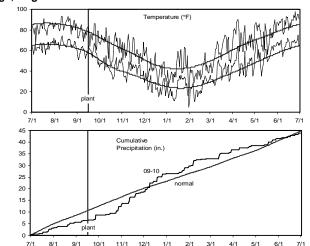


Table 6. Results for the 2010 National W	inter Canola Variety Trial at Orange, VA
--	--

				Yield (% of				Plant		Test		
Name		Yield (lb	o/a)	test avg.)	Win	ter Survi	val (%)	Height	Moisture	Weight	Protein	Oil
	2010	2009	2-Yr.	2010	2010	2009	2-Yr.	(in.)	(%)	(lb/bu)	(%)	(%)
Alabama A&M	Univers	sity										
AAMU-18-07	2916	514	1715	97	93			53	6.7	48.4	25.0	43.5
AAMU-33-07	3088	768	1928	103	98			56	9.5	48.8	25.9	42.4
Croplan Genet	ics											
HyClass110W	3029	726	1877	101	95			56	7.4	48.8	26.5	41.9
HyClass115W	2616	900	1758	87	96			57	7.6	51.4	26.2	42.6
HyClass154W	2815	1282	2048	94	87			62	10.9	48.0	26.4	41.5
DEKALB												
DKW41-10	2810	750	1780	94	95			50	7.4	50.9	28.3	41.1
DKW46-15	2874	721	1797	96	96			56	6.1	49.0	25.1	44.7
DKW47-15	2603	995	1799	87	95			62	8.1	47.7	26.4	42.5
DL Seeds Inc.												
Baldur	3144	1007	2076	105	96			61	10.0	50.0	24.2	43.9
Dimension	3200	891	2045	107	98			61	12.8	48.6	23.1	45.8
Dynastie	3062			102	98			58	10.8	49.8	22.9	44.7
Flash	2127	1509	1818	71	95			62	15.7	48.4	24.2	44.1
Safran	3225	1628	2426	108	99			60	12.4	50.0	24.1	43.9
Sitro	2827	1788	2307	94	95			59	10.8	49.9	23.5	44.2
Visby	3438	1268	2353	115	96			59	11.4	48.8	24.1	43.3
High Plains Cr	op Deve	elopmen	t									
HPX-501	2724	1566	2145	91	99			63	7.4	49.3	26.5	42.6
HPX-6271	2875	1013	1944	96	94			57	8.0	49.2	25.4	43.2
HPX-7019	3016			101	95			60	7.8	49.7	25.5	43.1
HPX-7127	2920			98	93			64	10.3	47.9	25.0	43.9
HPX-7228	3238			108	94			57	7.9	50.9	24.3	43.4
HPX-7341	3113			104	96			61	8.0	50.1	26.1	42.3
Kansas State l	Jniversi	ity										
Kiowa	2746	1132	1939	92	95			64	10.0	47.5	26.1	41.2
KS4022	2435	642	1538	81	96			60	11.0	48.2	25.6	42.6
KS4426	2875			96	93			62	11.2	48.7	24.6	43.7
KS4475	2785			93	95			61	10.3	49.1	25.8	42.7
Riley	2913	1061	1987	97	88			58	8.7	49.4	24.8	43.8
Sumner	2970	931	1950	99	95			57	7.1	50.7	26.0	43.0
Wichita	2960	1080	2020	99	96			59	7.7	50.2	25.5	43.1
MOMONT												
Chrome	3266			109	99			60	12.7	48.9	23.6	44.0
Hybristar	3028	1090	2059	101	98			61	12.2	48.5	24.7	43.8
Hybrisurf	3110	914	2012	104	98			59	11.6	48.9	23.5	44.8
Kadore	3274	1514	2394	109	96			52	10.8	49.7	24.5	42.9
MH06E10	3442			115	91			61	11.6	48.7	24.1	43.3
MH06E11	3716			124	88			62	9.0	49.8	23.9	44.3
MH06E4	3778			126	98			61	10.0	48.9	24.4	44.1
MH905492	3196			107	95			57	9.1	49.2	25.9	43.7

Table 6. Results for the 2010 National Winter Canola Variety Trial at Orange, VA

				Yield (% of			J • ,	Plant		Test		
Name		Yield (lb	/a)	test avg.)	Win	ter Surv	ival (%)	Height	Moisture	Weight	Protein	Oil
	2010	2009	2-Yr.	2010	2010	2009	2-Yr.	(in.)	(%)	(lb/bu)	(%)	(%)
Southern Illino	ois Univ	ersity										
KSIU331	2866			96	98			62	10.6	48.7	25.6	43.2
University of A	Arkansa	s										
ARC00005-2	2804	1198	2001	94	98			63	9.5	48.7	25.0	43.1
ARC00024-2	2925	1131	2028	98	98			66	10.1	48.0	24.8	42.7
ARC2189-2	2700	1378	2039	90	98			65	9.5	47.0	25.7	42.4
ARC99009-1	3152			105	99			62	8.6	49.3	25.7	42.9
Virginia State	Univers	ity										
Virginia	3112	599	1856	104	98			54	8.7	48.7	25.4	43.1
Mean	2993	1095			95			59	9.7	49.1	25.1	43.3
CV	9	26			4			3	12.8	1.9	2.6	1.1
LSD (0.05)	421	455			NS			3	2.0	1.5	1.3	1.0

Petersburg, Virginia

Harbans Bhardwaj Virginia State University

Planted: 9/24/2009 at 5 lb/a in 15-in. rows

Harvested: 6/21/2010
Herbicides: 1.5 pt/a Treflan
Insecticides: 3 oz/a Karate
Irrigation: None

Irrigation: None
Previous Crop: Fallow

Soil Test: P=High, K=Medium, and pH=6.2 Fertilizer: 100-100-100 lb N-P-K fertilizer in spring

Soil Type: Abell sandy loam

Elevation: 134 ft Latitude: 37° 15'N

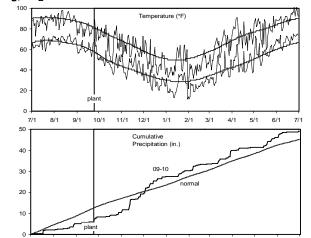
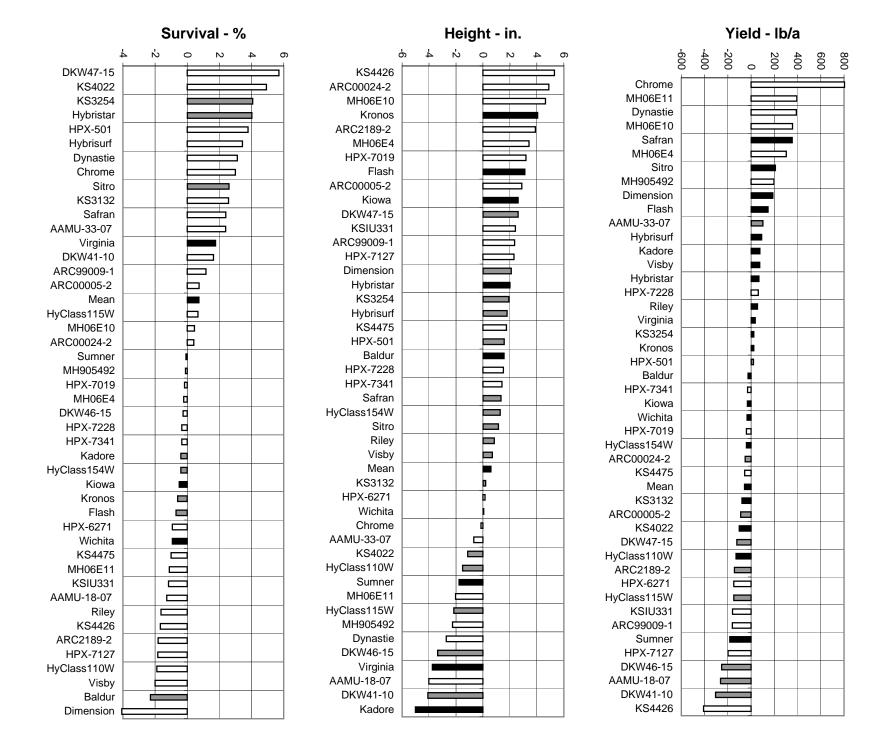


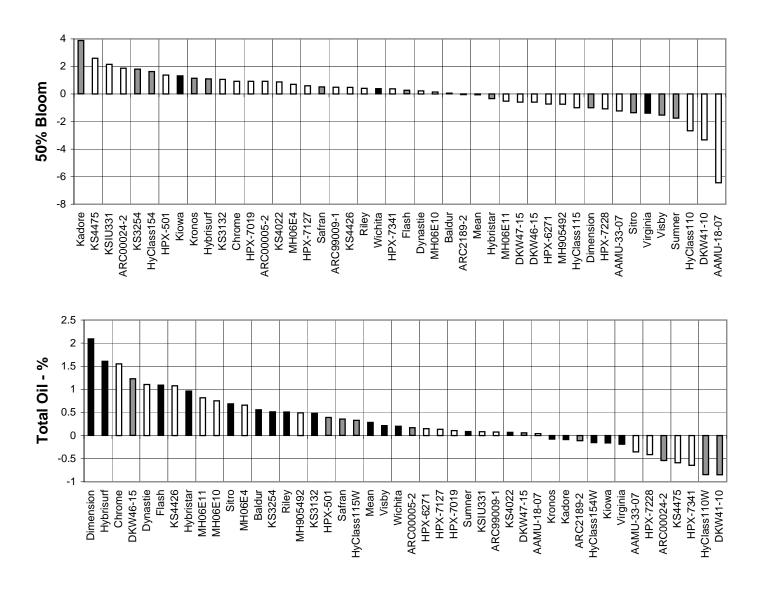
Table 7. Results for the 2010 National Winter Canola Variety Trial at Petersburg, VA

				Yield (% of				Plant		Test		
Name		Yield (lb		test avg.)		ter Surv	ival (%)	Height	Moisture	Weight	Protein	Oil
	2010	2009	2-Yr.	2010	2010	2009	2-Yr.	(in.)	(%)	(lb/bu)	(%)	(%)
Alabama A&M	Univer	sity										
AAMU-18-07	522	1153	838	53								
AAMU-33-07	675	1405	1040	69								
Croplan Genet	ics											
HyClass110W	480	987	734	49								
HyClass115W	905	1470	1187	93								
HyClass154W	697	1493	1095	71								
DEKALB												
DKW41-10	1142	1081	1112	117								
DKW46-15	1011	1146	1078	103								
DKW47-15	604	1444	1024	62								
DL Seeds Inc.												
Baldur	880	1130	1005	90								
Dimension	972	1054	1013	99								
Dynastie	2007			205								
Flash	1203	1816	1509	123								
Safran	1305	2044	1675	133								
Sitro	1242	1446	1344	127								
Visby	780	1447	1114	80								
High Plains Cr	op Dev	elopmen	t									
HPX-501	1390	1555	1473	142								
HPX-6271	467	1191	829	48								
HPX-7019	1270			130								
HPX-7127	511			52								
HPX-7228	569			58								
HPX-7341	1616			165								
Kansas State I		itv										
Kiowa	1854	1203	1529	190								
KS4022	1796	1165	1480	184								
KS4426	389			40								
KS4475	865			88								
Riley	872	1205	1039	89								
Sumner	1632	941	1287	167								
Wichita	1324	778	1051	135								
MOMONT				.00								
Chrome	1750			179								
Hybristar	1149	1503	1326	118								
Hybrisurf	775	1257	1016	79								
Kadore	402	1702	1052	41								
MH06E10	348			36								
MH06E11	378			39								
MH06E4	569			58								
MH905492	1358			139								
1VII 1300432	1336			100								

Table 7. Results for the 2010 National Winter Canola Variety Trial at Petersburg, VA

				Yield (% of				Plant		Test		
Name		Yield (lb	/a)	test avg.)	Win	ter Surv	ival (%)	Height	Moisture	Weight	Protein	Oil
	2010	2009	2-Yr.	2010	2010	2009	2-Yr.	(in.)	(%)	(lb/bu)	(%)	(%)
Southern Illino	ois Unive	ersity										
KSIU331	1007			103								
University of A	Arkansa	S										
ARC00005-2	645	1281	963	66								
ARC00024-2	862	1096	979	88								
ARC2189-2	743	1013	878	76								
ARC99009-1	627			64								
Virginia State	Univers	ity										
Virginia	1458	1661	1559	149								
Mean	977	1295										
CV	25	24										
LSD (0.05)	403	506										





Note: Values are 6-year moving averages of the differences between each cultivar and the mean of Baldur, Sumner, and Wichita for yield (lb/a), winter survival (%), plant height (in.), 50% bloom date (days), and total oil content (%). The number of observations for each trait is represented by the different colored bars (shown at right).

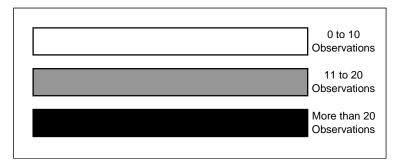


Figure 1. Southeast Winter Canola Summary, 2005-2010 (continued).

Belleville, Illinois

Michael Schmidt and Cathy Schmidt Southern Illinois University

Planted: 9/20/2009 at 6 lb/a in 7.5-in. rows

Herbicides: 1.5 pt/a Treflan

Insecticides: None Irrigation: None

Previous Crop: P=84 ppm, K=304 ppm, and pH=6.6

Soil Test: NA

Fertilizer: 0-25-25 lb N-P-K fertilizer in fall

95-0-0 lb N-P-K fertilizer in spring

Soil Type: Winfield silt loam

Elevation: 415 ft Latitude: 37° 47'N

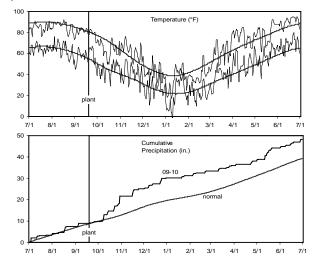


Table 8. Results for the 2010 National Winter Canola Variety Trial at Belleville, IL

				Yield (% of				Plant		Test		
Name		Yield (lb		test avg.)	Wint	er Survi	val (%)		Moisture	Weight	Protein	Oil
	2010	2009	2-Yr.	2010	2010	2009	2-Yr.	(in.)	(%)	(lb/bu)	(%)	(%)
Alabama A&M	Univers	sity										
AAMU-18-07	3243			79	100			49	9.1	48.3	23.0	45.0
AAMU-33-07	3057			75	100			50	10.7	48.5	23.6	44.4
DL Seeds Inc.												
Baldur	4578			112	100			58	12.3	46.7	21.7	46.1
Dimension	3720			91	100			52	10.3	48.0	22.2	45.6
Dynastie	4361			107	100			55	11.4	48.3	23.7	45.4
Flash	4795			117	100			59	12.9	46.4	22.0	45.9
Safran	3843			94	100			54	11.7	49.1	20.9	47.7
Sitro	4894			120	100			54	10.5	48.9	22.1	46.0
Visby	4332			106	100			52	10.5	48.1	22.8	45.8
High Plains Cr	op Deve	elopmen	t									
HPX-501	3355			82	100			54	9.2	49.9	22.4	45.7
HPX-6271	4405			108	100			52	10.6	47.7	22.5	45.5
HPX-7019	3976			97	100			53	10.2	49.3	22.9	45.0
HPX-7127	4101			100	100			54	11.5	48.0	23.1	45.3
HPX-7228	3178			78	87			52	10.2	48.0	22.6	44.7
HPX-7341	3810			93	100			54	9.5	50.1	22.5	44.7
Kansas State	Universi	ty										
Kiowa	4229			103	100			55	11.7	48.5	21.7	46.1
KS3254	4332			106	100			57	10.8	47.5	22.2	46.1
KS4426	3939			96	100			56	12.9	48.4	21.1	46.6
KS4475	4242			104	100			55	12.6	49.3	21.8	45.6
Riley	3279			80	100			53	9.8	45.6	22.4	46.0
Sumner	3789			93	98			53	9.8	50.3	22.4	45.5
Wichita	3510			86	100			52	10.4	48.0	22.4	45.6
MOMONT												
Chrome	4732			116	100			55	10.2	48.6	23.5	45.1
Hybristar	4555			111	100			55	13.3	44.0	23.5	44.7
Hybrisurf	4076			100	100			53	12.0	48.8	23.9	45.0
Kadore	4748			116	100			50	11.9	48.5	21.6	46.3
MH06E10	4453			109	87			57	13.1	48.6	22.2	45.8
MH06E11	4824			118	100			58	10.4	47.6	22.2	45.3
MH06E4	4674			114	93			57	11.1	47.4	23.5	45.1
MH905492	2540			62	100			53	9.2	50.4	-	-
Southern Illino		ersity							0.2			
KSIU331	4199			103	95			57	11.9	47.0	22.1	45.6
University of A		S										
ARC00005-2	4865			119	100			56	11.4	49.4	22.8	45.5
ARC00024-2	4107			100	100			56	14.9	45.6	22.8	46.0
ARC2189-2	4282			105	100			55	11.0	47.6	21.9	46.4
ARC99009-1	4063			99	100			55	11.6	46.6	22.9	44.6
7.11.000000-1	7000			55	100			55	11.0	∓ 0.0	22.0	77.0

Table 8. Results for the 2010 National Winter Canola Variety Trial at Belleville, IL

				Yield (% of				Plant		Test		
Name		Yield (lb	/a)	test avg.)	Win	ter Surv	ival (%)	Height	Moisture	Weight	Protein	Oil
	2010	2009	2-Yr.	2010	2010	2009	2-Yr.	(in.)	(%)	(lb/bu)	(%)	(%)
Virginia State	Univers	ity										
Virginia	4267			104	100			48	9.8	47.7	22.6	45.3
Mean	4093				99			54	11.1	48.1	22.5	45.6
CV	17				6			4	11.4	5.6	3.7	1.4
LSD (0.05)	1106				NS			4	2.1	NS	NS	1.4

Carbondale, Illinois

Michael Schmidt and Cathy Schmidt Southern Illinois University

9/19/2009 at 6 lb/a in 7.5-in. rows Planted:

6/15/2010 Harvested: Herbicides: 1.5 pt/a Treflan

Insecticides: None Irrigation: None Previous Crop: Silage corn Soil Test:

Fertilizer: 27-96-150 lb N-P-K fertilizer in fall

95-0-0 lb N-P-K fertilizer in spring

Elevation: 400 ft Latitude: 38° 30'N

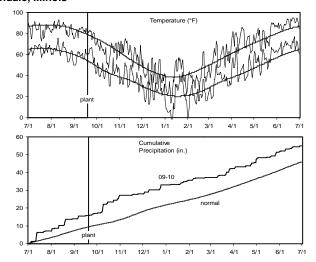


Table 9. Results for the 2010 National Winter Canola Variety Trial at Carbondale, IL

				Yield (% of			Carbonu	Plant		Test		
Name		Yield (II	o/a)	test avg.)		er Surv	ival (%)	Height	Moisture	Weight	Protein	Oil
	2010	2009	2-Yr.	2010	2010	2009	2-Yr.	(in.)	(%)	(lb/bu)	(%)	(%)
Alabama A&M	Univers	sity						` '	· · ·		` '	•
AAMU-18-07	1595			68				42	7.7	51.0	21.5	46.9
AAMU-33-07	2191			93				42	7.7	50.4	21.5	46.4
DL Seeds Inc.												
Baldur	1637			70				50	7.8	52.2	21.6	46.0
Dimension	2056			88				43	7.3	50.8	20.9	48.3
Dynastie	2744			117				43	7.6	51.1	20.9	46.8
Flash	2587			110				45	7.0	51.3	22.1	46.0
Safran	4002			171				50	7.5	51.4	22.1	46.1
Sitro	2600			111				46	7.6	52.0	20.6	46.6
Visbv	2520			108				44	7.0	51.5	20.7	46.6
High Plains Cr	op Deve	elopmen	nt						-			
HPX-501	2361			101				47	7.5	51.1	22.6	45.9
HPX-6271	2275			97				42	7.4	51.7	21.9	46.9
HPX-7019	2166			92				45	7.2	52.3	22.2	46.5
HPX-7127	2293			98				45	7.5	51.5	22.0	45.8
HPX-7228	1834			78				44	7.3	52.7	22.6	45.5
HPX-7341	2058			88				42	8.1	51.0	22.8	46.0
Kansas State I		tv										
Kiowa	1816			77				44	7.5	51.3	21.4	46.1
KS3254	2497			107				47	7.6	51.8	21.9	46.3
KS4426	2824			120				48	7.5	50.9	22.7	45.9
KS4475	2665			114				49	7.5	50.7	22.0	46.0
Riley	2547			109				44	7.3	50.9	22.0	46.2
Sumner	2562			109				45	7.3	52.4	23.1	45.8
Wichita	1939			83				44	7.6	50.6	22.5	46.1
MOMONT	1000							• • • • • • • • • • • • • • • • • • • •	7.0	00.0		10.1
Chrome	3216			137				45	7.4	51.5	21.6	46.3
Hybristar	1814			77				46	7.3	52.4	23.3	44.4
Hybrisurf	1646			70				42	7.2	49.7	22.1	46.3
Kadore	2538			108				42	7.5	51.6	22.1	45.4
MH06E10	2509			107				44	7.5	52.2	21.1	46.2
MH06E11	2414			103				45	7.2	51.8	21.3	46.4
MH06E4	2824			120				48	7.1	51.3	20.8	46.9
MH905492	1250			53				43	7.8	51.4	22.6	46.1
Southern Illino								-10	7.0	01.4	22.0	70.1
KSIU331	2421			103				46	7.4	51.0	21.7	46.5
University of A								10		57.0		. 5.5
ARC00005-2	2685			115				43	7.6	51.0	21.8	45.4
ARC00003 2	2399			102				51	7.7	51.1	23.7	44.9
ARC2189-2	2656			113				48	7.7	50.6	21.6	46.2
ARC99009-1	1884			80				43	7.6	50.7	22.5	46.0

Table 9. Results for the 2010 National Winter Canola Variety Trial at Carbondale, IL

				Yield (% of				Plant		Test		
Name		Yield (lb	/a)	test avg.)	Win	ter Survi	ival (%)	Height	Moisture	Weight	Protein	Oil
	2010	2009	2-Yr.	2010	2010	2009	2-Yr.	(in.)	(%)	(lb/bu)	(%)	(%)
Virginia State	Univers	ity										
Virginia	2365			101				43	7.3	50.9	21.1	46.6
Mean	2344							45	7.4	51.4	21.9	46.2
CV	18							10	4.1	1.8	3.8	1.6
LSD (0.05)	675							NS	NS	NS	NS	NS

Monmouth, Illinois

Vince Davis University of Illinois

Planted: 9/11/2009 at 5 lb/a in 7-in. rows

Harvested: 6/29/2010

Herbicides: 12 oz/a Select Max

Insecticides: None Irrigation: None Previous Crop: Wheat Soil Test: NA

Fertilizer: 30-0-0 lb N-P-K fertilizer in fall

80-0-0 lb N-P-K fertilizer in spring

Elevation: 751 ft Latitude: 40° 56'N

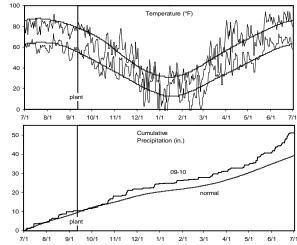


Table 10. Results for the 2010 National Winter Canola Variety Trial at Monmouth, IL

				Yield (% of				Plant		Test		
Name		Yield (II	o/a)	test avg.)	Win	er Surv	ival (%)	Height	Moisture	Weight	Protein	Oil
	2010	2009	2-Yr.	2010	2010	2009	2-Yr.	(in.)	(%)	(lb/bu)	(%)	(%)
Alabama A&M	Univers	sity										
AAMU-18-07	1395			101	97			41	7.8	49.6	24.6	41.3
AAMU-33-07	1571			114	97			45	8.4	47.1	24.2	41.0
Croplan Genet	ics											
HyClass110W	1419			103	96			47	8.1	50.5	24.5	41.1
HyClass115W	1279			93	97			45	8.1	49.1	24.0	41.8
HyClass154W	1521			110	96			52	8.3	50.2	24.2	40.7
DEKALB												
DKW41-10	1247			90	98			39	8.4	51.7	26.9	37.9
DKW46-15	1483			108	97			49	7.4	49.2	24.2	41.5
DKW47-15	1394			101	97			49	7.5	49.4	25.6	40.7
DL Seeds Inc.												
Baldur	1219			88	97			49	7.9	48.5	22.4	41.1
Dimension	1159			84	97			47	7.9	49.0	21.7	44.0
Dynastie	1407			102	97			46	8.0	51.5	22.4	42.4
Flash	1330			96	98			53	7.9	50.3	23.6	41.4
Safran	1411			102	97			48	7.8	49.7	24.0	39.6
Sitro	1504			109	96			50	7.8	51.5	23.5	39.9
Visbv	1558			113	97			48	7.6	50.7	23.7	40.1
High Plains Cr				110				10	7.0	00.1	20.7	10.1
HPX-501	1220			89	96			48	7.9	47.7	26.1	40.8
HPX-6271	1365			99	98			45	8.3	46.9	24.5	41.9
HPX-7019	1230			89	97			48	7.9	51.0	24.8	40.7
HPX-7127	1353			98	97			46	8.4	51.1	25.0	41.5
HPX-7228	1387			101	97			51	8.3	50.5	23.7	40.5
HPX-7341	1457			106	98			49	7.8	52.2	24.2	42.1
Kansas State I				100	90			49	7.0	32.2	24.2	42.1
Kiowa	1171			85	98			46	8.4	45.2	25.3	38.3
KS4022	1351			98	97			46	9.0	50.2	24.6	41.7
KS4426	1285			93	95			50	8.9	50.2	24.0	41.6
KS4475	1599									49.7		
				116	97 97			48 46	8.4		24.7	40.2
Riley	1581			115				_	8.0	50.8	23.0	42.6
Sumner	1351			98	97			44	7.8	51.3	25.5	40.8
Wichita	1386			101	96			45	8.3	51.2	24.8	41.7
MOMONT	4540			440	00			4-7	0.4	E4.0	00.4	40.0
Chrome	1540			112	96			47	8.1	51.3	22.4	43.0
Hybristar	1397			101	96			49	8.2	46.5	23.9	40.1
Hybrisurf	985			71	97			49	8.0	49.3	23.8	41.7
Kadore	1565			114	96			45	7.8	50.5	23.0	40.9
MH06E10	1505			109	98			52	8.1	49.4	24.3	39.4
MH06E11	1301			94	98			53	7.8	50.5	23.0	42.1
MH06E4	1481			107	97			49	7.8	50.7	23.8	41.3
MH905492	988			72	98			49	8.3	48.5	25.0	40.1

Table 10. Results for the 2010 National Winter Canola Variety Trial at Monmouth, IL

				Yield (% of				Plant		Test		
Name		Yield (lb	/a)	test avg.)	Win	ter Surv	ival (%)	Height	Moisture	Weight	Protein	Oil
	2010	2009	2-Yr.	2010	2010	2009	2-Yr.	(in.)	(%)	(lb/bu)	(%)	(%)
Southern Illino	ois Univ	ersity										
KSIU331	1307			95	97			53	8.5	47.2	24.4	41.8
University of A	Arkansa	S										
ARC00005-2	1711			124	98			49	8.8	46.5	23.7	40.9
ARC00024-2	1327			96	97			47	8.4	45.7	24.0	40.9
ARC2189-2	1356			98	98			52	8.8	45.7	24.7	41.9
ARC99009-1	1182			86	97			46	7.9	48.9	24.1	40.0
Virginia State	Univers	ity										
Virginia	1629			118	97			42	8.2	49.8	23.9	41.5
Mean	1379				97			48	8.1	49.4	24.1	41.1
CV	16				1			7	5.6	5.7	2.3	2.4
LSD (0.05)	NS				NS			5	0.7	NS	1.1	2.0

Urbana, Illinois

Vince Davis University of Illinois

Planted: 9/10/2009 at 5 lb/a in 7.5-in. rows

Harvested: 6/28/2010

Herbicides: 12 oz/a Select Max

Insecticides: None Irrigation: None Previous Crop: Wheat

Soil Test: P=17 ppm, K=132 ppm, and pH=6.2 Fertilizer: 30-0-0 lb N-P-K fertilizer in fall

80-0-0 lb N-P-K fertilizer in spring

Soil Type: Elburn silt loam

Elevation: 711 ft Latitude: 40° 4'N

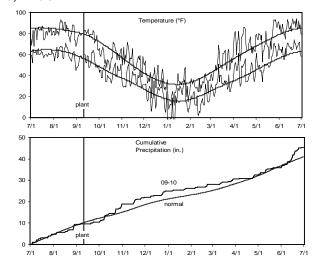


Table 11. Results for the 2010 National Winter Canola Variety Trial at Urbana, IL

				Yield (% of				Plant		Test		
Name		Yield (II	b/a)	test avg.)	Win	ter Surv	ival (%)	Height	Moisture	Weight	Protein	Oil
	2010	2009	2-Yr.	2010	2010	2009	2-Yr.	(in.)	(%)	(lb/bu)	(%)	(%)
Croplan Genet	ics											
HyClass154W	2173			109	75			46	6.9	50.6	23.0	43.8
DEKALB												
DKW41-10	1773			89	76			36	7.4	51.8	23.4	43.5
DKW46-15	1318			66	82			41	6.5	50.9	22.6	45.8
DKW47-15	1498			75	90			43	6.3	50.2	23.5	44.5
DL Seeds Inc.												
Baldur	1527			76	59			46	6.8	50.9	21.8	45.0
Dimension	1929			96	69			45	7.0	49.5	20.8	47.0
Dynastie	2311			116	73			44	6.9	50.9	21.4	45.6
Flash	2700			135	62			48	7.0	49.9	21.9	45.7
Safran	2099			105	80			45	6.7	51.0	22.2	44.6
Sitro	2524			126	57			45	6.9	50.9	20.8	45.4
High Plains Cr	op Dev	elopmer	nt									
HPX-501	2123			106	80			50	7.1	50.1	24.1	44.0
HPX-6271	1696			85	82			45	7.4	50.6	23.0	45.1
HPX-7019	2027			101	75			47	6.2	51.1	23.3	44.2
HPX-7127	2125			106	88			47	7.4	50.5	22.9	45.1
HPX-7228	2291			115	72			44	6.8	51.0	22.6	45.2
HPX-7341	1496			75	87			45	7.2	50.5	23.0	45.0
Kansas State l		itv		-								
Kiowa	1660			83	64			44	7.1	50.6	23.4	44.0
KS3132	1760			88	64			46	7.1	50.2	22.8	44.9
KS3254	1986			99	72			47	6.6	50.9	22.9	44.8
KS4022	2163			108	101			46	7.6	49.4	23.5	44.4
KS4426	2543			127	78			49	6.9	51.0	20.7	46.0
KS4475	1944			97	72			47	6.7	50.9	23.0	44.6
Riley	1870			93	78			44	6.3	50.8	22.7	45.3
Sumner	1947			97	67			44	7.1	51.1	22.0	45.5
Wichita	2236			112	87			47	6.8	50.8	23.2	45.0
MOMONT												
Chrome	2594			130	61			46	6.9	51.0	21.3	45.9
Kadore	2309			115	76			42	6.6	51.5	22.0	43.9
MH06E10	2376			119	67			47	6.4	50.8	21.6	45.2
MH06E11	2319			116	71			45	6.7	51.3	21.4	45.9
MH06E4	2272			114	75			46	6.4	50.1	21.5	45.8
MH905492	1906			95	64			43	6.5	48.8	22.2	45.7
Southern Illino		ersitv										
KSIU331	1869			93	75			50	6.4	50.5	21.6	46.2
11010001	1003			JJ	7.5			50	0.7	50.5	21.0	70.2

Table 11. Results for the 2010 National Winter Canola Variety Trial at Urbana, IL

				Yield (% of				Plant		Test		
Name		Yield (lb	o/a)	test avg.)	Win	ter Survi	ival (%)	Height	Moisture	Weight	Protein	Oil
	2010	2009	2-Yr.	2010	2010	2009	2-Yr.	(in.)	(%)	(lb/bu)	(%)	(%)
University of A	Arkansa	s										
ARC00005-2	2041			102	69			46	6.9	50.3	22.8	44.6
ARC00024-2	1330			66	71			49	6.9	50.5	23.2	43.9
ARC2189-2	1717			86	65			47	6.7	49.4	22.6	44.8
ARC99009-1	1585			79	65			44	6.5	51.2	21.7	45.2
Mean	2001				74			45	6.8	50.6	22.4	45.0
CV	20				24			4	6.9	0.9	3.4	1.6
LSD (0.05)	651				NS			3	NS	0.7	1.6	1.5

Columbia City, Indiana

Shaun Casteel Purdue University

Planted: 9/10/2009 at 5 lb/a in 6-in. rows

Irrigation: None Previous Crop: Wheat Soil Test: NA

Fertilizer: 30-60-60 lb N-P-K fertilizer in fall

120-0-0 lb N-P-K fertilizer in spring

Soil Type: Blount silt loam

Elevation: 837 ft Latitude: 41° 6'N
Comments: Because of delayed harvest from

saturated field conditions, yield was severely reduced by lodging and

shattering.

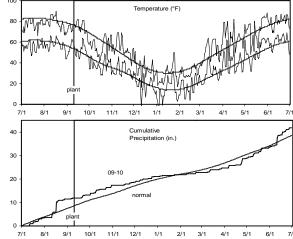


Table 12. Results for the 2010 National Winter Canola Variety Trial at Columbia City, IN

				Yield (% of				Plant		Test		
Name		Yield (lb)/a)	test avg.)	Win	ter Surv	ival (%)	Height	Moisture	Weight	Protein	Oil
	2010	2009	2-Yr.	2010	2010	2009	2-Yr.	(in.)	(%)	(lb/bu)	(%)	(%)
Alabama A&M	Univers	sity										
AAMU-18-07	431	1486	958	51				41	7.0	46.8	28.9	36.1
AAMU-33-07	731	1800	1265	86				43	6.3	47.0	29.2	36.1
Croplan Genet	ics											
HyClass110W	844	1970	1407	99				44	5.9	47.2	30.3	35.9
HyClass115W	577	1470	1024	68				47	6.3	47.3	29.5	36.9
HyClass154W	491	2344	1417	58				46	6.2	47.6	29.2	35.3
DEKALB												
DKW41-10	998	1637	1317	118				39	6.4	49.3	31.6	34.9
DKW46-15	885	1745	1315	104				46	5.8	46.3	27.3	38.9
DKW47-15	566	2196	1381	67				47	5.8	47.1	29.2	36.3
DL Seeds Inc.												
Baldur	860	1936	1398	101				49	6.3	48.2	27.4	36.7
Dimension	896	2172	1534	106				48	5.7	46.3	27.3	38.9
Dynastie	1133			134				47	5.8	48.8	28.0	37.2
Flash	937	2363	1650	110				51	6.3	47.8	28.1	36.6
Safran	1413	2694	2053	167				49	5.6	49.3	26.7	39.3
Sitro	963	2377	1670	114				49	5.9	48.7	27.4	37.5
Visbv	803	2271	1537	95				48	5.9	47.7	26.7	38.5
High Plains Cr									0.0			
HPX-501	805	2196	1501	95				48	6.3	48.5	30.2	36.5
HPX-6271	966	1936	1451	114				50	5.9	48.0	28.6	37.4
HPX-7019	774			91				51	5.8	48.0	27.8	37.3
HPX-7127	796			94				50	5.8	47.7	28.1	37.1
HPX-7228	748			88				47	6.1	47.7	28.5	36.3
HPX-7341	733			86				50	5.9	48.4	28.0	37.8
Kansas State I				- 00				- 00	0.0	то.т	20.0	37.0
Kiowa	741	2129	1435	87				48	6.2	48.2	28.9	37.2
KS4022	946	1937	1442	112				49	6.0	48.0	28.2	38.3
KS4426	987			116				51	6.9	48.3	27.4	38.0
KS4475	988			116				52	6.0	48.2	29.4	37.4
Riley	708	2262	1485	83				48	5.6	47.5	27.4	38.7
Sumner	976	2269	1623	115				47	5.6	49.5	27.7	39.5
Wichita	938	2241	1589	111				47 47	5.9	49.1	28.8	38.1
MOMONT	330	2241	1303	111				47	5.9	49.1	20.0	30.1
Chrome	1185			140				49	5.8	48.1	24.9	41.5
Hybristar	839	2322	1581	99				50	5.6 5.7	47.2	26.4	40.0
Hybrisurf	918	2198	1558	108				48	5.7 5.9	49.1	25.4 25.6	40.8
Kadore	970	2198 2478	1724	114				43	6.1	49.1 47.6	27.6	37.4
MH06E10	834	2470		98				43 47	6.2	47.6 47.5	28.5	36.1
MH06E10	922			109				47 50	5.8	47.5 48.3	28.1	37.9
MH06E4	922 796			94				48	5.6 5.9	48.3	26.1 27.7	37.9 37.4
				94 91								_
MH905492	775			91				48	6.1	44.5	29.1	35.8

Table 12. Results for the 2010 National Winter Canola Variety Trial at Columbia City, IN

				Yield (% of				Plant		Test		
Name		Yield (lb	/a)	test avg.)	Win	ter Surv	ival (%)	Height	Moisture	Weight	Protein	Oil
	2010	2009	2-Yr.	2010	2010	2009	2-Yr.	(in.)	(%)	(lb/bu)	(%)	(%)
Southern Illino	ois Univ	ersity										
KSIU331	880			104				50	6.1	47.9	27.6	38.2
University of A	Arkansa	S										
ARC00005-2	808	1884	1346	95				51	5.9	47.2	27.7	37.5
ARC00024-2	719	2156	1437	85				53	5.9	47.4	29.1	36.7
ARC2189-2	939	1711	1325	111				51	5.9	47.4	27.9	38.8
ARC99009-1	582			69				51	6.3	47.5	27.9	37.3
Virginia State	Univers	ity										
Virginia	831	1883	1357	98				41	6.2	47.1	29.0	36.2
Mean	848	2079						48	6.0	47.8	28.2	37.5
CV	32	10						4	8.2	1.7	4.4	4.1
LSD (0.05)	NS	333						4	NS	1.3	2.5	3.1

Throckmorton, Indiana

Shaun Casteel Purdue University

Planted: 9/15/2009 at 5 lb/a in 6-in. rows

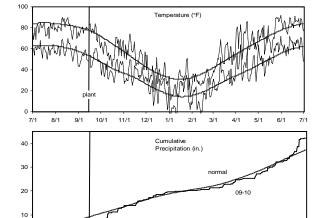
Irrigation: None
Previous Crop: Soybean
Soil Test: NA

Fertilizer: 30-60-60 lb N-P-K fertilizer in fall

120-0-0 lb N-P-K fertilizer in spring

Soil Type: Chalmers silty clay loam

Elevation: 732 ft Latitude: 40° 17'N



11/1

Table 13. Results for the 2010 National Winter Canola Variety Trial at Throckmorton, IN

Table 13. Resu				Yield (% of		,		Plant		Test		
Name		Yield (I	b/a)	test avg.)	Win	ter Surv	ival (%)	Height	Moisture	Weight	Protein	Oil
-	2010	2009	2-Yr.	2010	2010	2009	2-Yr.	(in.)	(%)	(lb/bu)	(%)	(%)
Croplan Genet	ics							` '	` '		` '	
HyClass154W	1625			97				55	6.8	61.6	23.9	43.1
DEKALB												
DKW41-10	1442			86				48	5.0	63.1	27.6	38.9
DKW46-15	1557			93				51	3.9	31.5	24.4	43.6
DKW47-15	1490			89				55	3.7	0.0	25.8	41.9
DL Seeds Inc.												
Baldur	1732			103				55	5.9	62.4	22.8	42.8
Dimension	1604			96				53	6.5	61.8	22.3	45.3
Dynastie	2107			126				52	6.3	62.4	22.8	43.6
Flash	1839			110				56	7.0	60.9	24.3	42.6
Safran	2102			125				55	6.1	62.4	23.6	42.6
Sitro	1752			104				55	5.9	62.3	22.4	43.5
High Plains Cr	op Deve	elopmei	nt									
HPX-501	1767			105				52	5.4	62.9	24.3	43.6
HPX-6271	1639			98				52	5.3	62.8	23.8	44.2
HPX-7019	1267			75				56	5.4	30.1	25.4	42.2
HPX-7127	1819			108				54	7.6	61.0	25.6	42.1
HPX-7228	1437			86				52	3.9	31.3	23.5	43.4
HPX-7341	1469			88				52	5.3	62.7	25.1	42.7
Kansas State I	Jniversi	ity										
Kiowa	1283			76				57	4.2	41.7	24.8	41.9
KS3132	1581			94				52	6.0	62.2	24.3	42.6
KS3254	1896			113				55	8.1	60.3	25.1	42.1
KS4022	1588			95				54	7.5	60.9	24.6	42.5
KS4426	2006			120				56	8.5	60.1	23.9	43.1
KS4475	1862			111				58	7.8	60.7	26.3	40.6
Riley	1371			82				55	5.7	62.6	23.9	44.0
Sumner	1434			85				53	4.2	42.4	24.6	43.5
Wichita	1920			114				54	6.0	62.1	25.5	42.5
MOMONT												
Chrome	2159			129				55	7.9	61.3	23.4	43.7
Kadore	1800			107				54	6.0	62.3	25.0	41.0
MH06E10	1497			89				58	6.1	62.0	24.0	42.4
MH06E11	1672			100				56	5.9	62.6	23.0	43.7
MH06E4	2109			126				51	7.1	61.9	22.3	44.2
MH905492	1196			71				55	3.5	0.0	24.0	43.6
Southern Illino		ersity										
KSIU331	1729			103				57	7.4	61.1	24.9	42.8

Table 13. Results for the 2010 National Winter Canola Variety Trial at Throckmorton, IN

				Yield (% of				Plant		Test		
Name	Yield (lb/a)			test avg.)	Win	Winter Survival (%)			Moisture	Weight	Protein	Oil
	2010	2009	2-Yr.	2010	2010	2009	2-Yr.	(in.)	(%)	(lb/bu)	(%)	(%)
University of A	Arkansa	s										
ARC00005-2	2032			121				56	8.0	60.2	24.6	42.4
ARC00024-2	1729			103				58	8.7	59.7	25.0	41.6
ARC2189-2	1626			97				57	5.9	62.4	24.5	42.8
ARC99009-1	1264			75				53	4.4	20.8	24.4	42.4
Mean	1678							54	6.1	53.5	24.3	42.8
CV	18							6	21.3	28.5	3.1	1.9
LSD (0.05)	530							NS	2.3	27.2	1.5	1.7

Vincennes, Indiana

Chuck Mansfield and Shaun Casteel Purdue University

Planted: 9/17/2009 at 5 lb/a in 6-in. rows

Herbicides: 1 qt/a Treflan

Insecticides: None Irrigation: None Previous Crop: Watermelon

Soil Test: NA

Fertilizer: 0-60-60 lb N-P-K fertilizer in fall

120-0-0 lb N-P-K fertilizer in spring

Soil Type: Lomax clay loam

Elevation: 446 ft Latitude: 38° 40'N

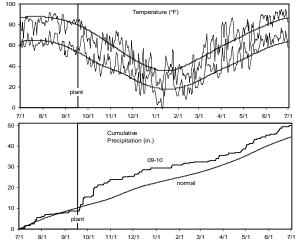


Table 14. Results for the 2010 National Winter Canola Variety Trial at Vincennes, IN

Alabama A&M U	2010	Yield (lb	/a)	test avg.)	14/:					141-1 1 1		
Alabama A&M U	2010				vvini	er Surv	ival (%)	Height	Moisture	Weight	Protein	Oil
	Inivers	2003	2-Yr.	2010	2010	2009	2-Yr.	(in.)	(%)	(lb/bu)	(%)	(%)
	mivers	sity										
AAMU-18-07	1348	1061	1204	70				50	6.9	61.1	26.4	41.9
AAMU-33-07	1452	2091	1771	76				55	7.7	60.0	25.9	41.6
Croplan Genetic	s											
HyClass110W	1548	2189	1869	81				51	9.4	57.8	27.8	40.1
HyClass115W	1400	1833	1617	73				53	8.0	59.8	27.5	40.5
HyClass154W	2168	1847	2007	113				59	9.1	58.9	26.6	40.1
DEKALB												
DKW41-10	1336	2049	1692	70				51	8.3	58.9	28.0	40.0
DKW46-15	986	1745	1365	52				50	8.2	59.0	26.7	41.6
DKW47-15	1405	1924	1665	73				54	8.5	58.9	27.9	40.7
DL Seeds Inc.												
Baldur	1542	2330	1936	81				56	8.5	59.1	25.0	41.7
Dimension	2097	1875	1986	110				57	9.3	58.6	24.4	43.6
	2211			116				56	8.3	60.1	24.4	42.4
•	2558	2526	2542	134				61	8.7	59.7	25.8	41.8
	2479	2331	2405	130				55	8.5	59.9	25.5	41.3
	2729	2722	2725	143				58	8.2	60.5	25.0	41.5
	1958	2466	2212	102				56	8.3	59.7	24.3	41.9
High Plains Crop												
-	2057	2533	2295	108				61	8.4	59.9	27.5	41.2
	1866	2174	2020	98				56	8.4	60.0	26.8	41.8
	1680			88				58	9.0	58.4	26.9	40.9
	2079			109				57	9.1	58.9	26.1	41.8
	1670			87				54	8.7	59.2	26.3	41.6
	1886			99				58	8.4	59.6	27.2	41.3
Kansas State Un								- 00	0.1	00.0		11.0
	1936	1887	1912	101				60	8.7	59.3	27.3	40.3
	2133	2075	2104	112				58	9.2	58.6	27.1	41.3
	2028			106				58	9.3	58.4	26.4	41.6
	2139			112				57	9.5	58.0	27.8	40.5
	1772	2192	1982	93				55	8.5	59.5	26.5	42.3
,	1764	2082	1923	92				58	7.9	60.2	27.2	41.9
	1863	2134	1999	97				57	8.3	59.6	26.7	41.4
MOMONT	1000	210-	1000	- 01				01	0.0	00.0	20.1	71.7
	2258			118				57	8.5	59.8	24.8	42.6
	2405	1865	2135	126				58	8.7	59.6	26.3	41.4
	1683	2040	1861	88				53	9.4	57.8	24.6	43.5
•	1912	2296	2104	100				50	8.8	59.3	26.1	39.6
	1946			102				60	8.5	59.4	25.5	41.4
	1954			102				58	9.5	57.5	24.7	43.3
	2464			129				59	9.5 8.6	59.9	25.5	41.8
	1252			65				59 56	8.0	59.9 59.0	26.4	41.3

Table 14. Results for the 2010 National Winter Canola Variety Trial at Vincennes, IN

				Yield (% of				Plant		Test		
Name		Yield (Ik	o/a)	test avg.)	Win	ter Surv	ival (%)	Height	Moisture	Weight	Protein	Oil
	2010	2009	2-Yr.	2010	2010	2009	2-Yr.	(in.)	(%)	(lb/bu)	(%)	(%)
Southern Illino	ois Univ	ersity										
KSIU331	1893			99				60	8.7	59.1	26.4	41.7
University of A	Arkansa	S										
ARC00005-2	1976	1973	1974	103				58	9.5	57.9	26.4	41.0
ARC00024-2	2321	1826	2074	121				61	9.3	58.5	26.7	39.7
ARC2189-2	2221	2104	2162	116				62	8.9	59.3	26.9	40.6
ARC99009-1	1968			103				59	8.5	59.6	26.5	41.0
Virginia State	Univers	ity										
Virginia	1974	2086	2030	103				54	9.4	58.1	27.4	40.3
Mean	1912	2055						57	8.7	59.2	26.3	41.4
CV	16	13						5	9.2	2.2	1.9	1.3
LSD (0.05)	490	446						4	1.3	NS	1.0	1.0

East Lansing, Michigan

Russ Freed

Michigan State University

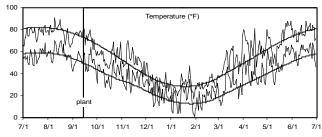
Planted: 9/14/2009 at 7 lb/a in 6-in. rows

Harvested: 7/30/2010
Herbicides: None
Insecticides: None
Irrigation: None
Previous Crop: Wheat
Soil Test: NA

Fertilizer: 12-48-48 lb N-P-K fertilizer in fall

Soil Type: Capac loam

Elevation: 880 ft Latitude: 42° 40'N



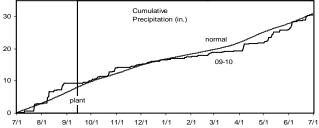


Table 15. Results for the 2010 National Winter Canola Variety Trial at East Lansing, MI

				Yield (% of				Plant		Test		
Name		Yield (lb	/a)	test avg.)	Win	ter Survi	ival (%)	Height	Moisture	Weight	Protein	Oil
	2010	2009	2-Yr.	2010	2010	2009	2-Yr.	(in.)	(%)	(lb/bu)	(%)	(%)
Alabama A&M l	Jniversit	у										
AAMU-18-07	1659			81	93			45			25.2	42.7
AAMU-33-07	1984			97	93			48			25.5	42.1
Croplan Genetic	cs											
HyClass110W	1860			91	93			49			26.4	41.7
HyClass115W	2146			104	93			50			26.8	42.1
HyClass154W	2205			107	93			48			25.3	42.9
DEKALB												
DKW41-10	1463			71	95			38			27.6	41.4
DKW46-15	1694			82	93			50			24.4	44.4
DKW47-15	1223			60	93			46			25.1	43.9
DL Seeds Inc.												
Baldur	1819			89	93			52			23.8	43.7
Dimension	2185			106	95			48			22.9	45.9
Dynastie	2725			133	95			49			23.5	43.6
Flash	2201			107	92			52			23.0	45.2
Safran	2381			116	92			51			23.6	43.8
Sitro	2437			119	93			51			24.8	42.2
Visby	2344			114	90			50			23.4	43.6
High Plains Cro	p Develo	pment										
HPX-501	1760			86	95			54			26.4	43.0
HPX-6271	2009			98	95			51			26.4	42.4
HPX-7019	1972			96	93			57			25.0	43.4
HPX-7127	1675			82	93			52			25.1	43.2
HPX-7228	1888			92	95			49			24.6	43.5
HPX-7341	2218			108	93			52			25.8	42.9
Kansas State U	niversity											
Kiowa	1932			94	95			50			26.4	42.3
KS3132	1838			89	92			44			25.0	43.4
KS3254	1963			96	92			47			24.7	43.7
KS4426	2214			108	90			53			25.1	43.4
KS4475	2211			108	93			52			25.4	42.6
Riley	1995			97	92			47			25.4	43.6
Sumner	1800			88	95			50			26.4	42.6
Wichita	2100			102	95			53			27.3	42.4

Table 15. Results for the 2010 National Winter Canola Variety Trial at East Lansing, MI

				Yield (% of				Plant		Test		
Name		Yield (lb	/a)	test avg.)	Win	ter Survi	val (%)	Height	Moisture	Weight	Protein	Oil
	2010	2009	2-Yr.	2010	2010	2009	2-Yr.	(in.)	(%)	(lb/bu)	(%)	(%)
MOMONT												
Chrome	2248			109	93			47			23.8	44.1
Hybristar	2156			105	92			50			25.3	43.5
Hybrisurf	2723			133	95			51			24.7	44.2
Kadore	2306			112	95			47			24.6	42.3
MH06E10	2163			105	93			50			24.2	43.4
MH06E11	2014			98	93			47			23.5	44.5
MH06E4	2003			97	92			50			24.0	43.9
MH905492	2446			119	93			54			25.9	42.5
University of A	rkansas											
ARC00005-2	1986			97	93			53			25.9	42.1
ARC00024-2	2292			112	92			50			25.6	42.2
ARC2189-2	1635			80	95			50			26.2	41.9
ARC99009-1	2061			100	93			51			25.3	42.7
Virginia State U	Jniversity	1										
Virginia	2340			114	95			45			26.2	41.3
Mean	2054				138			49			25.1	43.1
LSD (0.05)	525				4			7			1.5	1.6
CV	16				2			6			3.0	1.8

Custar, Ohio

Edwin Lentz

The Ohio State University

Planted: 9/2/2009 at 6 lb/a in 7-in. rows

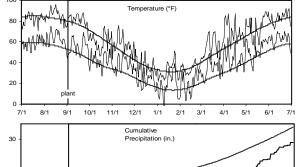
Harvested: 7/7/2010
Herbicides: 5 oz/a Select
Insecticides: None
Irrigation: None
Previous Crop: Wheat

Soil Test: P=37, K=191, and pH=6.6 Fertilizer: 30-78-78 lb N-P-K fertilizer in fall

100-0-0 lb N-P-K fertilizer in spring

Soil Type: Hoytville clay

Elevation: 797 ft Latitude: 41° 13'N



20 - Precipitation (in.)
20 - normal - 09-10 -

Table 16. Results for the 2010 National Winter Canola Variety Trial at Custar, OH

				Yield (% of				Plant		Test		
Name		Yield (II	o/a)	test avg.)	Win	ter Survi	val (%)	Height	Moisture	Weight	Protein	Oil
	2010	2009	2-Yr.	2010	2010	2009	2-Yr.	(in.)	(%)	(lb/bu)	(%)	(%)
Alabama A&M	Univers	sity										
AAMU-18-07	2265	3750	3007	66	88	98	93	35				
AAMU-33-07	3452	4255	3854	100	84	98	91	40				
Croplan Genet	ics											
HyClass110W	3583			104	77			37				
HyClass115W	3431			99	85			39				
HyClass154W	3644	4106	3875	106	76	99	87	44				
DEKALB												
DKW41-10	2833	3408	3121	82	79	99	89	36				
DKW46-15	2215	2771	2493	64	80	100	90	40				
DKW47-15	3025	3511	3268	88	79	98	89	42				
DL Seeds Inc.												
Baldur	2875	4174	3524	83	80	99	90	40				
Dimension	3734	4118	3926	108	78	99	88	43				
Dynastie	4015			116	84			40				
Flash	3807	3850	3828	110	80	100	90	42				
Sitro	4213	4288	4251	122	81	99	90	42				
Visbv	3572	4162	3867	103	79	98	89	41				
High Plains Cr												
HPX-501	2548	4235	3391	74	80	99	90	41				
HPX-6271	3792	4515	4154	110	82	99	91	43				
HPX-7019	3192			92	81			44				
HPX-7127	3705			107	79			44				
HPX-7228	3320			96	87			40				
HPX-7341	3382			98	80			42				
Kansas State U					- 00			72				
Kiowa	3407	4056	3731	99	76	99	88	44				
KS4022	3623	3731	3677	105	76	98	87	44				
KS4426	3712			107	79			43				
KS4475	2285			66	78			43				
Riley	3539	4335	3937	102	78	98	88	44				
Sumner	3154	3729	3441	91	84	99	92	39				
Wichita	3667	3886	3776	106	84	99	91	40				
MOMONT	3007	3000	3//0	100	04	99	91	40				
Chrome	4267			124	79			43				
Hybristar	3413	4278	3845	99	78	98	88	43 42				
Hybrisurf	3830	4276 4415	3645 4123	99 111	76 81	96 97	89	42 42				
Kadore	3805	4810	4307	110	81	99	90	42 41				
	3601	4610	4307	104	82	99	90	41 41				
MH06E10												
MH06E11	4142			120	81			42				
MH06E4	4222			122	84			44				
MH905492	2418			70	83			41				

Table 16. Results for the 2010 National Winter Canola Variety Trial at Custar, OH

				Yield (% of				Plant		Test		
Name		Yield (lb	test avg.)	Winter Survival (%)			Height	Moisture	Weight	Protein	Oil	
	2010	2009	2-Yr.	2010	2010	2009	2-Yr.	(in.)	(%)	(lb/bu)	(%)	(%)
Southern Illing	ois Univ	ersity										
KSIU331	3547			103	80			45				
University of A	Arkansa	s										
ARC00005-2	4009	4167	4088	116	81	99	90	43				
ARC00024-2	3191	3868	3530	92	80	99	90	39				
ARC2189-2	3719	3957	3838	108	82	98	90	43				
ARC99009-1	3946			114	84			41				
Virginia State	Univers	ity										
Virginia	3489	3876	3683	101	85	99	92	36				
Mean	3453	4042			81	99		41				
CV	18	9			4	2		4				
LSD (0.05)	1013	579			6	NS		3				

Fremont, Ohio

Edwin Lentz

The Ohio State University

Planted: 9/4/2009 at 6 lb/a in 7-in. rows

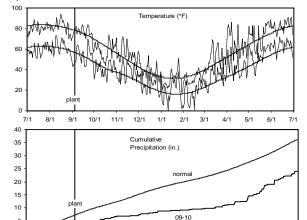
Harvested: 7/6/2010
Herbicides: 5 oz/a Select
Insecticides: None
Irrigation: None
Previous Crop: Wheat

Soil Test: P=42, K=129, and pH=6.8 Fertilizer: 27-69-90 lb N-P-K fertilizer in fall

100-0-0 lb N-P-K fertilizer in spring

Soil Type: Hoytville silty clay loam

Elevation: 636 ft Latitude: 41° 21'N



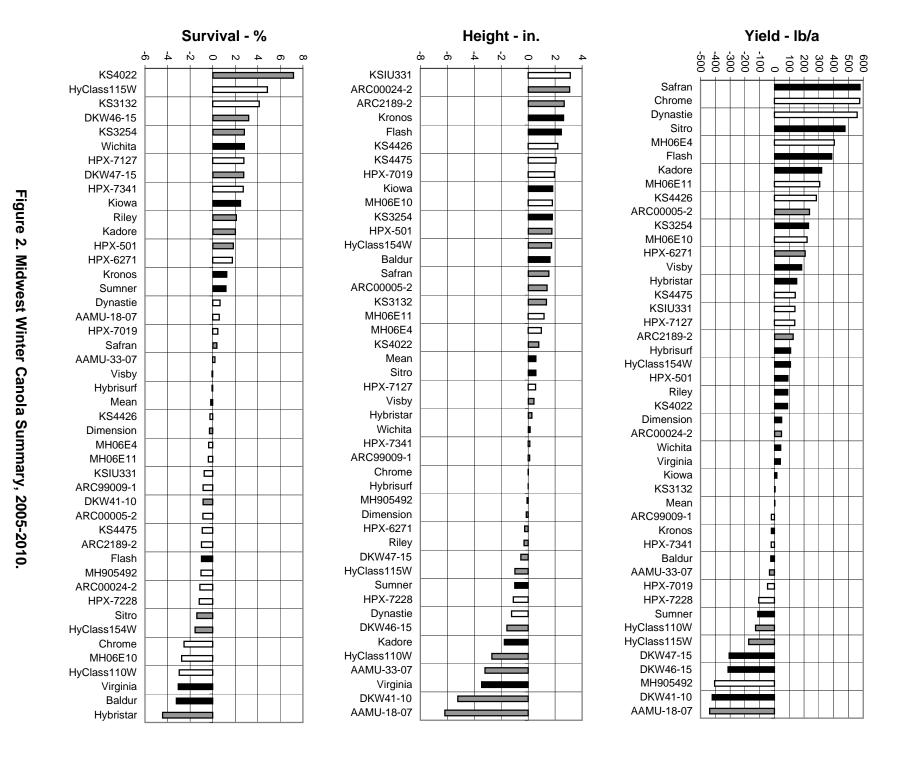
1/1 2/1

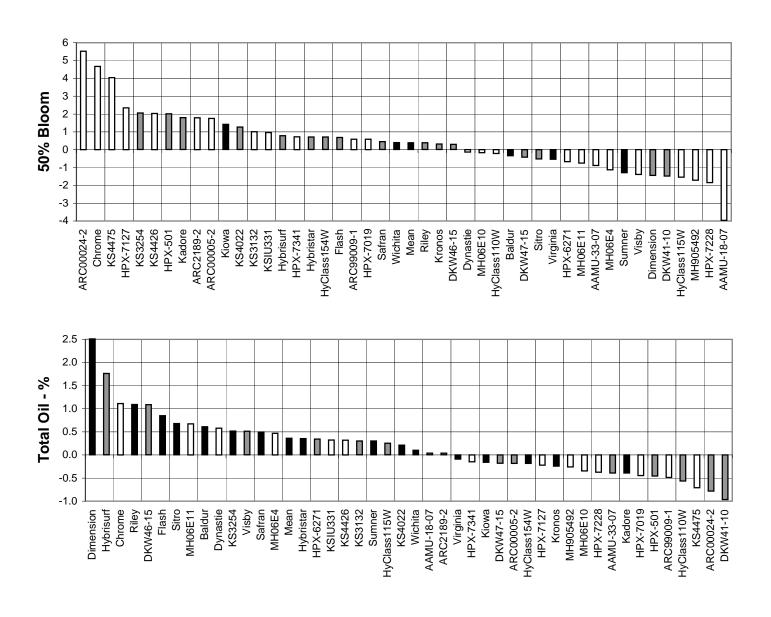
Table 17. Results for the 2010 National Winter Canola Variety Trial at Fremont, OH

				Yield (% of				Plant		Test		
Name		Yield (Ik	o/a)	test avg.)	Win	ter Surv	ival (%)	Height	Moisture	Weight	Protein	Oil
	2010	2009	2-Yr.	2010	2010	2009	2-Yr.	(in.)	(%)	(lb/bu)	(%)	(%)
Alabama A&M	Univers	sity										
AAMU-18-07	1836	1845	1841	105	98	96	97	37			22.8	44.6
AAMU-33-07	1565	2488	2026	90	99	97	98	36			22.9	44.3
Croplan Genet	ics											
HyClass110W	1404			81	99			38			24.1	42.4
HyClass115W	1278			73	99			42			24.0	43.9
HyClass154W	1764	2497	2130	101	97	96	97	45			23.2	43.5
DEKALB												
DKW41-10	1134			65	99			38			24.0	42.5
DKW46-15	1520			87	98			43			22.6	45.1
DKW47-15	1614			93	100			43			23.5	43.4
DL Seeds Inc.												
Baldur	1579	2608	2093	91	98	92	95	45			21.4	44.8
Dimension	1454	2499	1977	83	99	97	98	44			21.1	46.9
Dynastie	2925			168	99			43			20.7	45.8
Flash	2775	2805	2790	159	99	90	95	46			22.2	44.8
Safran	2717	3043	2880	156	100	96	98	45			21.6	44.7
Sitro	2360	3341	2850	135	100	98	99	44			21.2	44.5
Visbv	1906	2435	2171	109	99	96	97	46			20.6	45.3
Kansas State I				100	- 00	- 00					20.0	10.0
Kiowa	1537	2453	1995	88	99	97	98	47			23.5	43.5
KS4022	1559	2060	1809	89	99	91	95	45			23.4	43.6
KS4426	1639			94	100			46			22.5	44.4
KS4475	1819			104	98			46			23.6	43.7
Riley	1324	2071	1698	76	99	98	99	43			22.8	44.5
Sumner	1517	2247	1882	87	99	95	97	43			23.5	44.0
Wichita	1827	2882	2355	105	99	96	98	44			23.9	43.0
MOMONT	1021	2002	2333	103	99	90	90	44			23.9	43.0
Chrome	1909			110	99			44			21.4	45.5
Hybristar	2176	2874	2525	125	100	96	98	44			22.3	44.5
•	1820	3059	2440		98	96	97	44			22.6	45.4
Hybrisurf Kadore	1532		2440 1967	104 88	96 97	96 88		42 41			22.6 21.7	43.9
	1666	2402	1967	96	100		93	41			21.7	43.9
MH06E10												
MH06E11	1850			106	98			46			21.9	44.7
MH06E4	1552			89	99			44			21.3	45.4
MH905492	1534			88	100			45			23.6	44.7
Southern Illino		ersity		105	00			46			22.3	44.0
KSIU331	1838			105	98			46			22.3	44.6
University of A			1007	00	100	04	00	40			20.0	111
ARC00005-2	1551	2123	1837	89	100	91	96	46			22.9	44.1
ARC00024-2	1513	2209	1861	87	100	90	95	45			23.1	43.0
ARC2189-2	1545	2334	1940	89	100	92	96	44			23.6	43.5
ARC99009-1	1603			92	99			44			22.6	43.9

Table 17. Results for the 2010 National Winter Canola Variety Trial at Fremont, OH

				Yield (% of				Plant		Test		
Name		Yield (lb)/a)	test avg.)	Win	ter Surv	ival (%)	Height	Moisture	Weight	Protein	Oil
	2010	2009	2-Yr.	2010	2010	2009	2-Yr.	(in.)	(%)	(lb/bu)	(%)	(%)
Virginia State	Univers	ity										
Virginia	1597	2463	2030	92	100	98	99	39			22.5	44.6
Mean	1743	2489			99	94		44			22.6	44.3
CV	21	15			1	6		6			2.5	1.1
LSD (0.05)	598	621			NS	NS		4			1.2	1.0





Note: Values are 6-year moving averages of the differences between each cultivar and the mean of Baldur, Sumner, and Wichita for yield (lb/a), winter survival (%), plant height (in.), 50% bloom date (days), and total oil content (%). The number of observations for each trait is represented by the different colored bars (shown at right).




Figure 2. Midwest Winter Canola Summary, 2005-2010 (continued).

Fruita, Colorado

Calvin Pearson

Colorado State University

Planted: 9/3/2009 at 5 lb/a in 30-in. rows

Harvested: 7/15/2010 Herbicides: 1.5 pt/a Treflan

Insecticides: None Irrigation: Yes Previous Crop: Oats Soil Test: NA

Fertilizer: 36-92-0 lb N-P-K fertilizer in fall

50-0-0 lb N-P-K fertilizer in spring

Soil Type: Fruita silty clay loam

Elevation: 4585 ft Latitude: 39° 11'N

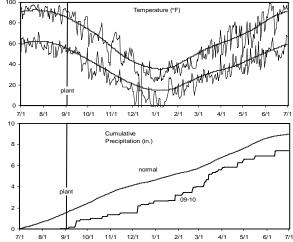


Table 18. Results for the 2010 National Winter Canola Variety Trial at Fruita, CO

				Yield (% of			-	Plant		Test		
Name		Yield (It	o/a)	test avg.)	Wint	er Survi	val (%)	Height	Moisture	Weight	Protein	Oil
	2010	2009	2-Yr.	2010	2010	2009	2-Yr.	(in.)	(%)	(lb/bu)	(%)	(%)
Alabama A&M	Univer	sity										
AAMU-18-07	2288	3553	2920	92	95			39	7.8	46.9	24.9	43.2
AAMU-33-07	2562	3625	3093	103	98			42	8.3	47.9	22.3	46.1
Croplan Genet	ics											
HyClass110W	1632	2925	2278	66	82			40	8.7	47.7	25.5	42.6
HyClass115W	2256	3367	2811	91	100			40	6.8	47.5	24.1	44.8
HyClass154W	2556	3242	2899	103	98			42	7.7	48.5	23.6	44.6
DÉKALB												
DKW41-10	1959	2975	2467	79	98			34	5.4	48.8	26.1	42.3
DKW46-15	2188	3214	2701	88	97			41	5.0	48.7	22.8	46.5
DKW47-15	2022	3342	2682	81	95			43	5.7	44.8	24.8	43.7
DL Seeds Inc.												
Baldur	2293	3249	2771	92	100			43	7.5	49.6	22.7	44.5
Dimension	2738	3358	3048	110	100			42	8.2	49.6	21.9	47.3
Dynastie	2722			110	100			43	6.4	49.2	23.6	44.8
Flash	2926	3701	3314	118	100			48	7.1	49.7	23.7	45.8
Safran	2596	3741	3168	105	92			42	8.5	47.3	24.4	43.1
Sitro	2749	4257	3503	111	97			45	5.7	49.1	21.7	45.5
Visby	3009			121	100			41	6.4	48.1	23.3	44.2
High Plains Cr				121	100				0.4	70.1	20.0	77.2
HPX-501	2653	3000	2827	107	100			44	6.1	48.2	25.7	43.6
HPX-6271	2427	3052	2739	98	100			42	6.5	48.5	25.9	44.0
HPX-7019	1875			76	92			41	7.8	45.9	24.7	43.3
HPX-7127	2708			109	95			45	7.5	47.8	23.9	44.7
HPX-7228	2715			109	93			43	6.7	49.7	23.8	44.2
HPX-7341	2682			108	100			41	6.5	46.7	24.2	44.0
Kansas State I				100	100				0.0	70.7	27.2	77.0
Kiowa	2331	2806	2569	94	97			46	6.5	48.2	24.8	43.1
KS3254	2550	3156	2853	103	100			42	7.9	49.0	23.3	44.8
KS4022	2428	2968	2698	98	98			43	7.9 5.8	46.2	25.8	41.7
KS4426	2774			112	100			43 47	5.8	49.1	23.3	44.3
KS4475	1953			79	97			43	8.4	46.1	24.1	44.5
Riley	2515	3232	2873	101	98			43	7.4	48.5	24.1	44.8
•	2214											
Sumner		2897	2556	89	98			42	5.7	49.3	24.5	44.6
Wichita MOMONT	2443	2877	2660	98	98			40	6.8	48.0	24.2	44.8
Chrome	2075			120	98			42	0.0	47.0	23.9	44.2
	2975 2481			_	98 97			42 42	8.2	47.8 46.8		44.2
Hybristar		3184	2833	100					6.4		24.3	
Hybrisurf	3090	4043	3566	125	100			44	7.5	49.5	21.0	48.0
Kadore	2618	3490	3054	106	98			38	6.9	49.1	23.2	44.4
MH06E10	3056			123	100			43	7.4	49.8	23.2	44.8
MH06E11	3391			137	98			47	5.7	49.5	22.4	45.3
MH06E4	3629			146	100			47	5.9	50.5	23.5	44.9
MH905492	1977			80	85			40	7.8	47.4	24.8	44.1

Table 18. Results for the 2010 National Winter Canola Variety Trial at Fruita, CO

				Yield (% of				Plant		Test		
Name		Yield (lb	o/a)	test avg.)	Win	ter Survi	val (%)	Height	Moisture	Weight	Protein	Oil
	2010	2009	2-Yr.	2010	2010	2009	2-Yr.	(in.)	(%)	(lb/bu)	(%)	(%)
University of A	Arkansa	s										
ARC00005-2	1985	3101	2543	80	97			42	9.9	47.3	22.7	45.3
ARC00024-2	2173	2607	2390	88	92			45	8.3	47.8	25.4	42.2
ARC2189-2	1546	2768	2157	62	82			47	10.8	46.3	24.5	43.3
ARC99009-1	2393			96	97			44	7.0	49.2	24.6	44.5
Virginia State	Univers	ity										
Virginia	2120	3405	2762	85	87			41	10.1	47.1	24.0	43.5
Mean	2481	3336			96			43	7.2	48.2	23.9	44.4
CV	22	12			6			6	25.0	3.6	5.4	3.2
LSD (0.05)	871	642			10			4	2.9	2.8	NS	NS

Rocky Ford, Colorado

Perry Cabot and Jim Valliant Colorado State University

Planted: 8/26/2009 at 5 lb/a
Harvested: 7/2 to 7/6/2010
Herbicides: 2 pt/a Treflan

Insecticides: None Irrigation: 15 in. Previous Crop: Wheat Soil Test: NA

Fertilizer: 22-104-0 lb N-P-K fertilizer in fall

Soil Type: Rocky Ford clay loam

Elevation: 4178 ft Latitude: 38° 02'N

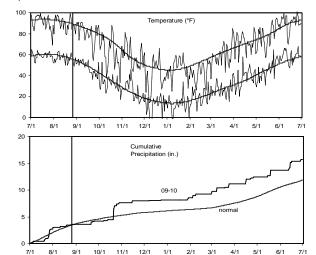


Table 19. Results for the 2010 National Winter Canola Variety Trial at Rocky Ford, CO

Table 19. Kesu				Yield (% of				Plant		Test		
Name		Yield (II	o/a)	test avg.)	Win	ter Surv	ival (%)	Height	Moisture	Weight	Protein	Oil
	2010	2009	2-Yr.	2010	2010	2009	2-Yr.	(in.)	(%)	(lb/bu)	(%)	(%)
Croplan Genet	ics											
HyClass154W	1403			89	74			43			25.6	41.6
DL Seeds Inc.												
Baldur	1813			114	85			44			23.9	43.0
Dimension	1337			84	61			40			23.1	44.7
Dynastie	1475			93	74			41			24.2	43.6
Flash	1207			76	65			42			24.4	43.2
Safran	2025			128	73			43			23.7	43.2
Sitro	1625			103	100			43			25.9	41.7
Visby	1723			109	80			40			24.4	42.2
High Plains Cr	op Dev	elopmer	nt									
HPX-501	1425			90	88			41			26.7	42.7
HPX-6271	1623			102	95			40			24.8	44.1
HPX-7019	1958			124	78			42			25.8	42.9
HPX-7127	1583			100	84			41			24.4	43.9
HPX-7228	1979			125	84			41			24.5	43.3
HPX-7341	1623			102	95			42			24.8	43.2
Kansas State U		ity										
Kiowa	1604			101	95			42			23.0	44.4
KS3254	1513			96	78			40			23.4	43.8
KS4426	1861			117	73			41			23.5	44.6
KS4475	1479			93	74			42			25.0	43.7
Riley	1711			108	69			40			24.8	44.2
Sumner	1419			90	60			37			24.4	44.2
Wichita	1616			102	79			40			24.7	43.3
MOMONT												
Chrome	1683			106	80			40			24.3	43.9
Hybristar	1678			106	85			39			23.9	44.2
Hybrisurf	1428			90	72			42			24.0	44.6
Kadore	1697			107	71			36			24.6	42.8
MH06E10	1638			103	83			41			23.2	44.6
MH06E11	1322			83	55			42			23.0	43.6
MH06E4	1223			77	64			41			22.7	44.5
MH905492	1352			85	55			42			27.2	40.1
Virginia State U		ity								·		
Virginia	1492			94	85			38			24.0	43.7
Mean	1584				77			41			24.4	43.4
CV	17				26			6			4.7	2.4
LSD (0.05)	448				NS			4			NS	2.2

Yellow Jacket, Colorado

Abdel Berrada

Colorado State University

Planted: 9/3/2009 at 5 lb/a in 8-in. rows

Harvested: 8/12 to 8/13/2010 Herbicides: 1.5 pt/a Treflan

Insecticides: None
Irrigation: 12.3 in.
Previous Crop: NA
Soil Test: NA

Fertilizer: 83-41-0 lb N-P-K fertilizer in fall

Soil Type: Wetherill loam

Elevation: 6928 ft Latitude: 37° 32'N

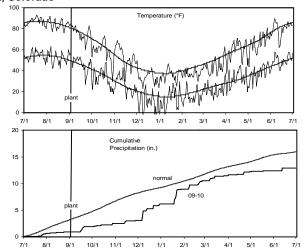


Table 20. Results for the 2010 National Winter Canola Variety Trial at Yellow Jacket, CO

				Yield (% of				Plant		Test		
Name		Yield (lb	/a)	test avg.)	Win	ter Survi	ival (%)	Height	Moisture	Weight	Protein	Oil
	2010	2009	2-Yr.	2010	2010	2009	2-Yr.	(in.)	(%)	(lb/bu)	(%)	(%)
Croplan Geneti	cs											
HyClass154W	1480			97	98			47	6.3	45.1	29.4	38.2
DL Seeds Inc.												
Baldur	1746	3818	2782	115	100	96	98	47	6.2	49.0	25.2	41.6
Dimension	1407	3968	2688	92	88	96	92	47	6.0	47.1	27.5	40.6
Dynastie	1507			99	98			48	6.2	44.3	28.5	38.4
Flash	1471	3680	2576	97	97	90	93	51	6.2	42.8	29.2	39.2
Safran	1493	4486	2990	98	90	96	93	45	6.3	44.0	25.8	41.7
Sitro	1745	4738	3242	115	91	97	94	47	6.1	46.4	25.6	41.7
Visby	1866	3969	2918	123	97	95	96	48	6.5	45.5	24.7	41.9
High Plains Cro	p Devel	opment										
HPX-501	1758	3493	2626	116	99	97	98	50	6.2	47.4	30.6	37.8
HPX-6271	1485	3770	2628	98	99	96	98	46	6.6	44.0	26.7	42.0
HPX-7019	1375			90	98			49	6.1	43.6	29.4	38.5
HPX-7127	1653			109	97			51	6.1	47.3	29.8	38.5
HPX-7228	1310			86	97			46	6.4	46.0	25.5	41.5
HPX-7341	1269			83	94			50	6.2	46.0	29.0	39.3
Kansas State U	niversity	у										
Kiowa	1003	3131	2067	66	97	92	94	49	6.3	43.8	30.1	37.5
KS3254	1758	3732	2745	116	100	92	96	52	6.2	47.8	29.0	39.2
KS4426	1619			106	97			51	6.2	45.8	24.7	43.4
KS4475	802			53	98			46	6.2	44.7	27.1	41.5
Riley	1588	3632	2610	104	97	92	94	48	6.3	44.5	29.7	39.1
Sumner	1286	3352	2319	84	98	94	96	45	6.0	43.4	26.6	41.9
Wichita	1465	3467	2466	96	100	95	98	49	6.2	46.0	30.5	37.5
MOMONT												
Chrome	2021			133	94			48	6.5	48.4	25.0	42.7
Hybristar	1691			111	98			47	6.1	44.5	27.8	39.2
Hybrisurf	1633			107	88			47	6.2	45.2	27.5	40.7
Kadore	1839			121	98			44	6.6	47.6	24.7	41.6
MH06E10	1807			119	98			50	6.4	48.6	27.2	40.0
MH06E11	1522			100	99			49	6.2	48.0	25.1	41.5
MH06E4	2017			133	89			50	6.4	48.5	25.0	42.8
MH905492	1040			68	92			43	6.3	42.4	29.5	38.4
Virginia State U	Jniversit _e	у										
Virginia	1017	3228	2123	67	99	94	97	40	6.3	42.7	27.6	39.5
Mean	1522	3640			96	95		48	6.3	45.7	27.5	40.2
CV	22	14			5	5		4	4.6	6.5	9.6	7.5
LSD (0.05)	535	840			8	NS		3	NS	NS	NS	NS

Clearwater, Kansas

Gary Cramer

Kansas State University

Planted: 9/24/2009 at 5 lb/a in 8-in. rows

Harvested: 6/24/2010
Herbicides: Fusion
Insecticides: None
Irrigation: None
Previous Crop: Wheat
Soil Test: NA

Fertilizer: 50-0-0 lb N-P-K fertilizer in fall

75-0-0 lb N-P-K fertilizer in spring

Soil Type: Nalin loam

Elevation: 1309 ft Latitude: 37° 31'N

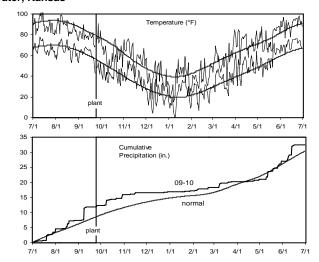


Table 21. Results for the 2010 National Winter Canola Variety Trial at Clearwater, KS

				Yield (% of				Plant		Test		
Name		Yield (II	o/a)	test avg.)	Win	ter Survi	val (%)	Height	Moisture	Weight	Protein	Oil
	2010	2009	2-Yr.	2010	2010	2009	2-Yr.	(in.)	(%)	(lb/bu)	(%)	(%)
Croplan Genet	ics											
HyClass110W	1692	1423	1557	93					6.9	49.0	23.4	44.9
HyClass115W	1585	1253	1419	87					6.9	48.7	21.9	46.4
HyClass154W	1660			91					7.1	47.8	22.8	44.9
DEKALB												
DKW41-10	1429	1170	1300	79					7.0	50.3	23.6	44.4
DKW46-15	2025	1175	1600	111					6.7	49.6	21.8	46.9
DKW47-15	1584	1625	1605	87					7.1	49.2	23.6	44.7
DL Seeds Inc.												
Flash	1805	2298	2051	99					6.8	50.2	24.0	43.3
Safran	2066			114					6.9	49.6	22.0	45.2
Sitro	2220			122					6.8	49.5	21.5	45.4
Kansas State U	Jniversi	ity										
Kiowa	1614			89					6.9	48.8	22.7	44.9
Riley	2020			111					6.9	48.9	22.4	46.0
Sumner	1530	1441	1485	84					6.9	49.0	23.2	45.3
Wichita	1836	1012	1424	101					7.0	49.5	22.5	45.9
MOMONT												
Hybristar	1849			102					6.9	48.4	22.2	46.2
Hybrisurf	2005	1871	1938	110					6.7	48.6	20.9	47.4
Kadore	2169			119					7.4	49.5	22.9	43.7
Mean	1818	1421							6.9	49.2	22.6	45.3
CV	15	29							4.5	1.4	3.1	1.6
LSD (0.05)	397	699							NS	1.0	1.5	1.6

Garden City, Kansas

Johnathon Holman Kansas State University

Planted: 9/14/2009 at 5 lb/a

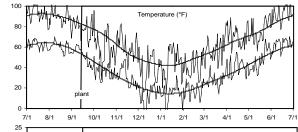
Harvested: 6/25/2010 Herbicides: Prowl Insecticides: None Irrigation: Yes Previous Crop: Wheat

Soil Test: N=12 ppm, P=140 ppm, K=552 ppm, pH=8.1

Fertilizer: 6-29-0 lb N-P-K fertilizer in fall

160-0-0-12 lb N-P-K-S fertilizer in spring

Soil Type: Ulyssess-Richfield silt loam
Elevation: 2874 ft Latitude: 37° 99'N



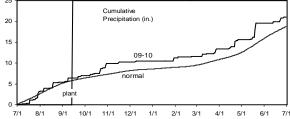


Table 22. Results for the 2010 National Winter Canola Variety Trial at Garden City, KS

				Yield (% of	'			Plant		Test		
Name		Yield (lb)/a)	test avg.)	Win	ter Surv	ival (%)	Height	Moisture	Weight	Protein	Oil
	2010	2009	2-Yr.	2010	2010	2009	2-Yr.	(in.)	(%)	(lb/bu)	(%)	(%)
Alabama A&M	Univer	sity										
AAMU-18-07	1889			80	50			43	7.0	50.7	28.4	38.6
AAMU-33-07	2392			102	67			44	6.9	51.9	28.7	38.0
Croplan Genet	ics											
HyClass110W	1651			70	37			44	8.0	51.6	30.7	36.5
HyClass115W	2591			110	83			47	6.8	52.5	29.4	38.6
HyClass154W	2354			100	60			50	7.0	52.7	29.1	37.5
DEKALB												
DKW41-10	2192			93	73			40	6.7	53.8	32.1	35.7
DKW46-15	2431			104	80			48	6.5	51.7	28.7	38.5
DKW47-15	2246			96	70			46	6.9	52.5	29.6	38.4
DL Seeds Inc.												
Baldur	2755			117	73			49	6.8	54.6	27.9	37.4
Dimension	1861			79	40			44	8.2	52.8	28.6	38.5
Dynastie	2620			112	60			46	7.7	52.7	27.0	39.3
Flash	2082			89	47			50	8.6	52.5	29.6	37.7
Safran	2739			117	67			48	7.7	51.9	28.2	37.9
Sitro	2203			94	53			46	6.9	52.6	28.3	37.5
Visbv	2888			123	73			44	6.8	52.7	26.9	38.9
High Plains Cr		elopmen	t	0				•	0.0	02		
HPX-501	2409			103	73			49	6.7	51.8	29.6	39.2
HPX-6271	2663			113	77			47	6.8	53.0	28.9	39.2
HPX-7019	2625			112	83			47	6.7	53.2	30.0	38.5
HPX-7127	2523			107	70			47	7.4	52.5	29.5	38.6
HPX-7228	2783			119	90			49	6.9	53.5	28.4	38.1
HPX-7341	2627			112	90			47	6.6	53.9	29.5	38.6
Kansas State I					- 00				0.0	00.0	20.0	00.0
Kiowa	2531			108	87			51	7.3	51.9	30.2	36.9
KS3132	2650			113	87			48	7.1	52.6	29.0	39.0
KS4426	2704			115	87			51	7.7	53.5	29.5	37.8
KS4475	2719			116	83			50	7.6	52.9	29.8	38.4
Rilev	2981			127	83			52	6.6	53.5	29.3	38.6
Sumner	2897			123	87			48	6.6	52.7	28.9	39.6
Wichita	2805			119	90			50	7.1	53.2	29.7	38.7
MOMONT				110	- 00					00.2	20.1	
Chrome	2858			122	70			50	7.3	53.2	28.4	39.1
Hybristar	1389			59	27			44	9.3	50.6	29.3	38.1
Hybrisurf	1668			71	27			44	7.7	52.3	28.6	38.9
Kadore	3035			129	87			47	6.9	53.2	29.4	36.9
MH06E10	1362			58	27			46	9.5	51.4	29.7	37.3
MH06E11	1740			74	43			45	8.6	51.7	29.3	38.1
MH06E4	2368			101	30			50	9.4	51.7	30.7	37.3
MH905492	380			16	10			40	9.4	J1.1	30.7	38.1
IVII IBUUHBA	300			10	10			40			30.0	JU. I

Table 22. Results for the 2010 National Winter Canola Variety Trial at Garden City, KS

				Yield (% of				Plant		Test		
Name		Yield (lb	/a)	test avg.)	Win	ter Surv	ival (%)	Height	Moisture	Weight	Protein	Oil
	2010	2009	2-Yr.	2010	2010	2009	2-Yr.	(in.)	(%)	(lb/bu)	(%)	(%)
Southern Illino	ois Univ	ersity										
KSIU331	2430			103	83			52	6.8	53.0	29.2	38.8
University of A	Arkansa	S										
ARC00005-2	2311			98	63			50	7.7	52.5	29.4	37.9
ARC00024-2	2060			88	57			53	9.8	50.9	30.3	36.9
ARC2189-2	2411			103	70			51	7.3	52.6	30.0	37.9
ARC99009-1	2181			93	57			48	6.8	53.7	29.1	38.4
Virginia State	Univers	ity										
Virginia	2616			111	70			43	7.3	51.7	29.4	37.4
Mean	2348				65			47	7.4	52.5	29.3	38.1
CV	12				15			6	8.1	2.0	1.7	1.3
LSD (0.05)	445				16			5	1.0	1.7	1.0	1.0

Hutchinson, Kansas

William Heer

Kansas State University

Planted: 9/25/2009 at 5 lb/a in 9-in. rows

Swathed: 6/8/2010 Harvested: 6/18/2010 Herbicides: Treflan and Select

Insecticides: Warrior Irrigation: None Previous Crop: Wheat Soil Test: NA

Fertilizer: 75-0-0 lb N-P-K fertilizer in fall

50-0-0 lb N-P-K fertilizer in spring

Soil Type: Ost silt loam

Elevation: 1570 ft Latitude: 37° 56'N

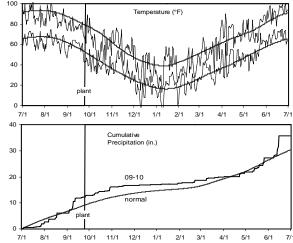


Table 23. Results for the 2010 National Winter Canola Variety Trial at Hutchinson, KS

				Yield (% of				Plant		Test		
Name		Yield (It	o/a)	test avg.)	Win	er Surv	ival (%)	Height	Moisture	Weight	Protein	Oil
	2010	2009	2-Yr.	2010	2010	2009	2-Yr.	(in.)	(%)	(lb/bu)	(%)	(%)
Alabama A&M	Univer	sity										
AAMU-18-07	1963	692	1327	95					7.9	50.9	25.4	42.2
AAMU-33-07	2203	1082	1643	106					8.7	52.9	24.3	41.3
Croplan Genet	ics											
HyClass110W	1647	794	1221	79					8.4	51.6	25.8	41.1
HyClass115W	2150	609	1379	104					8.1	51.1	25.3	42.6
HyClass154W	1806	1251	1529	87					8.6	52.7	25.9	38.4
DÉKALB												
DKW41-10	1674	580	1127	81					8.3	52.1	27.6	39.4
DKW46-15	1753	1050	1402	85					8.4	51.2	25.2	42.4
DKW47-15	2031	782	1406	98					8.7	51.5	26.5	40.7
DL Seeds Inc.	2001	702	1 100						0.7	01.0	20.0	10.7
Baldur	2145	1394	1770	103					7.7	52.2	22.4	42.8
Dimension	1911	697	1304	92					8.5	52.5	23.6	43.1
Dynastie	2498			120					8.7	52.4	24.0	42.2
Flash	2030	1366	1698	98					8.8	51.7	25.2	41.1
Safran	2361	1513	1937	114					8.0	52.8	24.2	41.7
Sitro	2390	1313	1889	115					8.1	52.5	24.2	41.4
Visby	2432	1274	1853	117					8.1	52.4	23.7	41.3
High Plains Cr				117					0.1	52.4	25.1	71.
HPX-501	1875	1318	1596	90					8.0	52.1	25.4	42.3
HPX-6271	2080	1259	1669	100					7.9	51.9	25.3	42.8
HPX-7019	2092	1239		100					7.9 7.4	51.9	23.3 24.7	42.8
HPX-7019	2092 2213			107					8.3	52.1	24.7 25.3	41.4
				-								
HPX-7228	2093			101					7.8	51.6	25.0	41.5
HPX-7341	2389			115					8.0	52.6	25.3	41.9
Kansas State		-	4555	00					0.4	50.0	04.0	40.6
Kiowa	1989	1120	1555	96					8.4	50.9	24.8	40.6
KS3132	2338	1530	1934	113					7.9	52.1	25.2	40.9
KS4426	1957			94					7.6	52.8	24.9	40.5
KS4475	1906			92					7.9	52.4	26.2	40.0
Riley	2242	1479	1860	108					8.0	51.7	25.4	41.6
Sumner	1786	946	1366	86					8.5	51.9	26.7	41.
Wichita	2047	1238	1643	99					8.4	51.8	26.0	41.
MOMONT												
Chrome	2400			116					8.0	52.7	23.1	42.
Hybristar	2173	869	1521	105					8.4	52.3	25.1	40.7
Hybrisurf	2268	777	1522	109					7.7	51.9	23.1	43.4
Kadore	2206	1465	1835	106					8.7	53.4	25.6	38.8
MH06E10	1950			94					8.3	52.6	24.4	41.4
MH06E11	2274			110					8.0	52.5	23.1	42.7
MH06E4	1909			92					8.3	51.6	25.0	40.8
MH905492	1604			77					8.0	51.3	24.8	42.6

Table 23. Results for the 2010 National Winter Canola Variety Trial at Hutchinson, KS

				Yield (% of				Plant		Test		
Name		Yield (lb)/a)	test avg.)	Win	ter Surv	ival (%)	Height	Moisture	Weight	Protein	Oil
	2010	2009	2-Yr.	2010	2010	2009	2-Yr.	(in.)	(%)	(lb/bu)	(%)	(%)
Southern Illine	ois Univ	ersity										
KSIU331	2113			102					8.5	52.5	25.9	40.1
University of A	Arkansa	s										
ARC00005-2	2069	864	1466	100					8.1	52.0	25.3	40.4
ARC00024-2	2127	936	1532	103					8.5	52.6	26.8	38.9
ARC2189-2	2102	1148	1625	101					8.4	51.4	26.2	39.8
ARC99009-1	1957			94					8.6	51.3	24.9	41.3
Virginia State	Univers	ity										
Virginia	1967	876	1421	95					7.6	51.1	23.8	42.8
Mean	2074	1084							8.2	52.0	25.0	41.4
CV	12	25							9.0	1.3	3.8	2.9
LSD (0.05)	398	433							1.2	1.1	1.9	2.4

Manhattan, Kansas

Michael Stamm Kansas State University

Planted: 9/12/2009 at 5 lb/a in 9-in. rows

Harvested: 6/23/2010
Herbicides: Select
Insecticides: None
Irrigation: None
Previous Crop: Soybean
Soil Test: NA

Fertilizer: 75-0-0 lb N-P-K fertilizer in fall

75-0-0 lb N-P-K fertilizer in spring

Soil Type: Smolan silt loam

Elevation: 1064 ft Latitude: 39° 12'N
Comments: Severe sulfur deficiency in the third

replication. Only two reps summarized.

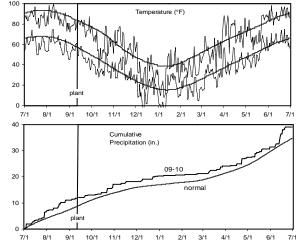


Table 24. Results for the 2010 National Winter Canola Variety Trial at Manhattan, KS

Table 24. Resu				Yield (% of		,		Plant		Test		
Name		Yield (lb	/a)	test avg.)	Win	ter Surv	ival (%)	Height	Moisture	Weight	Protein	Oil
	2010	2009	2-Yr.	2010	2010	2009	2-Yr.	(in.)	(%)	(lb/bu)	(%)	(%)
Alabama A&M	Univers	sity						` '	` '		` '	
AAMU-18-07	1876	226	1051	115	87	63	75	43	7.8	45.7	23.9	41.6
AAMU-33-07	2385	974	1679	146	100	80	90	49	8.7	49.7	23.4	42.3
Croplan Genet	ics											
HyClass110W	2210	149	1180	136	85	57	71	47	8.5	49.5	24.8	40.2
HyClass115W	1231	332	781	76	100	53	77	49	7.5	46.7	24.3	41.3
HyClass154W	1584	976	1280	97	100	83	92	48	8.7	46.9	24.7	37.7
DEKALB												
DKW41-10	1553	697	1125	95	100	83	92	41	8.4	47.9	24.4	39.4
DKW46-15	1590	557	1073	98	100	90	95	49	8.1	48.1	23.9	42.2
DKW47-15	1870	688	1279	115	100	80	90	51	8.0	48.5	24.8	41.5
DL Seeds Inc.												
Baldur	1874	1089	1481	115	98	80	89	51	8.3	48.5	23.2	40.2
Dimension	2444	970	1707	150	90	77	83	52	9.8	48.4	22.4	44.0
Dynastie	2717			167	98			50	8.1	50.5	22.1	42.9
Flash	1981	1045	1513	122	90	77	83	53	7.6	49.2	24.7	40.4
Safran	1823	1144	1483	112	100	70	85	48	8.6	46.3	23.4	39.9
Sitro	2671	1424	2048	164	100	87	93	49	8.3	50.9	22.7	42.3
Visby	2176	688	1432	134	100	83	92	49	8.0	49.2	23.2	38.4
High Plains Cr	op Dev	elopmen	t									
HPX-501	2271	532	1401	139	100	90	95	51	7.7	49.0	25.8	40.2
HPX-6271	1987	1248	1617	122	100	90	95	48	8.6	49.1	24.8	41.8
HPX-7019	1601			98	100			53	8.5	47.7	25.7	39.4
HPX-7127	1337			82	100			49	9.2	46.6	25.1	39.1
HPX-7228	2342			144	100			48	8.5	47.6	23.9	41.6
HPX-7341	2492			153	100			53	8.4	49.1	24.9	42.4
Kansas State I	Jnivers	ity										
Kiowa	1407	971	1189	86	100	90	95	53	8.9	47.5	25.1	37.7
KS3132	1946	1278	1612	119	100	87	93	53	8.1	50.1	23.6	42.0
KS4426	2175			134	100			52	8.6	50.4	23.6	41.6
KS4475	1828			112	90			51	8.6	49.4	25.1	39.9
Riley	1985	1353	1669	122	98	83	90	49	8.1	49.4	23.8	42.6
Sumner	2385	479	1432	146	100	77	88	51	6.9	50.6	24.6	42.6
Wichita	2102	970	1536	129	100	80	90	51	8.2	50.4	24.8	41.7
MOMONT												
Chrome	2289			141	100			52	8.3	49.4	22.9	41.9
Hybristar	2246	666	1456	138	90	67	78	50	8.3	49.8	23.6	41.7
Hybrisurf	2377	680	1528	146	100	77	88	52	9.0	49.3	22.2	43.6
Kadore	2040	923	1481	125	100	80	90	46	8.7	47.7	23.9	37.7
MH06E10	2365			145	83			55	8.4	50.4	24.1	40.9
MH06E11	2230			137	100			52	8.1	49.6	22.6	41.8
MH06E4	2154			132	95			53	8.4	49.6	23.5	40.6
MH905492	2296			141	90			51	6.9	49.8	23.9	42.9

Table 24. Results for the 2010 National Winter Canola Variety Trial at Manhattan, KS

				Yield (% of				Plant		Test		
Name		Yield (Ik	o/a)	test avg.)	Win	ter Surv	ival (%)	Height	Moisture	Weight	Protein	Oil
	2010	2009	2-Yr.	2010	2010	2009	2-Yr.	(in.)	(%)	(lb/bu)	(%)	(%)
Southern Illino	ois Univ	ersity										
KSIU331	2601			160	100			54	8.5	49.6	24.7	42.3
University of A	Arkansa	s										
ARC00005-2	2074	974	1524	127	95	80	88	53	9.4	47.9	24.8	39.6
ARC00024-2	2075	984	1530	127	90	83	86	52	9.0	49.5	25.2	40.5
ARC2189-2	1896	1017	1457	116	98	80	89	51	8.8	48.6	25.1	40.7
ARC99009-1	1727			106	100			52	8.7	48.8	24.1	40.0
Virginia State	Univers	ity										
Virginia	2421	718	1570	149	98	77	87	45	9.2	50.1	23.6	42.1
Mean	2063	861			97	79	88	50	8.4	48.9	24.1	41.0
CV	21	37			5	128	67	4	11.5	2.9	2.1	3.2
LSD (0.05)	NS	519			11	16	13	4	NS	NS	1.1	2.7

Marquette, Kansas

Dale Ladd

Kansas State University

Planted: 9/23/2009 at 5 lb/a in 8-in. rows

Harvested: 6/24/2010
Herbicides: None
Insecticides: None
Irrigation: None
Previous Crop: Wheat
Soil Test: NA

Fertilizer: 50-0-0 lb N-P-K fertilizer in fall

50-0-0 lb N-P-K fertilizer in spring

Soil Type: Roxbury silty clay loam

Elevation: 1414 ft Latitude: 38° 34'N

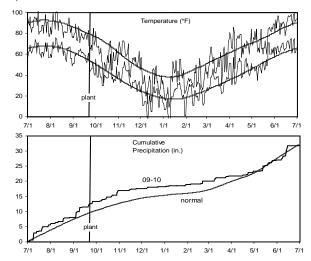


Table 25. Results for the 2010 National Winter Canola Variety Trial at Marquette, KS

			·	Yield (% of				Plant		Test	·	
Name		Yield (II	o/a)	test avg.)	Win	ter Survi	ival (%)	Height	Moisture	Weight	Protein	Oil
	2010	2009	2-Yr.	2010	2010	2009	2-Yr.	(in.)	(%)	(lb/bu)	(%)	(%)
Croplan Genet	ics											
HyClass110W	1903			92	98				7.8	49.0	25.6	41.8
HyClass115W	1812			88	99				7.6	48.4	25.3	42.0
HyClass154W	1975			96	98				8.0	49.3	25.3	41.1
DEKALB												
DKW41-10	1570			76	98				8.2	50.1	26.1	41.4
DKW46-15	1895			92	97				7.1	49.6	23.9	43.4
DKW47-15	1831			89	99				7.6	49.6	25.6	41.9
DL Seeds Inc.												
Flash	2557			124	97				8.2	49.2	24.0	43.1
Safran	2285			111	98				7.6	49.7	23.6	43.5
Sitro	2858			139	97				7.7	50.0	23.4	42.8
Kansas State I	Jniversi	ity										
Kiowa	1733			84	100				7.4	49.4	25.3	41.4
Riley	1938			94	100				7.9	49.6	24.4	43.1
Sumner	2006			97	99				8.0	49.9	24.9	42.7
Wichita	1879			91	99				7.5	50.1	26.0	41.7
MOMONT												
Hybristar	2054			100	93				7.6	49.1	24.5	42.3
Hybrisurf	2334			113	91				8.2	48.9	23.1	44.1
Kadore	2376			115	100				7.7	50.3	24.1	41.4
Mean	2063				98				7.7	49.5	24.7	42.4
CV	14				3				7.1	1.3	2.0	1.5
LSD (0.05)	411				5				NS	0.9	1.0	1.4

Clovis, New Mexico

Sangu Angadi

New Mexico State University

Planted: 9/15/2009 at 6 lb/a in 6-in. rows

Harvested: 6/11 to 6/23/2010

Herbicides: None

Insecticides: Lorsban and Trimax

Irrigation: 11.5 in. Previous Crop: Fallow

Soil Test: P=17 ppm, K=526 ppm, and pH=7.5 Fertilizer: 60-25-0-10 lb N-P-K-S fertilizer in fall

40-0-0 lb N-P-K fertilizer in spring

Soil Type: Olton clay loam

Elevation: 4435 ft Latitude: 35° 103'N

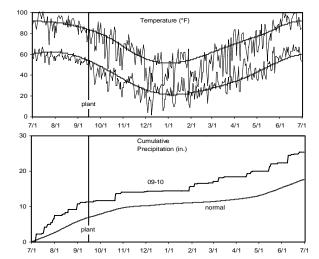


Table 26. Results for the 2010 National Winter Canola Variety Trial at Clovis, NM

				Yield (% of				Plant		Test		
Name		Yield (II	o/a)	test avg.)	Win	ter Surv	ival (%)	Height	Moisture	Weight	Protein	Oil
	2010	2009	2-Yr.	2010	2010	2009	2-Yr.	(in.)	(%)	(lb/bu)	(%)	(%)
Croplan Genet	ics											
HyClass110W	3505			101				42	4.7	52.5	28.5	38.8
HyClass115W	3368			97				46	5.1	51.8	29.5	39.1
HyClass154W	3618			104				50	5.5	51.9	28.6	38.5
DEKALB												
DKW41-10	3582			103				36	5.1	50.1	30.6	38.2
DKW46-15	3525			102				44	5.4	52.0	28.4	40.0
DKW47-15	3260			94				46	4.9	51.7	27.3	40.4
DL Seeds Inc.												
Dimension	3238			94				48	5.2	52.5	27.6	39.9
Flash	3260			94				48	5.3	52.4	26.7	39.9
Safran	3635			105				48	5.7	51.2	26.4	40.9
Sitro	3544			102				49	5.2	53.0	27.4	39.4
Kansas State l	Jniversi	ity										
Kiowa	3338			96				51	4.9	51.9	28.9	38.4
Sumner	3657			106				46	5.3	52.4	28.2	39.7
Wichita	3487			101				49	5.1	51.4	27.7	40.3
MOMONT												
Hybristar	3427			99				47	5.1	51.4	27.8	40.3
Hybrisurf	3162			91				49	5.4	51.5	28.3	40.3
Kadore	3799			110				43	4.9	51.9	28.4	37.2
Mean	3463							46	5.2	51.8	28.1	39.4
CV	10							6	8.4	2.3	2.9	2.6
LSD (0.05)	NS							4	NS	NS	1.7	NS

Farmington, New Mexico

Mick O'Neill and Curtis Owen New Mexico State University

Planted: 9/3/2009 at 5 lb/a in 10-in. rows

Harvested: 7/29/2010
Herbicides: None
Insecticides: None
Irrigation: 26 in.
Previous Crop: Fallow
Soil Test: NA

Fertilizer: 10-52-60 lb N-P-K fertilizer in fall

105-0-0 lb N-P-K fertilizer in spring

Soil Type: Doak sandy loam

Elevation: 5640 ft Latitude: 35° 108'N

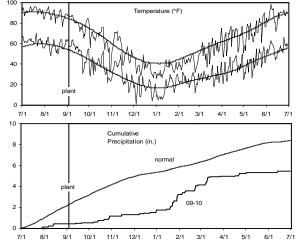


Table 27. Results for the 2010 National Winter Canola Variety Trial at Farmington, NM

-				Yield (% of				Plant		Test		
Name		Yield (II	o/a)	test avg.)	Wint	er Survi	val (%)		Moisture	Weight	Protein	Oil
	2010	2009	2-Yr.	2010	2010	2009	2-Yr.	(in.)	(%)	(lb/bu)	(%)	(%)
Alabama A&M	Univers	sity										
AAMU-18-07	2132	2727	2429	71				41	6.2	36.5	27.4	37.5
AAMU-33-07	3157	4156	3657	106				45	6.3	40.4	27.5	38.5
Croplan Genet	tics											
HyClass110W	2253			75				39	7.4	36.7	29.5	34.5
HyClass115W	2452			82				39	6.7	41.0	28.1	38.0
HyClass154W	2581	4550	3566	86				41	9.4	35.4	27.3	35.8
DEKALB												
DKW41-10	1935			65				33	11.2	36.2	29.2	34.7
DKW46-15	2351			79				43	6.7	40.6	27.3	39.7
DKW47-15	2868			96				42	9.6	36.1	28.5	35.6
DL Seeds Inc.												
Baldur	2493	4726	3609	83				45	9.8	38.4	28.0	37.0
Dimension	2800	3343	3071	94				43	6.8	40.6	27.7	37.1
Dynastie	3430			115				42	6.5	40.1	27.7	38.4
Flash	3191	5717	4454	107				44	9.3	37.4	27.5	37.5
Safran	4118	4043	4081	138				45	9.3	39.2	26.8	37.7
Sitro	4459	5166	4812	149				43	6.0	44.4	27.5	40.0
Visby	3439	4363	3901	115				45	6.5	43.1	28.1	39.2
High Plains Cr	-	-										
HPX-501	3055	4421	3738	102				46	8.3	37.7	27.6	35.9
HPX-6271	2863	4440	3652	96				44	7.2	38.6	28.2	38.6
HPX-7019	3513			118				45	8.0	42.0	27.7	39.7
HPX-7127	3085			103				43	6.9	41.3	28.0	38.9
HPX-7228	2574			86 98				42 46	9.2	33.6	26.0	35.4
HPX-7341 Kansas State	2937			90				40	6.7	39.3	28.1	36.4
Kiowa	2764	4182	3473	92				45	6.4	41.2	27.0	37.8
KS3132	2958	3183	3070	99				41	7.0	40.0	27.0	38.5
KS3254	3559	5103 5104	4331	119				47	7.0 7.4	43.2	28.5	38.9
KS4426	3119			104				42	6.2	41.5	27.7	38.0
KS4475	3857			129				42	6.7	45.8	28.4	39.8
Riley	3570	3862	3716	119				43	6.8	41.0	27.8	38.1
Sumner	2469	2681	2575	83				40	6.7	38.2	27.7	36.9
Wichita	2541	4726	3634	85				40	7.0	37.9	28.5	37.1
MOMONT	2011	0	0001					10	7.0	07.0	20.0	07.1
Chrome	3421			114				44	9.2	38.6	27.3	36.7
Hybristar	3105	3939	3522	104				42	7.9	38.1	27.1	35.7
Hybrisurf	3862	5868	4865	129				43	10.7	38.8	26.5	40.7
Kadore	3181	3257	3219	106				43	8.3	39.7	26.2	37.8
MH06E10	3429			115				42	10.4	41.2	27.7	37.8
MH06E11	3028			101				41	7.5	40.0	26.4	36.7
MH06E4	2827			95				45	12.0	36.0	27.8	36.6
MH905492	3065			103				40	8.6	37.5	27.5	36.9

Table 27. Results for the 2010 National Winter Canola Variety Trial at Farmington, NM

				Yield (% of				Plant		Test		
Name		Yield (lb	o/a)	test avg.)	Win	ter Survi	val (%)	Height	Moisture	Weight	Protein	Oil
	2010	2009	2-Yr.	2010	2010	2009	2-Yr.	(in.)	(%)	(lb/bu)	(%)	(%)
University of A	Arkansa	s										
ARC00005-2	2956	4242	3599	99				42	8.3	41.0	28.3	37.1
ARC00024-2	1670	3450	2560	56				46	8.1	37.0	29.1	33.9
ARC2189-2	2628	3969	3298	88				46	8.0	39.2	28.2	38.8
ARC99009-1	2423			81				44	7.9	37.3	28.9	34.6
Virginia State	Univers	ity										
Virginia	3408	4382	3895	114				41	8.7	38.3	28.6	36.7
Mean	2989	4150						43	7.9	39.3	27.8	37.4
CV	19	25						9	36.9	10.6	3.4	5.1
LSD (0.05)	936	1669						NS	NS	NS	NS	NS

Enid, Oklahoma

John Lamle

Johnston Seed Company

Planted: 9/24/2009 at 5 lb/a in 9-in. rows

Swathed: 6/3/2010
Harvested: 6/11/2010
Herbicides: Treflan
Insecticides: Warrior
Irrigation: None
Previous Crop: Wheat
Soil Test: NA

Fertilizer: 75-0-0 lb N-P-K fertilizer in fall

75-0-0-20 lb N-P-K-S fertilizer in spring

Soil Type: Silt loam

Elevation: 1227 ft Latitude: 36° 26'N
Comments: Excessive fall growth and sporadic

snow cover caused severe winterkill.

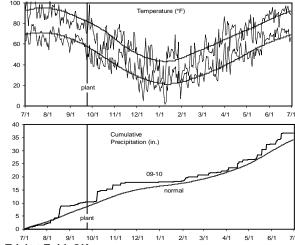


Table 28. Results for the 2010 National Winter Canola Variety Trial at Enid, OK

				Yield (% of	'			Plant		Test		
Name		Yield (Ik	o/a)	test avg.)	Win	ter Surv	ival (%)	Height	Moisture	Weight	Protein	Oil
	2010	2009	2-Yr.	2010	2010	2009	2-Yr.	(in.)	(%)	(lb/bu)	(%)	(%)
Alabama A&M	Univers	sity										
AAMU-18-07	1070	1710	1390	59	20			45	11.3	50.4	26.2	42.7
AAMU-33-07	1615	2488	2051	89	5			45	11.7	51.5	26.7	42.4
Croplan Genet	ics											
HyClass110W	1656	2153	1904	91	12			45	11.1	51.4	27.8	40.2
HyClass115W	2629	1861	2245	144	82			51	11.1	51.4	26.1	43.6
HyClass154W	1987	2198	2093	109	29			50	11.4	51.4	26.4	41.1
DEKALB												
DKW41-10	2495	1835	2165	137	78			44	10.0	52.3	28.1	41.7
DKW46-15	2746	2126	2436	151	57			51	10.2	51.6	25.6	44.8
DKW47-15	2270	1933	2102	125	28			49	10.7	51.5	26.7	42.5
DL Seeds Inc.												
Baldur	1490	2697	2093	82	29			46	11.9	51.1	26.6	41.1
Dimension	1233	2651	1942	68	2			46	11.8	51.4	25.6	42.5
Dynastie	2230			122	22			51	11.0	51.8	24.3	43.6
Flash	1077	2517	1797	59	4			47	11.6	51.0	26.8	41.8
Safran	1799	2731	2265	99	4			48	11.2	51.6	26.1	43.1
Sitro	1606	1907	1757	88	5			43	11.5	51.9	26.5	41.2
Visbv	2535	2447	2491	139	18			49	10.4	51.9	24.4	43.4
High Plains Cr	op Dev	elopmen	t						-			
HPX-501	2625	2587	2606	144	30			51	10.6	52.0	27.4	42.0
HPX-6271	2296	2532	2414	126	32			48	11.1	51.9	26.9	43.1
HPX-7019	2731			150	35			50	10.6	52.0	26.8	42.3
HPX-7127	2623			144	43			50	10.7	51.7	27.1	42.4
HPX-7228	2901			159	40			49	10.3	53.0	25.6	42.5
HPX-7341	1874			103	13			49	11.1	51.5	26.6	42.9
Kansas State l				.00						00		
Kiowa	2205	2211	2208	121	60			51	11.3	51.9	27.1	41.3
KS3132	2565	2578	2571	141	47			50	10.1	51.8	25.9	42.8
Riley	2190	2698	2444	120	27			49	11.1	51.6	27.3	43.2
KS4426	2520			138	45			51	10.9	51.9	25.9	42.7
KS4475	2632			145	25			54	11.0	52.2	27.8	41.4
Sumner	2307	2465	2386	127	68			51	11.4	52.1	26.7	43.2
Wichita	2591	2547	2569	142	60			49	10.8	52.0	26.1	42.8
MOMONT										02.0		
Chrome	1756			96	5			49	10.9	51.8	25.5	43.2
Hybristar	262	1792	1027	14	1			45	11.3	50.1		
Hybrisurf	244	1835	1040	13	2			43	10.3	51.6	25.6	43.3
Kadore	2344	2503	2424	129	63			48	10.7	52.4	26.4	40.9
MH06E10	407			22	1			49	11.8	51.3	25.9	42.5
MH06E11	583			32	2			45	11.6	51.5	25.3	42.8
MH06E4	276			15	27			45 47	11.3	50.9	25.1	43.1
MH905492	108			6	1			47 45	10.4	51.4	25.5 27.5	43.1
IVII IBUU4BZ	100			Ü	ı			40	10.4	51.4	۵. اے	41.4

Table 28. Results for the 2010 National Winter Canola Variety Trial at Enid, OK

				Yield (% of				Plant		Test		
Name		Yield (lb	o/a)	test avg.)	Win	ter Surv	ival (%)	Height	Moisture	Weight	Protein	Oil
	2010	2009	2-Yr.	2010	2010	2009	2-Yr.	(in.)	(%)	(lb/bu)	(%)	(%)
Southern Illino	ois Unive	ersity										
KSIU331	2678			147	73			53	11.2	52.1	25.5	43.3
University of A	Arkansas	s										
ARC00005-2	1644	2592	2118	90	12			49	11.8	51.4	26.7	42.3
ARC00024-2	1299	2254	1776	71	5			55	12.7	51.3	27.6	39.4
ARC2189-2	1441	2551	1996	79	4			48	11.8	50.6	26.9	41.6
ARC99009-1	1898			104	20			46	11.3	51.8	27.2	41.3
Virginia State	Universi	ity										
Virginia	1055	2470	1762	58	2			44	11.8	50.3	27.6	41.3
Mean	1821	2330			27			48	11.1	51.6	26.5	42.3
CV	32	10			65			6	7.2	1.2	3.0	1.6
LSD (0.05)	938	395			28			4	1.3	1.0	1.8	1.5

Fort Cobb, Oklahoma

Chad Godsey

Oklahoma State University

Planted: 9/30/2009 at 5 lb/a in 7.5-in. rows

 Swathed:
 5/28/2010

 Harvested:
 6/2/2010

 Herbicides:
 1.5 pt/a Treflan

Insecticides: None Irrigation: None Previous Crop: Wheat

Soil Test: P=50 ppm, K=426 ppm, and pH=7.1 Fertilizer: 43-23-0 lb N-P-K fertilizer in fall

100-0-0-20 lb N-P-K-S fertilizer in spring

Soil Type: Sandy loam

Elevation: 1255 ft Latitude: 35° 5'N

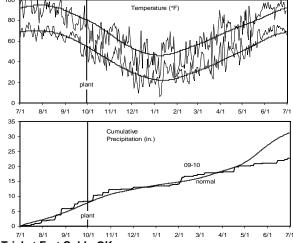


Table 29. Results for the 2010 National Winter Canola Variety Trial at Fort Cobb, OK

				Yield (% of				Plant		Test		
Name		Yield (II		test avg.)		ter Surv		Height		Weight		Oil
	2010	2009	2-Yr.	2010	2010	2009	2-Yr.	(in.)	(%)	(lb/bu)	(%)	(%)
Alabama A&M	Univer	sity										
AAMU-18-07	2277			96				40	5.3	49.1	24.8	42.2
AAMU-33-07	2348			99				40	4.9	50.6	24.7	41.9
Croplan Genet	ics											
HyClass110W	2118			89				40	5.4	50.4	26.4	40.9
HyClass115W	2410			101				42	5.4	50.3	26.5	41.7
HyClass154W	2161			91				44	5.3	50.2	27.1	38.9
DEKALB												
DKW41-10	1853			78				37	5.2	49.9	29.4	39.2
DKW46-15	2072			87				41	5.5	50.2	25.6	41.8
DKW47-15	2360			99				44	5.2	50.6	26.4	40.3
DL Seeds Inc.												
Baldur	2343			99				44	5.4	50.7	25.0	40.4
Dimension	2629			111				42	5.2	50.5	24.8	41.8
Dynastie	2624			110				42	5.3	49.7	23.6	42.0
Flash	2140			90				43	5.1	49.6	25.8	41.6
Safran	2451			103				41	5.0	50.9	25.6	40.7
Sitro	2740			115				44	5.0	50.6	25.0	40.5
Visby	2806			118				42	5.1	50.7	24.3	40.7
High Plains Cr	-	-	ıt									
HPX-501	2160			91				41	5.2	50.9	27.2	40.9
HPX-6271	2337			98				42	5.2	50.1	26.5	41.4
HPX-7019	2492			105				41	5.4	50.7	26.6	40.9
HPX-7127	2441			103				42	5.3	50.3	25.9	40.2
HPX-7228	2433			102				40	5.0	51.2	25.2	41.2
HPX-7341	2519			106				42	5.1	51.6	26.8	40.6
Kansas State I		-										
Kiowa	2341			98				41	5.3	50.5	26.1	40.5
KS3132	2384			100				43	5.0	50.7	25.4	41.5
KS4426	2340			98				44	5.2	50.6	25.4	41.5
KS4475	2320			98				44	5.0	50.7	26.5	40.8
Riley	2450			103				40	5.1	50.9	25.9	41.9
Sumner	2343			99				41	5.0	50.3	26.2	41.2
Wichita	2229			94				40	5.2	51.0	26.3	40.7
MOMONT												
Chrome	2659			112				40	5.2	50.6	24.0	42.3
Hybristar	2340			98				43	5.1	50.1	25.9	40.6
Hybrisurf	2420			102				41	5.4	49.9	24.3	42.1
Kadore	2349			99				39	5.3	51.3	25.7	39.2
MH06E10	2603			110				45	5.3	50.3	25.6	40.4
MH06E11	2614			110				45	5.2	50.1	24.4	40.9
MH06E4	2741			115				43	5.3	50.1	24.7	41.2
MH905492	2527			106				42	5.4	50.3	25.5	41.8

Table 29. Results for the 2010 National Winter Canola Variety Trial at Fort Cobb, OK

				Yield (% of				Plant		Test		
Name		Yield (lb	/a)	test avg.)	Win	ter Surv	ival (%)	Height	Moisture	Weight	Protein	Oil
	2010	2009	2-Yr.	2010	2010	2009	2-Yr.	(in.)	(%)	(lb/bu)	(%)	(%)
Southern Illino	ois Univ	ersity										
KSIU331	2276			96				43	5.3	51.1	25.5	40.9
University of A	Arkansa	S										
ARC00005-2	2222			93				43	5.2	51.1	25.1	41.6
ARC00024-2	2257			95				46	5.3	49.1	27.2	39.3
ARC2189-2	2145			90				44	5.1	50.5	26.5	40.9
ARC99009-1	2165			91				44	5.2	51.1	26.9	40.4
Virginia State	Univers	ity										
Virginia	2382			100				42	5.1	50.2	26.6	40.5
Mean	2377							42	5.2	50.5	25.8	40.9
CV	8							4	4.7	1.3	2.8	1.5
LSD (0.05)	292							3	NS	1.1	1.5	1.3

Chillicothe, Texas

John Sij

Texas AgriLife Research & Extension Center at Vernon

Planted: 9/23/2009 at 5 lb/a in 10-in. rows

Harvested: 6/7/2010 Herbicides: 1 pt/a Treflan

Insecticides: None
Irrigation: None
Previous Crop: Canola
Soil Test: NA

Fertilizer: 60-20-0 lb N-P-K fertilizer in fall

Soil Type: Abilene clay loam

Elevation: 1401 ft Latitude: 34° 11'N

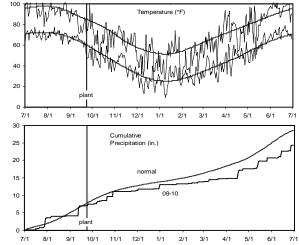


Table 30. Results for the 2010 National Winter Canola Variety Trial at Chillicothe, TX

Table 30. Resu				Yield (% of				Plant		Test		
Name		Yield (It	o/a)	test avg.)	Win	er Surv	ival (%)	Height	Moisture	Weight	Protein	Oil
	2010	2009	2-Yr.	2010	2010	2009	2-Yr.	(in.)	(%)	(lb/bu)	(%)	(%)
Alabama A&M	Univers	sity										
AAMU-18-07	2129			82				49	6.5	51.4	23.3	43.7
AAMU-33-07	2614			100				52	6.9	53.1	25.6	42.2
Croplan Genet	ics											
HyClass110w	2396			92				51	6.5	53.3	24.3	43.2
HyClass115W	2287			88				50	7.1	53.9	25.8	42.8
HyClass154W	2595			100				48	7.4	53.8	26.3	40.9
DEKALB												
DKW41-10	1951			75				42	6.8	55.1	27.5	41.8
DKW46-15	2287			88				48	6.5	53.7	23.5	44.8
DKW47-15	2323			89				50	6.7	53.7	26.8	41.3
DL Seeds Inc.												
Baldur	2623			101				51	7.0	54.6	22.6	44.0
Dimension	2686			103				54	7.0	53.8	23.0	45.1
Dynastie	3312			127				53	6.5	54.6	24.8	43.8
Flash	3149			121				55	7.0	54.6	24.4	44.3
Safran	3158			121				50	6.6	54.6	23.5	43.9
Sitro	2977			114				53	6.7	54.4	22.6	44.4
Visby	2904			111				53	7.0	54.5	23.0	43.6
High Plains Cr	op Dev	elopmen	ıt									
HPX-501	2487			95				52	6.7	54.4	24.7	42.5
HPX-6271	2541			98				52	6.9	54.1	24.2	43.9
HPX-7019	2532			97				55	6.6	53.8	24.9	43.3
HPX-7127	2450			94				50	6.8	53.8	23.9	43.3
HPX-7228	2804			108				48	6.8	55.0	23.8	43.6
HPX-7341	2623			101				56	7.0	54.5	24.7	43.3
Kansas State I	Jnivers	ity										
Kiowa	2514			96				54	7.6	52.9	25.7	41.5
KS3254	2931			113				54	7.1	54.1	24.2	43.8
KS4426	2577			99				54	7.0	54.5	23.7	43.4
KS4475	2550			98				53	7.5	53.7	26.3	41.8
Riley	2641			101				49	7.2	53.9	25.1	43.2
Sumner	2296			88				56	6.7	54.2	26.6	42.9
Wichita	2205			85				48	6.8	52.9	24.8	42.8
MOMONT												
Chrome	3185			122				51	6.6	54.6	22.8	44.6
Hybristar	2623			101				52	6.7	53.8	23.7	43.0
Hybrisurf	2360			91				50	7.0	53.9	23.4	44.6
Kadore	2795			107				44	6.9	53.9	22.9	42.6
MH06E10	2732			105				52	6.5	54.3	22.7	44.1
MH06E11	3086			118				54	6.9	53.9	23.0	45.0
MH06E4	2813			108				49	6.8	54.0	23.2	43.9
MH905492	2550			98				50	6.6	54.2	25.3	43.8

Table 30. Results for the 2010 National Winter Canola Variety Trial at Chillicothe, TX

				Yield (% of				Plant		Test		
Name		Yield (lb	/a)	test avg.)	Win	ter Surv	ival (%)	Height	Moisture	Weight	Protein	Oil
	2010	2009	2-Yr.	2010	2010	2009	2-Yr.	(in.)	(%)	(lb/bu)	(%)	(%)
Southern Illino	ois Univ	ersity										
KSIU331	2777			107				51	7.2	53.5	24.3	43.5
University of A	Arkansa	S										
ARC00005-2	2677			103				55	7.0	53.7	24.9	42.8
ARC00024-2	2124			82				60	7.5	54.5	26.1	41.5
ARC2189-2	2405			92				56	7.1	53.4	24.2	43.7
ARC99009-1	2369			91				56	7.0	54.1	24.2	43.2
Virginia State	Univers	ity										
Virginia	2396			92				52	7.0	53.2	23.9	44.0
Mean	2606							52	6.9	53.9	24.4	43.3
CV	13							78	5.2	1.5	4.6	2.1
LSD (0.05)	539							6	0.6	1.4	2.3	1.8

Halfway, Texas

Calvin Trostle Texas A&M University

Planted: 9/24/2009 at 5 lb/a in 10-in. rows

Harvested: 6/18/2010
Herbicides: 1.5 pt/a Treflan
Insecticides: 3.6 oz/a Warrior T

Irrigation: 14 in. Previous Crop: Fallow

Soil Test: N=6 ppm, P=24 ppm
Fertilizer: 65-20-0-8 lb N-P-K-S fertilizer
Elevation: 3360 ft Latitude: 34° 11'N

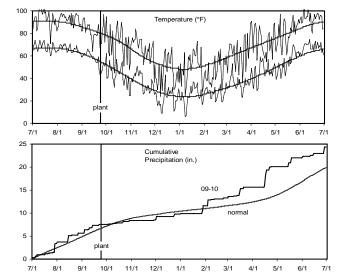


Table 31. Results for the 2010 National Winter Canola Variety Trial at Halfway, TX

				Yield (% of				Plant		Test		
Name		Yield (lb	/a)	test avg.)	Wir	nter Survi	val (%)	Height	Moisture	Weight	Protein	Oil
	2010	2009	2-Yr.	2010	2010	2009	2-Yr.	(in.)	(%)	(lb/bu)	(%)	(%)
Croplan Geneti	cs											
HyClass110W	1037			94				41		45.1	29.1	37.0
HyClass115W	906			82				44		46.8	28.6	38.0
HyClass154W	1015			92				47		48.1	30.3	35.5
DEKALB												
DKW41-10	738			67				38		45.6	30.2	37.0
DKW46-15	1072			97				39		48.2	26.8	39.3
DKW47-15	989			90				43		47.2	30.3	36.8
DL Seeds Inc.												
Dimension	793			72				46		48.8	28.9	37.9
Flash	1156			105				45		48.1	28.9	38.1
Safran	1482			134				45		51.3	28.2	37.8
Sitro	1258			114				45		46.0	28.0	37.1
Kansas State U	niversity	,										
Kiowa	1315			119				45		47.7	28.8	36.2
Sumner	1178			107				42		47.9	28.0	38.3
Wichita	1619			147				43		47.2	28.7	38.0
MOMONT												
Hybristar	994			90				43		46.1	27.1	38.8
Hybrisurf	1205			109				43		49.5	26.4	38.2
Kadore	905			82				42		47.6	29.2	35.4
Mean	1104							43		47.6	28.6	37.5
CV	30							6		5.7	2.1	2.1
LSD (0.05)	319							3		NS	1.3	1.7

Lubbock, Texas

Dick Auld

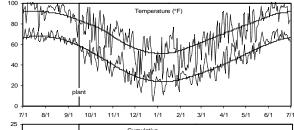
Texas Tech University

Planted: 9/15/2009 at 5 lb/a

Harvested: 5/15/2010
Herbicides: None
Insecticides: Malithion
Irrigation: 8 in.
Previous Crop: Cotton
Soil Test: NA

Fertilizer: 40-0-0 lb N-P-K fertilizer

Soil Type: Acuff and Amarillo fine sandy loams Elevation: 3239 ft Latitude: 33° 35'N



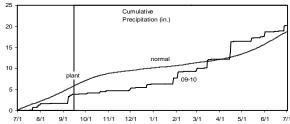


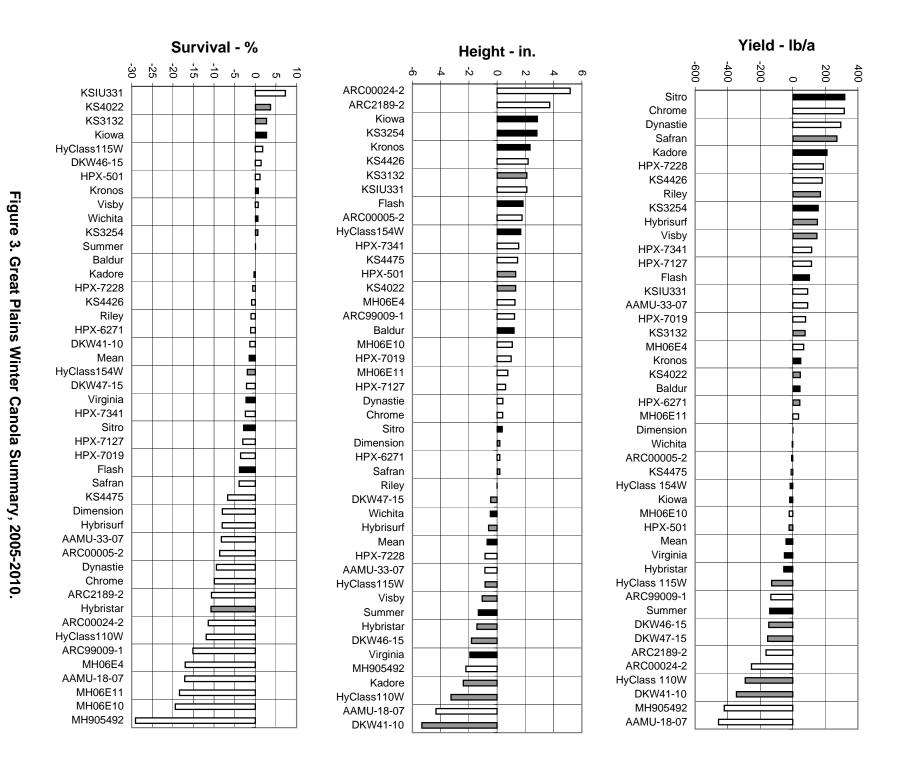
Table 32. Results for the 2010 National Winter Canola Variety Trial at Lubbock, TX

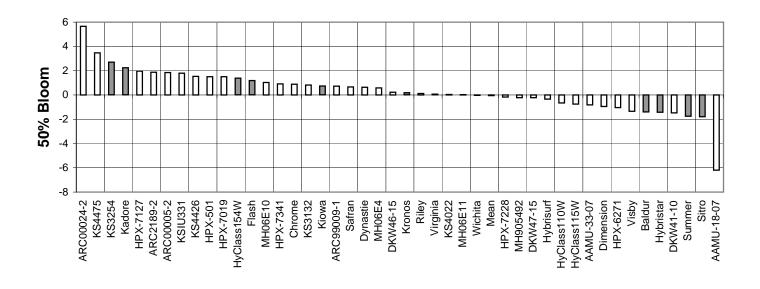
				Yield (% of				Plant		Test		
Name		Yield (lk	o/a)	test avg.)	Win	ter Surv	ival (%)	Height	Moisture	Weight	Protein	Oil
	2010	2009	2-Yr.	2010	2010	2009	2-Yr.	(in.)	(%)	(lb/bu)	(%)	(%)
Alabama A&M	Univer	sity										
AAMU-18-07	1018			71							25.5	39.4
AAMU-33-07	1726			120							25.5	41.1
Croplan Genet	ics											
HyClass110W	352			24							30.1	37.7
HyClass115W	1424			99							26.8	40.4
HyClass154W	913			63							25.8	38.9
DEKALB												
DKW41-10	353			24							31.0	37.9
DKW46-15	988			68							26.0	41.1
DKW47-15	819			57							26.8	38.8
DL Seeds Inc.												
Baldur	1518			105							24.5	42.8
Dimension	1894			131							23.8	44.3
Dynastie	1270			88							23.6	41.8
Flash	962			67							25.5	42.2
Safran	1978			137							25.8	41.5
Sitro	1147			80							24.8	41.4
Visbv	1924			133							26.0	40.4
High Plains Cr		elopmen	t									
HPX-501	1652			115							28.5	40.2
HPX-6271	1151			80							26.6	41.5
HPX-7019	1230			85							29.2	39.2
HPX-7127	1813			126							26.0	42.4
HPX-7228	1286			89							28.8	39.5
HPX-7341	1402			97							26.2	41.6
Kansas State				0.							20.2	11.0
Kiowa	1762			122							26.5	41.5
KS3254	1997			138							26.0	42.4
KS4426	1507			104							25.7	41.4
KS4475	1001			69							27.0	42.1
Riley	2033			141							26.3	42.2
Sumner	1809			125							27.4	42.4
Wichita	1134			79							26.5	42.3
MOMONT	1104			7.5							20.0	72.0
Chrome	1391			96							25.7	40.0
Hybristar	1858			129							26.0	43.0
Hybrisurf	1954			135							26.1	41.0
Kadore	2142			148							25.2	40.4
MH06E10	1572			109							25.5	41.4
MH06E11	1758			122							23.6	44.2
MH06E4	1934			134							26.2	44.2
MH905492	1631			113							20.2 27.1	40.2
WII 1900492	1001			113							۷1.1	40.2

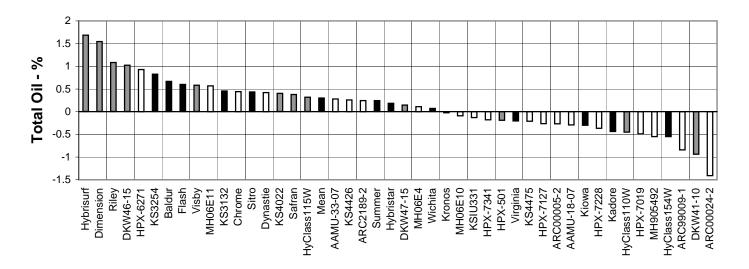
Table 32. Results for the 2010 National Winter Canola Variety Trial at Lubbock, TX

				Yield (% of				Plant		Test		
Name		Yield (lb	/a)	test avg.)	Win	ter Surv	ival (%)	Height	Moisture	Weight	Protein	Oil
	2010	2009	2-Yr.	2010	2010	2009	2-Yr.	(in.)	(%)	(lb/bu)	(%)	(%)
Southern Illino	ois Univ	ersity										
KSIU331	993			69							27.4	41.1
University of A	Arkansa	S										
ARC00005-2	1930			134							27.4	40.6
ARC00024-2	1904			132							26.7	41.0
ARC2189-2	1054			73							26.8	41.0
ARC99009-1	1721			119							26.4	41.1
Virginia State	Univers	ity										
Virginia	1100			76							26.8	38.2
Mean	1442										26.3	41.0
CV	31										4.8	4.2
LSD (0.05)	737										2.6	NS









Note: Values are 6-year moving averages of the differences between each cultivar and the mean of Baldur, Sumner, and Wichita for yield (lb/a), winter survival (%), plant height (in.), 50% bloom date (days), and total oil content (%). The number of observations for each trait is represented by the different colored bars (shown at right).

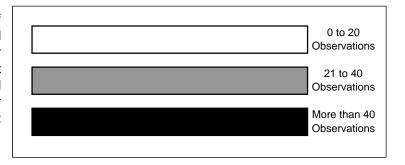


Figure 3. Great Plains Winter Canola Summary, 2005-2010 (continued).

Lamberton, Minnesota

Steve Quiring University of Minnesota

Planted: 8/28/2009 at 5 lb/a in 7.5-in. rows

Harvested: 7/16/2010 Herbicides: 2 pt/a Reglone

Insecticides: None Irrigation: None Previous Crop: Oats

Soil Test: P=21 ppm, K=171 ppm, and pH=6.3
Fertilizer: 110-0-0 lb N-P-K fertilizer in fall
Elevation: 1427 ft Latitude: 44° 12'N

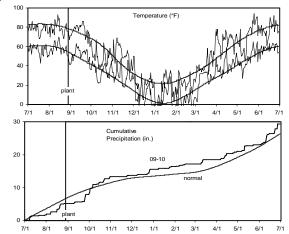


Table 33. Results for the 2010 National Winter Canola Variety Trial at Lamberton, MN

				Yield (% of				Plant		Test		
Name		Yield (Ik		test avg.)	Win	ter Surv	ival (%)		Moisture	Weight	Protein	Oil
	2010	2009	2-Yr.	2010	2010	2009	2-Yr.	(in.)	(%)	(lb/bu)	(%)	(%)
Alabama A&M	Univer	sity										
AAMU-18-07	1256			91							24.3	42.7
AAMU-33-07	1540			112							24.9	42.2
Croplan Genet	ics											
HyClass110W	899			65							27.7	40.
HyClass115W	1070			78							26.7	39.8
HyClass154W	915			66							26.5	37.0
DEKALB												
DKW41-10	1288			93							27.9	39.5
DKW46-15	1097			80							24.8	42.3
DKW47-15	1122			81							26.9	39.0
DL Seeds Inc.				<u> </u>							20.0	
Baldur	1439			104							24.3	43.7
Dimension	1157			84							23.0	45.1
Dynastie	1366			99							22.6	42.
Flash	1400			102							25.5	40.0
Safran	2223			161							24.9	42.8
Sitro	2198			160							23.5	42.9
Visby	1616											
				117							24.0	43.2
High Plains Cr		-		120							26.2	42.5
HPX-501	1650			120							26.3	
HPX-6271	1499			109							26.4	43.0
HPX-7019	1403			102							25.8	42.5
HPX-7127	1511			110							25.7	43.5
HPX-7228	1321			96							25.9	40.9
HPX-7341	1033			75							26.3	38.8
Kansas State l		sity										
Kiowa	1079			78							26.1	42.3
KS3132	1393			101							24.7	42.7
KS3254	1200			87							25.2	42.0
KS4426	1422			103							24.4	43.9
KS4475	1415			103							25.6	42.5
Riley	1087			79							24.7	43.3
Sumner	1221			89							25.7	43.3
Wichita	1457			106							25.9	42.8
MOMONT												
Chrome	1713			124							23.8	44.3
Hybristar	1410			102							25.5	42.3
Hybrisurf	1254			91							24.5	41.3
Kadore	1419			103							24.1	40.6
MH06E10	1415			103							24.7	40.3
MH06E11	1424			103							23.7	44.
MH06E4	1917			139							24.3	43.5
MH905492	1369			99							25.9	41.3
WII 1300432	1309			33							25.5	41.3

Table 33. Results for the 2010 National Winter Canola Variety Trial at Lamberton, MN

				Yield (% of				Plant		Test		
Name		Yield (lb	/a)	test avg.)	Win	ter Survi	ival (%)	Height	Moisture	Weight	Protein	Oil
	2010	2009	2-Yr.	2010	2010	2009	2-Yr.	(in.)	(%)	(lb/bu)	(%)	(%)
University of A	Arkansa	s										
ARC00005-2	1277			93							24.5	43.0
ARC00024-2	1548			112							25.4	42.5
ARC2189-2	1281			93							26.1	41.1
ARC99009-1	1705			124							26.4	41.9
Virginia State	Univers	ity										
Virginia	911			66							27.2	33.3
Mean	1381										25.3	41.8
CV	23										2.6	4.9
LSD (0.05)	508										1.3	4.2

St. Albans, Vermont

Heather Darby University of Vermont

Planted: 8/29/2009 at 6 lb/a in 6-in. rows

Harvested: 8/15/2010 Previous Crop: Wheat Soil Test: NA

Soil Type: Sandy loam

Elevation: 391 ft Latitude: 44° 48'N Comments: Bird damage was estimated at 35%.

Seeds were pressed with a Kern Kraft Oil Press model KK40 for oil analysis by the University of Vermont.

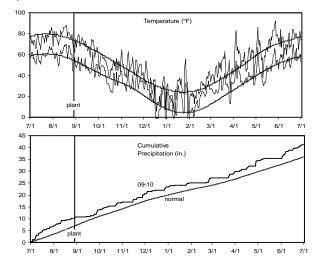


Table 34. Results for the 2010 National Winter Canola Variety Trial at St. Albans, VT

				Yield (% of				Plant		Test		
Name		Yield (Ik	o/a)	test avg.)	Win	ter Surv	ival (%)	Height	Moisture	Weight	Protein	Oil
	2010	2009	2-Yr.	2010	2010	2009	2-Yr.	(in.)	(%)	(lb/bu)	(%)	(%)
DL Seeds Inc.												
Baldur	3474			111					11.2			23.5
Kronos	2886			92					10.9			16.3
Sitro	3522			112					11.0			22.2
Visby	2775			88					12.8			26.1
Kansas State U	Jniversi	ity										
Kiowa	3057			97					10.5			24.5
KS3132	2717			87					9.8			27.8
KS3254	2658			85					9.8			26.1
KS4022	3108			99					9.8			25.4
KS4426	3388			108					10.4			24.2
KS4475	3014			96					10.7			27.3
Riley	4029			128					10.0			23.0
Sumner	2933			93					11.8			29.6
Wichita	3405			109					10.0			28.5
MOMONT												
Kadore	3070			98					9.0			27.8
Virginia State U	Jnivers	ity										
Virginia	3016			96					10.5			23.2
Mean	3137								10.6			25.0
LSD (0.10)	NS								NS			5.7

Torrington, Wyoming

Charlie Rife

High Plains Crop Development

Planted: 8/22/2009 at 5 lb/a

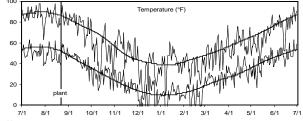
Harvested: 7/23/2010 Herbicides: 1.25 pt/a Treflan

Insecticides: None Irrigation: 12 in. Soil Test: NA

Fertilizer: 30-40-40-30 lb N-P-K-S fertilizer in fall

90-0-0 lb N-P-K fertilizer in spring

Soil Type: Dunday and Dwyer loamy fine sands Elevation: 4104 ft Latitude: 42° 06'N



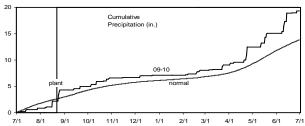
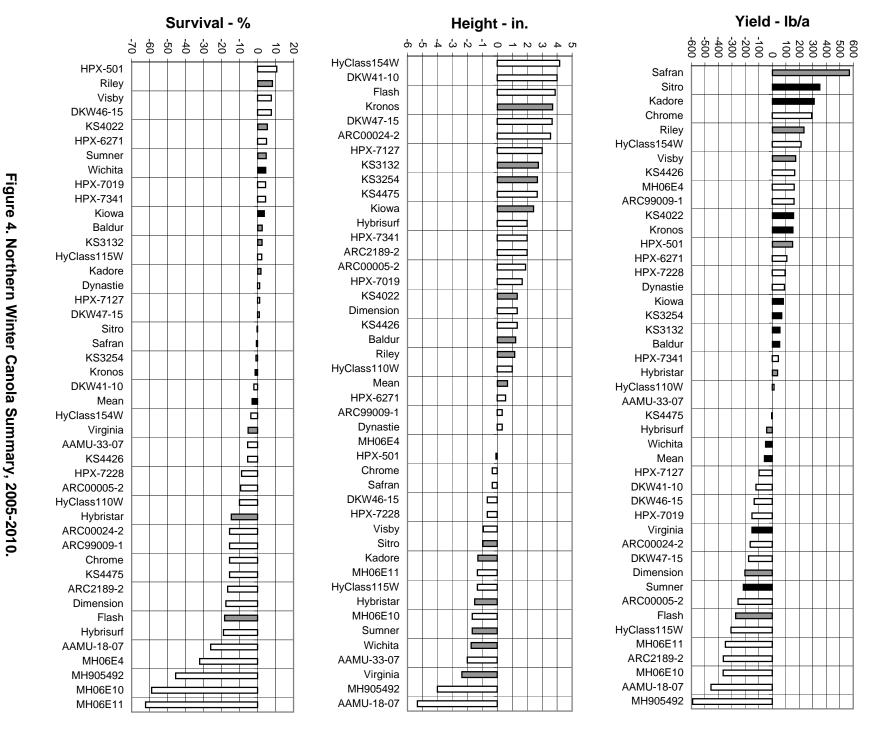


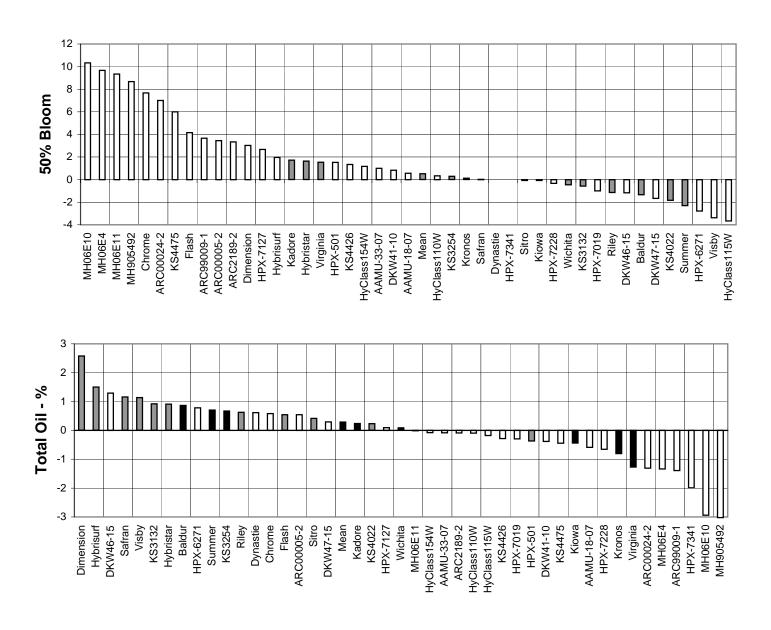
Table 35. Results for the 2010 National Winter Canola Variety Trial at Torrington, WY

-				Yield (% of				Plant		Test		
Name		Yield (lb	/a)	test avg.)	Win	ter Survi	val (%)	Height	Moisture	Weight	Protein	Oil
	2010	2009	2-Yr.	2010	2010	2009	2-Yr.	(in.)	(%)	(lb/bu)	(%)	(%)
Alabama A&M	Universit	у										
AAMU-18-07	1847	1225	1536	84	67	33	50	33	6.1		28.5	39.1
AAMU-33-07	2566	2384	2475	117	90	70	80	36	5.8		27.2	40.6
DL Seeds Inc.												
Baldur	2178	2625	2401	99	93	87	90	39	6.0		25.3	40.4
Dimension	2473	2343	2408	113	70	70	70	37	3.8		25.4	42.1
Dynastie	2502			114	97			37	6.1		23.5	42.6
Flash	1914	1976	1945	87	67	50	58	38	6.4		26.4	40.1
Kronos	2260	3086	2673	103	87	88	87	39	6.1		26.4	38.6
Safran	2750	3305	3028	125	97	80	88	36	6.1		25.7	40.9
Sitro	2587	2712	2650	118	87	65	76	38	6.1		25.9	41.0
Visby	2507	3227	2867	114	97	92	94	39	5.9		25.5	40.8
High Plains Cro	p Develo	pment										
HPX-501	2436	3131	2784	111	97	93	95	39	6.0		28.3	39.8
HPX-6271	2296	2941	2619	105	97	92	94	38	6.0		26.6	41.6
HPX-7019	1984			91	100			39	6.0		27.1	40.8
HPX-7127	1979			90	97			40	4.1		26.7	40.6
HPX-7228	2557			117	87			36	6.0		25.1	41.7
HPX-7341	2746			125	100			39	5.8		27.0	41.1
Kansas State U	Iniversity											
Kiowa	2341	2418	2380	107	90	77	84	37	4.0		27.1	40.0
KS3132	2211	3005	2608	101	97	90	93	38	6.4		26.3	40.5
KS4426	2646			121	90			38	6.0		26.4	42.2
KS4475	2515			115	80			40	3.8		28.1	40.0
Riley	2457	3061	2759	112	100			41	5.9		25.5	41.3
Sumner	2571	2616	2593	117	97	90	93	36	6.1		27.3	41.5
Wichita	2201	3174	2688	100	97	90	93	36	6.1		27.9	40.0
MOMONT												
Chrome	2558			117	80			37	5.9		26.2	40.8
Hybristar	1924	2413	2169	88	73	57	65	33	6.3		27.6	38.6
Hybrisurf	1519	2247	1883	69	73	40	57	36	6.3		26.0	39.9
Kadore	1837	3833	2835	84	67	85	76	37	6.0		25.6	41.3
MH06E10	1544			70	37			35	6.0		27.0	37.7
MH06E11	1568			72	33			36	6.4		26.5	39.4
MH06E4	2096			96	63			37	6.0		27.5	37.7
MH905492	1138			52	50			33	6.3		29.8	36.6
University of A	rkansas				_							
ARC00005-2	2010	2571	2290	92	73	73	73	37	6.1		26.4	40.2
ARC00024-2	1696	2050	1873	77	70	58	64	39	5.9		27.6	38.5
ARC2189-2	2025	2228	2127	92	77	48	62	39	5.8		26.7	40.9
ARC99009-1	2305			105	80			37	6.0		28.0	39.2

Table 35. Results for the 2010 National Winter Canola Variety Trial at Torrington, WY

				Yield (% of				Plant		Test		
Name		Yield (lb	/a)	test avg.)	Win	iter Survi	val (%)	Height	Moisture	Weight	Protein	Oil
	2010	2009	2-Yr.	2010	2010	2009	2-Yr.	(in.)	(%)	(lb/bu)	(%)	(%)
Virginia State	University	,										
Virginia	2498	1949	2224	114	83	53	68	34	6.0		25.6	41.5
Mean	2192	2693			82	77		37	5.8		26.7	40.3
CV	14	14			10	13		4	19.8		3.4	2.5
LSD (0.05)	515	621			13	16		3	NS		1.8	2.0





Note: Values are 6-year moving averages of the differences between each cultivar and the mean of Baldur, Sumner, and Wichita for yield (lb/a), winter survival (%), plant height (in.), 50% bloom date (days), and total oil content (%). The number of observations for each trait is represented by the different colored bars (shown at right).

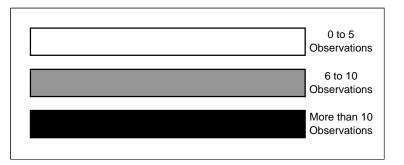


Figure 4. Northern Winter Canola Summary, 2005-2010 (continued).

Table 36. Field Ratings for Resistance to Phoma Blackleg¹ National Winter Canola Variety Trial — Plains, GA

Disease Severity Rating²

		Disease Seve	rity Kating	
Name	3/7/2010	5/6/2010	2009	2008
		·%		
ARC2189-2	0	0	7	
ARC00005-2	0	0	0	
ARC00024-2	0	0	7	
ARC99009-1	0	0		
Baldur	0	3	3	40
Dimension	0	0	3	30
Dynastie	0	0		
Flash	0	0	3	30
Safran	0	0	3	20
Sitro	0	3	0	23
Visby	0	0	0	53
Kiowa	0	0	7	23
KS4022	0	0	0	33
KS4426	0	3		
KS4475	0	0		
Riley	0	0	7	20
Sumner	0	3	10	23
Wichita	0	7	7	30
Chrome	0	0		
Hybristar	0	0	3	27
Hybrisurf	0	0	0	47
Kadore	0	0	0	20
MH06E10	0	0		
MH06E11	0	0		
MH06E4	0	0		
MH905492	0	3		
AAMU-18-07	0	10	33	
AAMU-33-07	0	0	3	
Virginia	0	0	7	47
DKW41-10	0	0	0	27
DKW46-15	0	3	3	53
DKW47-15	0	0	0	40
HyClass110W	0	0	3	27
HyClass115W	0	0	0	20
HyClass154W	0	0	0	13

	Disease	e Severity Rat	ing ⁻	
Name	3/7/2010	5/6/2010	2009	2008
		·%·		
HPX-501	0	0	0	43
HPX-6271	0	7	3	
HPX-7019	0	0		
HPX-7127	0	3		
HPX-7228	0	0		
HPX-7341	0	0		
KSIU331	3	0		
Cyclone ³	43	70	80	90
Falcon ³	0	10	10	33
Flint ³	3	3	20	47
Oscar ³	3	3	53	83
Westar ³	57	60	73	90
	_	_		
Mean	2	4	7	36
LSD (0.05)	6	5	12	19

¹ Data collected by David Spradlin and James Buck, The University of Georgia, College of Agricultural and Environmental Sciences, The Georgia Agricultural Experiment Stations. Used with permission.

² This nursery was located in the proximity of fields infected with Phoma blackleg the previous season. Disease severity was further increased by spreading infected stubble over the nursery shortly after planting.

³ Included in test as a blackleg standard.

Table 37. Seed sources for entries in the 2009-2010 National Winter Canola Variety Trial

Brand/Name			Release					Release	
	Type ¹	Trait ²	Date	Sd Trt ³	Brand/Name	Type ¹	Trait ²	Date	Sd Tr
Kansas State U	niversity Ca	anola Breed	ing Progran	n	University of Arka	ansas			
Michael J. Stam					Dr. Robert Bacor		②uark.edu)		
KS3132	ÒР		, 	Н	ARC2189-2	OP	′		Н
KS3254	OP			Н	ARC00005-2	OP			Н
KS4022	OP			Н	ARC00024-2	OP			Н
KS4426	OP			Н	ARC99009-1	OP			Н
KS4475	OP			Н					
Kiowa	OP		2008	H					
Sumner	OP	SU	2003	H	Croplan Genetics				
Riley	OP		2010	H	Jay Bjerke (jmbe		olakes com)		
Wichita	OP		1999	 Н	HyClass 110W	OP	RR	2008	Р
vvioriita	O1		1000		HyClass 115W	OP	RR/SURT	2008	Р
					HyClass 154W	Hyb	RR	2008	Н
DL Seeds Inc.					TIYOIASS 154VV	Пуб	IXIX	2000	
DL Seeds inc. Kevin McCallum	n (kevin mo	callum@dlsc	eeds.ca)						
Reviir Medallall Baldur	Hyb		2004	Н	DEKALB				
Dimension	Hyb		2004	H	Robert Ihrig (robe	art a jhride	monsanto co	ım)	
Dynastie	Hyb		2007	H	DKW41-10	OP	RR	2008	Р
Flash	•			H	DKW46-15	OP OP	RR/SURT	2008	P
Safran	Hyb Hyb		2007	H	DKW46-15 DKW47-15	OP OP	RR/SURT	2008	P
Saliali	Hyb		2008		DKW47-13	UF	KK/SUK I	2006	Г
0'1			2007	Н					
	Hyb			LI					
	Hyb		2008	Н	Virginia State Un				ition
Sitro Visby High Plains Cro	Hyb p Developm	nent		Н	Virginia State Un Dr. Harbans Bha Virginia				ition H
Visby	Hyb p Developm	nent		<u>н</u> н	Dr. Harbans Bha	rdwaj (hbł		du)	
Visby High Plains Cro Dr. Charlie Rife HPX-501	Hyb p Developm (rifewy@gr	nent mail.com)	2008		Dr. Harbans Bha Virginia	rdwaj (hbł OP	nardwj@vsu.e	du)	
Visby High Plains Cro Dr. Charlie Rife HPX-501 HPX-6271	Hyb p Developm (rifewy@gr OP OP	nent mail.com) IMI	2008	H H	Dr. Harbans Bha	rdwaj (hbł OP	nardwj@vsu.e	du)	
Visby High Plains Cro Dr. Charlie Rife HPX-501 HPX-6271 HPX-7019	Hyb p Developm (rifewy@gr OP OP OP	nent nail.com) IMI 	2008	н н н	Dr. Harbans Bha Virginia 1 OP = open pollir	rdwaj (hbł OP nated, Hyb	nardwj@vsu.ee o = hybrid	du) 2003	Н
Visby High Plains Crop Dr. Charlie Rife HPX-501 HPX-6271 HPX-7019 HPX-7127	Hyb p Developm (rifewy@gr OP OP OP OP	nent mail.com) IMI 	2008 	Н Н Н	Dr. Harbans Bha Virginia ¹ OP = open pollir ² RR = Roundup F	rdwaj (hbh OP nated, Hyb Ready, IM	nardwj@vsu.ee o = hybrid I = imidazolino	du) 2003 one resistar	H nt, SU =
Visby High Plains Crop Dr. Charlie Rife HPX-501 HPX-6271 HPX-7019 HPX-7127 HPX-7228	Hyb p Developm (rifewy@gr OP OP OP	nent nail.com) IMI 	2008 	н н н	Dr. Harbans Bha Virginia 1 OP = open pollir	rdwaj (hbh OP nated, Hyb Ready, IM	nardwj@vsu.ee o = hybrid I = imidazolino	du) 2003 one resistar	H nt, SU =
Visby High Plains Cro Dr. Charlie Rife HPX-501 HPX-6271 HPX-7019	Hyb p Developm (rifewy@gr OP OP OP OP OP	nent nail.com) IMI 	2008 	H H H H	Dr. Harbans Bha Virginia 1 OP = open pollir 2 RR = Roundup R sulfonylurea carn tolerant	rdwaj (hbł OP nated, Hyb Ready, IM yover tolei	nardwj@vsu.ee o = hybrid I = imidazolino rant, SURT = s	du) 2003 2003 one resistar sulfonylure	H nt, SU = a carryo
Visby High Plains Cro Dr. Charlie Rife HPX-501 HPX-6271 HPX-7019 HPX-7127 HPX-7228 HPX-7341 MOMONT, Fran	Hyb p Developm (rifewy@gr OP OP OP OP OP OP OP	nent nail.com) IMI 	2008 	H H H H	Dr. Harbans Bha Virginia 1 OP = open pollir 2 RR = Roundup F sulfonylurea carn	rdwaj (hbł OP nated, Hyb Ready, IM yover tolei	nardwj@vsu.ee o = hybrid I = imidazolino rant, SURT = s	du) 2003 2003 one resistar sulfonylure	H nt, SU = a carryo
Visby High Plains Cro Dr. Charlie Rife HPX-501 HPX-6271 HPX-7019 HPX-7127 HPX-7228 HPX-7341 MOMONT, Fran Dr. Thierry Mom	Hyb p Developm (rifewy@gr OP OP OP OP OP OP OP	nent nail.com) IMI 	2008 	н н н н	Dr. Harbans Bha Virginia 1 OP = open pollir 2 RR = Roundup R sulfonylurea carn tolerant	rdwaj (hbł OP nated, Hyb Ready, IM yover tolei	nardwj@vsu.ee o = hybrid I = imidazolino rant, SURT = s	du) 2003 2003 one resistar sulfonylure	H nt, SU = a carryo
Visby High Plains Cro Dr. Charlie Rife HPX-501 HPX-6271 HPX-7019 HPX-7127 HPX-7228 HPX-7341 MOMONT, Fran Dr. Thierry Mom	Hyb p Developm (rifewy@gr OP OP OP OP OP OP OP	nent nail.com) IMI 	2008 	H H H H	Dr. Harbans Bha Virginia 1 OP = open pollir 2 RR = Roundup R sulfonylurea carn tolerant	rdwaj (hbł OP nated, Hyb Ready, IM yover tolei	nardwj@vsu.ee o = hybrid I = imidazolino rant, SURT = s	du) 2003 2003 one resistar sulfonylure	H nt, SU = a carryo
Visby High Plains Cro Dr. Charlie Rife HPX-501 HPX-6271 HPX-7019 HPX-7127 HPX-7228 HPX-7341 MOMONT, Fran Dr. Thierry Mom Chrome	Hyb p Developm (rifewy@gr OP	nent nail.com) IMI 	2008 	н н н н	Dr. Harbans Bha Virginia 1 OP = open pollir 2 RR = Roundup R sulfonylurea carn tolerant	rdwaj (hbł OP nated, Hyb Ready, IM yover tolei	nardwj@vsu.ee o = hybrid I = imidazolino rant, SURT = s	du) 2003 2003 one resistar sulfonylure	H nt, SU = a carryo
Visby High Plains Cro Dr. Charlie Rife HPX-501 HPX-6271 HPX-7019 HPX-7127 HPX-7228 HPX-7341 MOMONT, Fran Dr. Thierry Mom Chrome Hybristar	Hyb p Developm (rifewy@gr OP OP OP OP OP OP Hoce Hyb	nent mail.com) IMI 	2008	н н н н	Dr. Harbans Bha Virginia 1 OP = open pollir 2 RR = Roundup R sulfonylurea carn tolerant	rdwaj (hbł OP nated, Hyb Ready, IM yover tolei	nardwj@vsu.ee o = hybrid I = imidazolino rant, SURT = s	du) 2003 2003 one resistar sulfonylure	H nt, SU = a carryo
Visby High Plains Cro Dr. Charlie Rife HPX-501 HPX-6271 HPX-7019 HPX-7127 HPX-7228 HPX-7341 MOMONT, Fran Dr. Thierry Mom Chrome Hybristar Hybrisurf	Hyb p Developm (rifewy@gr OP OP OP OP OP OP Hoce Hyb Hyb	nent mail.com) IMI 	2008 2006	н н н н н	Dr. Harbans Bha Virginia 1 OP = open pollir 2 RR = Roundup R sulfonylurea carn tolerant	rdwaj (hbł OP nated, Hyb Ready, IM yover tolei	nardwj@vsu.ee o = hybrid I = imidazolino rant, SURT = s	du) 2003 2003 one resistar sulfonylure	H nt, SU = a carryo
Visby High Plains Cro Dr. Charlie Rife HPX-501 HPX-6271 HPX-7019 HPX-7127 HPX-7228 HPX-7341 MOMONT, Fran Dr. Thierry Mom Chrome Hybristar Hybrisurf Kadore	Hyb p Developm (rifewy@gr OP OP OP OP OP Hobbins Hyb Hyb Hyb	nent mail.com) IMI ont@momor	2008 2006 2008	н н н н н	Dr. Harbans Bha Virginia 1 OP = open pollir 2 RR = Roundup R sulfonylurea carn tolerant	rdwaj (hbł OP nated, Hyb Ready, IM yover tolei	nardwj@vsu.ee o = hybrid I = imidazolino rant, SURT = s	du) 2003 2003 one resistar sulfonylure	H nt, SU = a carryo
Visby High Plains Cro Dr. Charlie Rife HPX-501 HPX-6271 HPX-7019 HPX-7127 HPX-7228 HPX-7341 MOMONT, Fran Dr. Thierry Mom Chrome Hybristar Hybrisurf Kadore MH06E4	Hyb p Developm (rifewy@gr OP OP OP OP OP Hyb Hyb Hyb OP	nent mail.com) IMI ont@momor	2008 2006 2008 2007	H H H H H H H	Dr. Harbans Bha Virginia 1 OP = open pollir 2 RR = Roundup R sulfonylurea carn tolerant	rdwaj (hbł OP nated, Hyb Ready, IM yover tolei	nardwj@vsu.ee o = hybrid I = imidazolino rant, SURT = s	du) 2003 2003 one resistar sulfonylure	H nt, SU = a carryo
High Plains Cro Dr. Charlie Rife HPX-501 HPX-6271 HPX-7019 HPX-7127 HPX-7228	Hyb p Developm (rifewy@gr OP OP OP OP OP Hyb Hyb Hyb Hyb Hyb	nent mail.com) IMI ont@momor	2008 2006 2008 2007	H H H H H H H H H H	Dr. Harbans Bha Virginia 1 OP = open pollir 2 RR = Roundup R sulfonylurea carn tolerant	rdwaj (hbł OP nated, Hyb Ready, IM yover tolei	nardwj@vsu.ee o = hybrid I = imidazolino rant, SURT = s	du) 2003 2003 one resistar sulfonylure	H nt, SU = a carryo

Senior Authors

Michael Stamm, Dept. of Agronomy, Kansas State University, Manhattan Scott Dooley, Dept. of Agronomy, Kansas State University, Manhattan

Other Contributors

Sangu Angadi, New Mexico State University, Clovis Dick Auld, Texas Tech University, Lubbock Robert Bacon, University of Arkansas, Fayetteville Abdel Berrada, Colorado State University, Yellow Jacket Harbans Bhardwaj, Virginia State University, Petersburg James Buck and David Spradlin, University of Georgia, Griffin

Perry Cabot and James Valliant, Colorado State University, Rocky Ford

Shaun Casteel, Purdue University, Columbia City
Ernst Cebert, Alabama A&M University, Normal
Gary Cramer, Kansas State University, Wichita
Heather Darby, University of Vermont, St. Albans
Vince Davis, University of Illinois at Urbana-Champaign
Don Day, John Gassett, Mitch Gilmer, and Gary Ware,
University of Georgia, Griffin

Dennis Delaney, Auburn University, Auburn, AL
Nurhan Dunford, Oklahoma State University, Stillwater
Russell Freed, Michigan State University, East Lansing
Chad Godsey, Oklahoma State University, Stillwater
Kathleen Grady, South Dakota State University, Brookings
John Hagan, Miles Enterprises, Russellville, KY
William Heer, Kansas State University, Hutchinson
Jonathon Holman, Kansas State University, Garden City
Scot Hulbert, Washington State University, Pullman
Burton Johnson, North Dakota State University, Fargo
Jerry Johnson, Jean-Nicolas Enjalbert, and Jim Hain,
Colorado State University, Ft. Collins

Bruce Kirksey, Agricenter International, Memphis, TN Rick Kochenower, Oklahoma State University, Goodwell James Krall and Jerry Nachtman, University of Wyoming, Lingle

Dale Ladd, Kansas State University, McPherson
John Lamle, Johnston Seed Company, Enid, OK
Kevin Larson, Colorado State University, Walsh
Edwin Lentz, The Ohio State University, Tiffin
Chuck Mansfield, Vincennes University, Vincennes
Heather Mason, Montana State University, Kalispell
Howard Mason, University of Missouri, Columbia
Peter Nelson, BioDimensions, Memphis, TN
Mick O'Neill and Curtis Owen, New Mexico State
University, Farmington

Calvin Pearson, Colorado State University, Fruita Steve Quiring, University of Minnesota, Lamberton John Rickertsen, South Dakota State University, Rapid City Charlie Rife, High Plains Crop Development, Torrington, Wyoming

Angela Sebilius, North Dakota State University, Minot Michael Schmidt and Cathy Schmidt, Southern Illinois University, Carbondale

Robert Schrock, Kiowa, KS

John Sij, Texas AgriLife Research, Vernon David Starner, Virginia Tech University, Orange Calvin Trostle, Texas AgriLife Extension Service, Lubbock Kim Tungate, North Carolina State University, Raleigh

Copyright 2011 Kansas State University Agricultural Experiment Station and Cooperative Extension Service. These materials may be freely reproduced for educational purposes. All other rights reserved. In each case, give credit to the author(s), 2010 National Winter Canola Variety Trial, Kansas State University, January 2011. Contribution no. 10-165-T from the Kansas Agricultural Experiment Station.

Brand names appearing in this publication are for product identification purposes only. No endorsement is intended, nor is criticism implied of similar products not mentioned.

Cover photo by Mark Boyles, Oklahoma State University.

Publications from Kansas State University are available on the World Wide Web at:

www.ksre.ksu.edu

Kansas State University Agricultural Experiment Station and Cooperative Extension Service